



OPEN

Mapping local patterns of childhood overweight and wasting in low- and middle-income countries between 2000 and 2017

LBD Double Burden of Malnutrition Collaborators*

A double burden of malnutrition occurs when individuals, household members or communities experience both undernutrition and overweight. Here, we show geospatial estimates of overweight and wasting prevalence among children under 5 years of age in 105 low- and middle-income countries (LMICs) from 2000 to 2017 and aggregate these to policy-relevant administrative units. Wasting decreased overall across LMICs between 2000 and 2017, from 8.4% (62.3 (55.1-70.8) million) to 6.4% (58.3 (47.6-70.7) million), but is predicted to remain above the World Health Organization's Global Nutrition Target of <5% in over half of LMICs by 2025. Prevalence of overweight increased from 5.2% (30 (22.8-38.5) million) in 2000 to 6.0% (55.5 (44.8-67.9) million) children aged under 5 years in 2017. Areas most affected by double burden of malnutrition were located in Indonesia, Thailand, southeastern China, Botswana, Cameroon and central Nigeria. Our estimates provide a new perspective to researchers, policy makers and public health agencies in their efforts to address this global childhood syndemic.

he profound impacts of childhood malnutrition, including both undernutrition and overweight, affect the economic, social and medical well-being of individuals, families, communities and nations^{1,2}. Undernutrition has been the most common form of malnutrition in LMICs3, but as populations experience economic growth, urbanization and demographic change, overweight is an emerging problem, leading to a double burden of malnutrition (DBM). DBM may be manifested at the individual level as stunting in childhood followed by overweight in adulthood4. At the household level, research has focused on maternal and child indicators of malnutrition, whereas at the population level, prevalence of both undernutrition with overweight has been reported⁵. In children, DBM can be defined using different combinations of the various indicators of undernutrition (wasting and/or stunting) and overweight, obesity and diet-related noncommunicable diseases (NCDs)6. While the most studied type of double burden is that of stunting and obesity, it is mostly applicable at the individual level among overweight adults who were previously stunted from chronic undernutrition during childhood. Wasting is associated with high rate of child mortality, whereas stunting has significant negative impact across the life course and is highly predictive of economic outcomes⁷. Public health nutrition programs designed to address undernutrition may exacerbate overweight8, thus a comprehensive understanding of DBM at the population level is crucial for the design of effective interventions.

Our aim was to determine the prevalence of overweight among children under 5 years old in LMICs (N=105) for policy-relevant administrative units (district, state, and national level) and determine DBM by combining these estimates with those of wasting prevalence. As there is no broad consensus on the preferred international child growth standards for assessing overweight and obesity among children under 5 (refs. 9,10), we used weight-for-height above established cutoff points defined by the World Health Organization (WHO). This was to analyze overweight estimates in relation to the Global Nutrition Targets (GNTs), which were developed based on WHO standards. Prevalence of early childhood overweight

(including obesity) is defined as the proportion of children under 5 with a weight-for-height z score (WHZ) more than two standard deviations (s.d.) above the WHO sex- and age-specific median growth reference standards¹⁰. This is different from the definition for children between the ages of 5-18 years, which is above one s.d. for overweight and above two s.d. for obese. We selected wasting as the comparative indicator against overweight, as both share recommended population prevalence ranges, which can be used to create bivariate categories for DBM. Child wasting prevalence is defined as the proportion of children under 5 with a WHZ more than two s.d. below the median WHO growth standards¹⁰. Using WHZs allowed modeling of the three categories in the same distribution and thus enabled us to reliably determine the relative proportions for each category using an ordinal approach. Based on WHO and United Nations Children's Fund (UNICEF)-defined thresholds, a moderate level of separate or dual conditions is defined as >5-10%, a high level as >10-15% and a very high level as >15% estimated prevalence11. Finally, we have defined DBM in this study as the simultaneous occurrence of >5% estimated prevalence for both wasting and overweight within the same locations in the same year.

Reversing the rise in childhood overweight is indicated in the United Nations (UN) Sustainable Development Goal 2.2 (ref. ¹²) and WHO's GNTs to improve maternal, infant and young child nutrition¹³. WHO has also set an international target to reduce wasting to <5% by 2025 (ref. ¹⁴). Quantifying changes in childhood overweight and wasting prevalence can be used to measure progress toward these targets, while identifying locales with simultaneous overweight and wasting will better inform intervention planning. In addition, mapping changes in DBM prevalence will provide a deeper understanding of the impact of past intervention strategies, including insight into overweight in children under 5.

Global and local variation in malnutrition trends

Globally in 2017, an estimated 38.3 million (5.6%) children under 5 were overweight and 50.5 million (7.5%) were wasted¹⁵. The majority (91%) of children under 5 affected by wasting and nearly half

(48%) of overweight children lived in LMICs, with Africa and Asia accounting for the largest shares of the global burden (25% and 46% of overweight and 27% and 69% of wasted children, respectively)16. Direct comparisons of population-level trends of childhood overweight and wasting generally provide regional- or country-level estimates^{5,16-20}, potentially masking important subnational differences. Previously, we mapped 2000-2017 prevalence and trends in wasting, stunting and underweight among children under 5 across LMICs²¹ using Bayesian model-based geostatistical techniques²². Building from this approach and using data from 420 household surveys representing more than 3 million children, we mapped the relative burdens of overweight and wasting among children under 5 in 105 LMICs from 2000 to 2017. Mapping with a continuous model allows us to incorporate geolocated data and covariates and produce gridded cell-level estimates that can be aggregated to interventionor policy-relevant geographical areas as boundaries change over time. We present estimates at this local grid cell-level and aggregate to first administrative (such as states and provinces), second administrative (such as districts and departments) and national levels. On the basis of 2000 to 2017 weighted annualized rates of change (AROC), which apply more weight to recent data, we predict prevalence of overweight and wasting and estimate their double burden in 2025. The full array of outputs are available at the Global Health Data Exchange (http://ghdx.healthdata.org/record/ihme-data/lmicdouble-burden-of-malnutrition-geospatial-estimates-2000-2017) and can be further explored with our customized visualization tools (https://vizhub.healthdata.org/lbd/dbm).

Prevalence and trends in early childhood overweight

Across LMICs, the prevalence of early childhood overweight increased from 5.2% (95% uncertainty interval, 4.5-5.4%) to 6.0% (4.8-6.1%) in the modeled study period. Between 2000 and 2017, there were noticeable differences in estimated levels by area (Fig. 1a,b). Although levels varied broadly across LMICs, every modeling region had areas with high estimated prevalence in 2017 (Fig. 1b and Extended Data Fig. 1). These included large contiguous areas across most Central American, Caribbean and South American countries and areas with ≥15% estimated prevalence in central Cuba, southern Panama, western Paraguay, scattered throughout several eastern Brazilian states (for example, in Rio Grande do Sul, Minas Gerais, Santa Catarina, Paraná and São Paulo) and Peru's coastal cities of Tacna, Ilo, Islay, Callao, Trujillo and Lima. In Africa, most countries bordering the Sahel had low overweight prevalence (0-5%); areas with >15% estimated prevalence were concentrated in North Africa throughout Morocco, Algeria, Tunisia, Egypt and select areas of Libya, as well as along South Africa's southern coast and in pockets in Botswana and Zambia. Large areas in eastern and northern China and throughout Mongolia had an estimated overweight prevalence >15%. Countries in the Oceania region had moderate to high levels, with estimates over 15%, such as in Indonesia's Jakarta Pusat and Jakarta Barat regencies (in Jakarta Raya; 17.7% (15.3-18.4%)). The North Africa, Central Asia and Southeast Asia regions showed vast differences across nations; for example, Afghanistan, Sudan and Laos had <5% estimated national prevalence, whereas Egypt, Uzbekistan, Morocco, Kyrgyzstan and Thailand had ≥15%. South Asia's estimated levels ranged from <5% in Bangladesh to ≥10% Bhutan. Estimated prevalence in Karbala city in Karbala, Iraq, increased from 13.6% (12.4-14.1%) in 2000 to 29.3% (22.9-29.1%) in 2017. Thailand's southern areas experienced large increases in estimated prevalence levels; Sathorn district, Bangkok Metropolis, had 24.1% (20.1-24.8%) overweight in 2000 and 33.9% (27.5-35.5%) in 2017. Areas with the greatest decrease included Churcampa district, Huancavelica, Peru, decreasing from 17.5% (17.4-17.6%) in 2000 to 10.3% (10.2-10.4%) in 2017. Similarly, overweight in Al Gash district, Kassala, Sudan, declined from 14.1% (13.6-14.5%) to 6.1% (5.2-6.2%).

Within-country differences in estimated overweight levels were found in 37 (35.2%) LMICs, including South Africa, Peru and Indonesia, which had twofold differences in estimated prevalence across second administrative units in 2017. South Africa had high estimated national levels (24.9% (23.9–25.2%)); however, the province of Northern Cape had moderate levels (14.6% (13.6–14.9%)), whereas the southeastern province of Eastern Cape had very high levels (32.7% (30.8–33.9%)). Disparities were further pronounced at the district level. Siyanda (Northern Cape) had 12.5% (11.6–12.9%) prevalence, whereas Ugu (KwaZulu-Natal) had 36.7% (34.0–38.2%). Nearly every modeling region had areas with overweight prevalence that ranked among the highest decile in 2000, 2017 or both years (Fig. 1c).

Overall, the number of overweight children under 5 in LMICs also showed a significant increase from 30.0 million (22.8-38.5) to 55.5 million (44.8-67.9) in the study period (Fig. 2a,b). By 2017, 26.2 million (24.1-27.2 million; 36.0%) of those affected lived in eastern Asia, northern Africa or South America. An estimated 8.6% (8.5-9.9%) of first administrative units had fewer than 1,000 overweight children under 5, 47.5% (47.2-49.5%) had 1,000 to <10,000, 43.8% (40.6-44.3%) had 10,000 to <100,000 and just 3.8% (3.7-3.9%) had 100,000 or more. Some areas, such as northern and central parts of Bolivia, experienced large annualized declines such that their ranking among the highest estimated prevalence decile in 2000 no longer applied in 2017. In contrast, a large area in India, south of the Tropic of Cancer, experienced large annualized increases in overweight; its ranking among the lowest prevalence decile in 2000 was not maintained in 2017. All modeled regions had areas that experienced average annualized increases of $\geq 1\%$ in overweight prevalence (Fig. 2c). Unless current trajectories change, prevalence of overweight will continue to increase to 2025 (Fig. 2d).

Prevalence and trends in child wasting

The estimated prevalence of early childhood wasting decreased overall across LMICs between 2000–2017, from 8.4% (7.9–9.9%) to 6.4% (4.9–7.9%). The most notable relative reductions were seen across North Africa and in select countries in sub-Saharan African (SSA) regions, Central and Andean America and Southeast Asia regions. In Burkina Faso's Ganzourgou district, estimated levels declined from 20.2% (19.1–21.3%) in 2000 to 11.6% (10.9–12.1%) in 2017, in Yemen's Ash Shaikh Outhman district from 25.1% (22.2–26.3%) to 21.3% (18.9–22.2%) and in Sudan's Al Mahagil district from 31.9% (31.4–32.6%) to 12.2% (10.5–12.9%). Increases in estimated prevalence also occurred, such as in Pakistan's Makran district (Baluchistan), from 7.4% (6.7–7.6%) to 11.4% (10.4–11.8%).

In 2017, there were several instances of contrasting geographic patterns of child wasting compared to those of overweight. Many Central American, Caribbean and South American countries (46%; 11 of 24) affected by overweight (>15% prevalence) met the WHO GNTs for <5% prevalence of wasting across all districts based on estimated prevalence (Fig. 3a,b and Extended Data Fig. 2). Estimated wasting prevalence was \geq 15% in 31.9% (850 of 2,661) and \geq 20% in 12.9% (342) of second administrative units across Central and South Asian countries, contributing to high prevalence at the national level in India (15.7% (15.4-15.9%)), Pakistan (12.2% (11.8-12.4%)) and Sri Lanka (11.2% (10.5-11.5%)); Afghanistan and Bangladesh maintained high levels (estimated prevalence ≥10%) across many areas. Local-level estimates delineate very high wasting prevalence (≥15%) along the African Sahel from Mauritania to Sudan, in the northeastern Horn of Africa and neighboring countries of Eritrea, Ethiopia, Somalia, Kenya, South Sudan and Yemen, in select areas in Algeria and Egypt, and across Madagascar. In the Middle East, Syria exceeded 15% estimated prevalence throughout most areas and Iraq's southeastern districts exceeded 10%. Estimated levels of wasting were relatively uniform and low across East Asia, with the exception of a few focal areas exceeding 10% or 20% in central

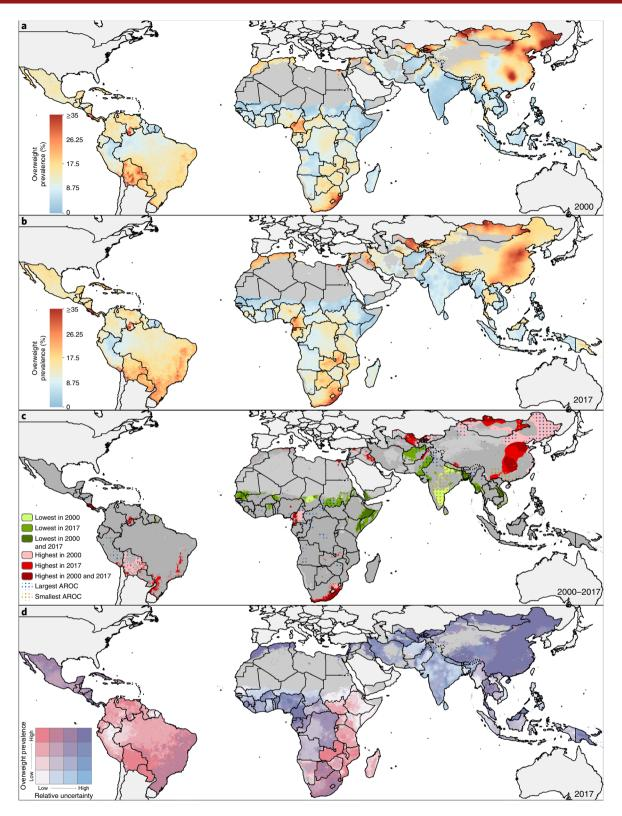


Fig. 1 | Prevalence of overweight children under 5 in LMICs (2000–2017). a,b, Prevalence of overweight among children under 5 at 5×5-km resolution in 2000 (a) and 2017 (b). c, Overlapping population-weighted lowest and highest 10% of grid cells and AROC in overweight from 2000 to 2017. d, Overlapping population-weighted quartiles of overweight and relative 95% uncertainty in 2017. Maps reflect administrative boundaries, land cover, lakes and population; gray colored areas have grid cells classified as 'barren or sparsely vegetated' and had fewer than ten people per 1×1-km grid cell in 2017 or were not included in this analysis^{39–45}. Maps were generated using ArcGIS Desktop 10.6.

pockets of east China. Most areas in Southeast Asia and Oceania experienced moderate-to-high estimated wasting levels (~10%), whereas some areas in Indonesia's southern-most islands in Nusa

Tenggara (Timur state) exceeded 15% prevalence. Meanwhile, some areas in Myanmar, Thailand, northern Laos and Vietnam had very low levels, approaching the WHO GNTs.

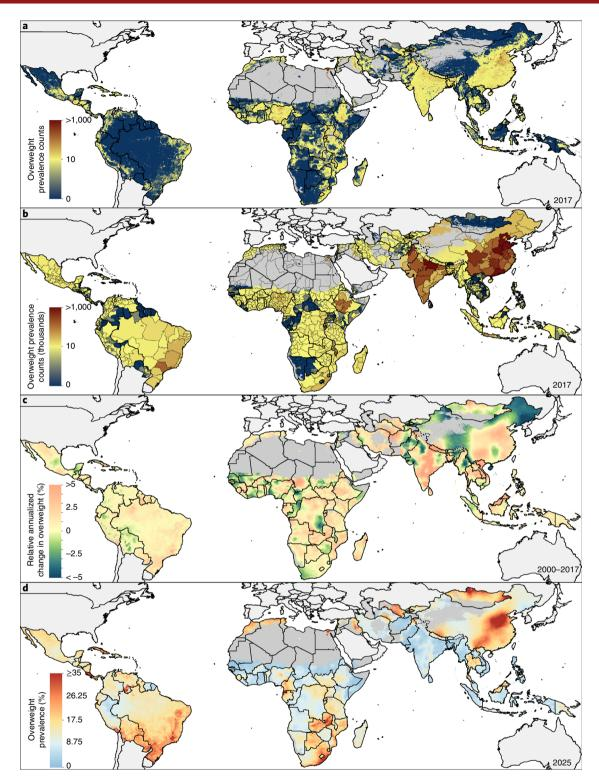


Fig. 2 | Number of overweight children under 5 in LMICs (2000–2017) and progress toward 2025. a,b, Number of children under 5 affected by overweight at a 5×5-km resolution (**a**) and by first administrative units (**b**). **c**, Annualized decrease (AD) in overweight prevalence from 2000 to 2017. **d**, Grid cell-level predicted overweight prevalence in 2025 based on AD achieved from 2000 to 2017 and projected from 2017. Maps reflect administrative boundaries, land cover, lakes and population; gray colored areas have grid cells classified as 'barren or sparsely vegetated' and had fewer than ten people per 1×1-km grid cell in 2017 or were not included in this analysis³⁹⁻⁴⁵. Maps were generated using ArcGIS Desktop 10.6.

Between 2000 and 2017, the number of children under 5 affected by wasting decreased from 62.3 (55.1–70.8) million to 58.3 (47.6–70.7) million, 28.4% (28.2–28.5) of whom were in Africa and 65.4% (63.6–67.3) in South Asia in 2017 (Fig. 3c,d). Despite maintaining high estimated prevalence in many areas, all regions

in Africa had areas that experienced among the highest rates of annualized declines in 2000–2017; only a few areas in Chad, Sudan, South Sudan, Ethiopia and Kenya were among the highest decile of estimated prevalence levels in both 2000 and 2017 (Fig. 4a,b). Progress differed across and within African countries, with some

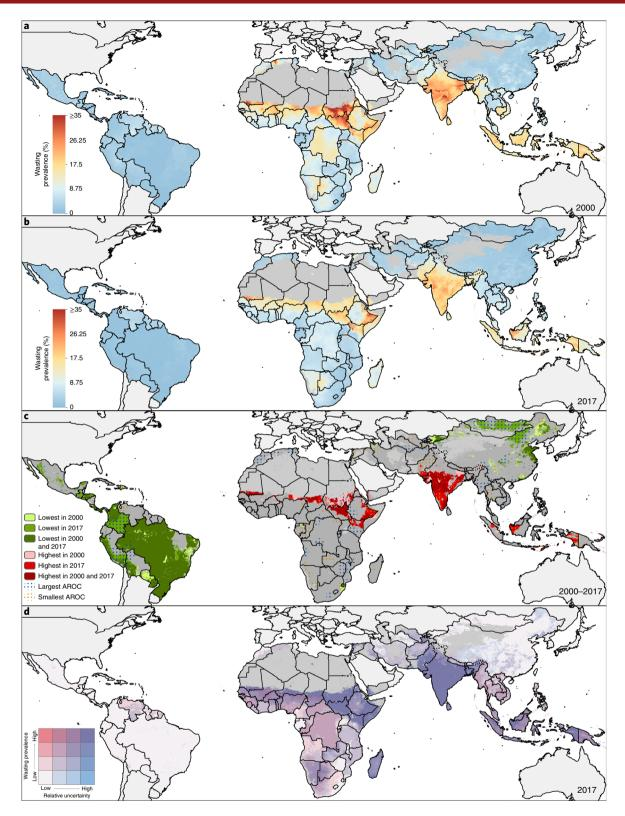


Fig. 3 | Prevalence of wasted children under 5 in LMICs (2000–2017). a-c, Prevalence of moderate and severe wasting among children under 5 at a 5×5-km resolution in 2000 (**a**) and 2017 (**b**). **c**, Overlapping population-weighted lowest and highest 10% of grid cells and AROC in wasting from 2000 to 2017. **d**, Overlapping population-weighted quartiles of wasting and relative 95% uncertainty in 2017. Maps reflect administrative boundaries, land cover, lakes and population; gray colored areas have grid cells classified as 'barren or sparsely vegetated' and had fewer than ten people per 1×1-km grid cell in 2017 or were not included in this analysis^{39–45}. Maps were generated using ArcGIS Desktop 10.6.

nations, such as Nigeria, Ethiopia and Namibia, experiencing both annualized decreases and increases in wasting within their borders (Fig. 4c). Overall, South America and South SSA demonstrated

the largest annualized declines (≥5%) across most of their areas and regions of Latin America and the Caribbean, the Middle East, South Asia, Southeast Asia and Oceania experienced mostly

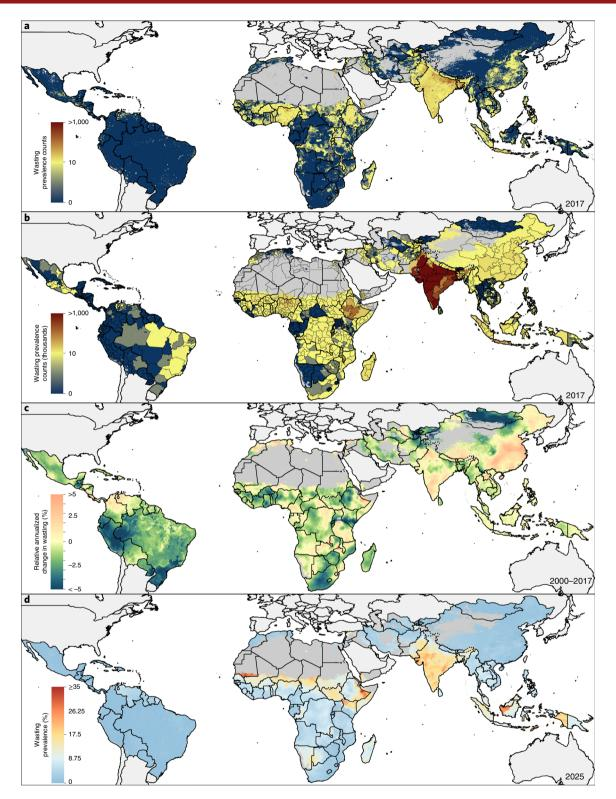


Fig. 4 | Number of wasted children under 5 in LMICs (2000–2017) and progress toward 2025. a,b, Number of children under 5 affected by wasting at the 5×5 -km resolution (**a**) and by first administrative units (**b**). **c**, AD in wasting prevalence from 2000 to 2017. **d**, Grid cell-level predicted stunting prevalence in 2025 based on AD achieved from 2000 to 2017 and projected from 2017. Maps reflect administrative boundaries, land cover, lakes and population; gray colored areas have grid cells classified as 'barren or sparsely vegetated' and had fewer than ten people per 1×1 -km grid cell in 2017 or were not included in this analysis³⁹⁻⁴⁵. Maps were generated using ArcGIS Desktop 10.6.

annualized increases. Large areas of India and parts of central Pakistan experienced some of the highest prevalence levels throughout the study period, as well as annualized increases. Nearly all South Asian countries had large contiguous areas of stagnation or

annualized increases in wasting; given recent rates of progress, few will meet the WHO GNTs in all their locations by 2025 (Fig. 4d). By 2025, 68 (64.8%) of LMICs are predicted to fail to meet the <5% target nationally, all of which are in Africa, Asia and the Middle East.

Based on subnational estimates, 88 (83.8%) and 94 (89.5%) will fail to meet the wasting WHO GNTs in all first and second administrative units, respectively.

Double burden of wasting and overweight

Nearly every modeling region had subnational areas with at least moderate co-occurrence of wasting and overweight (≥5% estimated prevalence of both conditions) in 2017 (Fig. 5 and Extended Data Fig. 3). Exceptions were Central and South America, where Guyana was the only example of moderate DBM (5%-10% of both conditions). In Africa, much of the Democratic Republic of the Congo, Cameroon, Republic of Congo, Zambia and southern Botswana demonstrated high DBM (≥10% of both overweight and wasting). Areas in central Morocco reached some of the highest levels of DBM (≥15% overweight, 10-15% wasting), whereas much of the rest of North Africa had high estimated overweight (10-15%) and moderate estimated wasting (5-10%). Locations scattered throughout Iraq, India and in Southeast Asia mostly experienced moderate wasting (such as Myanmar at 5-10%) or moderate DBM (such as Indonesia at 5-10%), reaching moderate-to-high DBM levels in select areas (such as central Papua New Guinea and Cambodia at 5–10% overweight, 10–15% wasting; Thailand, 10–15% overweight, 5-10% wasting). Relatively rare in East Asia, DBM was at moderate levels at most (5-10% both conditions), such as in provinces in southeastern China. At the national level, 25.7% (27 of 105) LMICs were moderately affected and 5.7% (6 of 105) were highly affected by both overweight and wasting (≥5% and ≥10% prevalence of both conditions, respectively). Subnationally, however, 70.5% (74 of 105) of LMICs had moderately affected districts, 11.4% (12 of 105) had highly affected districts and 2.9% (3 of 105) had districts with very high DBM (\geq 5%, \geq 10% and \geq 15% prevalence of both conditions, respectively).

Although childhood nutritional status generally improved over 2000-2017, subnational variation in childhood overweight, wasting and DBM was apparent. Declines in wasting and overweight prevalence in South Africa's western areas led to a decrease in DBM prevalence, from high levels in Siyanda district in 2005 (10-15% estimated wasting and overweight) to moderate levels in 2017 (5-10% both conditions); overweight remains very high, however, on the southern coast (≥15%). On the basis of annualized trends, 25.7% (27 of 105) of LMICs are predicted to have districts with at least moderate DBM by 2025 and 34.3% (36 of 105) are predicted to have high DBM districts (Fig. 5). Between 2000 and 2017, 8.6% (9 of 105) of LMICs had first administrative units that experienced transition from high estimated prevalence of wasting (≥10%) to normal weight (<5% both wasting and overweight). Nearly one-third, 32.3% (34 of 105) of LMICs had first administrative units that transitioned from normal weight to high overweight and 7.6% (8 of 105) transitioned from high wasting to high DBM.

Discussion

This study provides overweight estimates and combines them with wasting estimates to highlight DBM across LMICs at a fine geospatial scale. This enables efficient targeting of local-level interventions to improve nutrition outcomes in vulnerable populations. The figures presented here, as well as our online visualization tools, allow for comparing overweight and wasting levels and trends across and within countries for each year from 2000 to 2017, leveraging the spatially resolved underlying data and covariates to produce detailed spatial estimates across all modeled regions. Our estimates show the global trend in early childhood wasting is declining, but areas with high prevalence and little progress, such as in the Sahel and South Asia, remain. Meanwhile, childhood overweight prevalence has increased, especially in tropical South America and regions in the Middle East, Central Asia and Africa.

Across LMICs, trends in childhood overweight have increased while wasting decreased by different magnitudes from 2000-2017, leading to the emergence of DBM in several areas. As countries experience economic growth, they may undergo nutritional transitions wherein the challenges of undernutrition are replaced by those of overweight or the co-occurrence of both conditions⁴. Overall, food security has improved across LMICs in the past decade, which has led to increased availability of calories at the population level²³. Although overweight is a reflection of excess calorie intake and reduced energy expenditure, there is a growing recognition that at the root of the rising rates of overweight are complex interactions between societal, environmental, food industry and individual factors, including biological, psychological and economical factors²⁴. Understanding the factors underpinning these trends is key to predicting how nutrition programs can accelerate amelioration of wasting without incurring high rates of childhood overweight.

Although we included urbanicity as a covariate in our models, we were unable to reliably stratify our results by urban and rural areas. Urbanization is widely viewed as a key driver of the rise in overweight, but an increase in rural body mass index has recently been recognized as a main driver of the global epidemic of obesity in adults²⁵. Such an analysis would thus add important context to our estimates. Case studies in China, Egypt, India, Mexico, the Philippines and South Africa have demonstrated a consistent trend of increased energy content of diets²⁶. Relatively rural areas in China have experienced an increase in the intake of animal source foods and edible oils, likely due to the decreasing cost of these products. Further, increased use of motor vehicles and labor-saving technologies in agriculture have caused a decrease in energy expenditure in all these countries. In Brazil, household consumption of highcalorie ultra-processed foods has steadily replaced that of fresh or minimally processed foods²⁷. Nutritious diets consisting of the latter can help prevent both wasting and stunting, thus work is needed to identify how dietary patterns differ between wasted and overweight children and the underlying factors causing those differences. Widespread collection and assembly of nutrition data from older children and adults would also contribute to a more complete understanding of longitudinal nutrition patterns.

In addition to tracking progress, child nutrition measurements are important for predicting and averting morbidity and mortality. Wasting is often indicative of short-term weight loss due to food shortages, famine or diseases such as diarrhea²⁸⁻³⁰ and puts children at greater risk of succumbing to common infections²⁸. Childhood overweight is likely to progress into adulthood and is associated with NCDs²⁴, including cardiovascular disease, type 2 diabetes, sleep apnea and cancer^{31,32}. Routine monitoring and reporting of child nutrition status can highlight trends and act as an early warning for health systems, particularly in the context of epidemiological transitions⁴.

Although overall spending on development assistance and investments to address malnutrition from government donors have remained steady, those from multilateral institutions have increased since 2013, amounting to US\$856 million in overseas development assistance in 2016 (ref. 15). These investments, however, fall short of the estimated US\$3.5 trillion per year that malnutrition costs society, US\$500 billion of which is attributable to overweight and obesity³³. By focusing on prevention and early action, healthcare costs can be reduced and human capital increased. One difficulty, however, is addressing the different forms of malnutrition in tandem. Multiple forms of malnutrition are the new normal, according to the GNR¹⁵ and Scaling Up Nutrition^{34,35}. Double-duty actions that could simultaneously combat undernutrition, overweight, obesity, and diet-related NCDs have been proposed to address this problem³⁶⁻³⁸. Despite progress in identifying such actions, such as the promotion of breastfeeding, double-duty approaches have not been widely adopted. To better respond to the diverse and rapidly

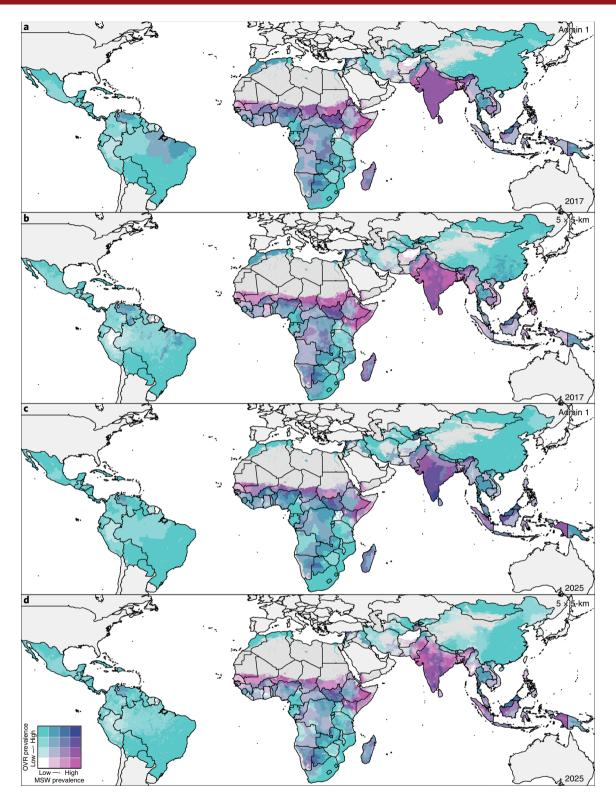


Fig. 5 | Overlapping population-weighted quartiles of overweight and wasting prevalence in children under 5 across LMICs in 2017 and 2025. a-d, Prevalence of moderate-to-severe overweight (OVR) and wasting (MSW) among children under 5 years of age in 2017 at the first administrative unit (**a**) and at a 5×5 -km resolution (**b**). **c,d**, Estimated prevalence of moderate to severe OVR and MSW among children under 5 years of age in 2025 at the first administrative unit (**c**) and at a 5×5 -km resolution (**d**). Quartile cutoffs were 0-5%, $\geq 5-10\%$, $\geq 10-15\%$ and $\geq 15\%$. Maps reflect administrative boundaries, land cover, lakes and population; gray colored areas have grid cells classified as 'barren or sparsely vegetated' and had fewer than ten people per 1×1 -km grid cell in 2017 or were not included in these analyses³⁹⁻⁴⁵. Maps were generated using ArcGIS Desktop 10.6.

evolving nutrition challenges facing LMICs, sustainable and health-promoting food systems are needed to slow the development of DBM. Due to the multiple causality of malnutrition, multisector

collaboration is required, including agriculture, trade and industry, environment, communication and education, all working towards policy and intervention coherence^{8,24}.

There are several limitations to these analyses, mainly concerning the quantity and quality of the underlying data in the models, as shown in our uncertainty maps (Figs. 1f and 2f). Missing or improbable values in the primary data may contribute bias in the estimates and thus we have incorporated covariates to improve the estimates in areas where data are sparse. Additionally, differences in measurement techniques between surveys, scale miscalibration or equipment failure and poor training and standardization of measurers may contribute bias. Although our estimates were produced at a high spatial resolution, they were limited to prevalence by area, rather than the co-occurrence of wasting and overweight experienced by the same households or individuals. Additional work is required to identify the immediate and basic causes that lead to both wasting and obesity coexisting in the same geographical areas so that appropriate solutions can be identified. Future studies will consider maternal indicators associated with child nutritional outcomes, such as anemia and examine the co-distribution of overweight and stunting to broaden our assessment. New modeling approaches are currently in development to provide full distributions of height, weight and age, for more complete assessments of DBM using all important indicators of undernutrition.

Commendable gains have been made globally against child malnutrition over the past two decades. Our mapped estimates, however, show that high rates of wasting persist and overweight is increasing among young children in many LMICs. Identifying the causes underlying the presence of wasting or overweight in children living in the same community is necessary to formulate appropriate solutions. The estimates provided by this study can aid in the identification of specific areas where further insight can be gathered and trials of policy interventions administered, ultimately contributing to the UN Decade of Action on Nutrition process of sustained and coherent implementation of policies and programs³⁷.

Online content

Any methods, additional references, Nature Research reporting summaries, source data, extended data, supplementary information, acknowledgements, peer review information; details of author contributions and competing interests; and statements of data and code availability are available at https://doi.org/10.1038/s41591-020-0807-6.

Received: 25 October 2019; Accepted: 20 February 2020; Published online: 20 April 2020

References

- Ng, M. et al. Global, regional, and national prevalence of overweight and obesity in children and adults during 1980–2013: a systematic analysis for the global burden of disease study 2013. *Lancet* 384, 766–781 (2014).
- Black, R. E. et al. Maternal and child undernutrition and overweight in low-income and middle-income countries. *Lancet* 382, 427–451 (2013).
- Black, R. E. et al. Maternal and child undernutrition: global and regional exposures and health consequences. *Lancet* 371, 243–260 (2008).
- World Health Organization. Double burden of malnutrition http://www.who. int/nutrition/double-burden-malnutrition/en/ (2018).
- de Onis, M., Blössner, M. & Borghi, E. Global prevalence and trends of overweight and obesity among preschool children. Am. J. Clin. Nutr. 92, 1257–1264 (2010).
- Popkin, B. M., Corvalan, C. & Grummer-Strawn, L. M. Dynamics of the double burden of malnutrition and the changing nutrition reality. *Lancet* 395, 65–74 (2020).
- UNICEF, WHO & The World Bank. Joint child malnutrition estimates levels and trends (2017 edition) https://www.who.int/nutgrowthdb/estimates2016/ en/ (2017)
- Hawkes, C., Demaio, A. R. & Branca, F. Double-duty actions for ending malnutrition within a decade. *Lancet Glob. Health* 5, e745–e746 (2017).
- Cole, T. J., Bellizzi, M. C., Flegal, K. M. & Dietz, W. H. Establishing a standard definition for child overweight and obesity worldwide: international survey. *Brit. Med. J.* 320, 1240 (2000).
- World Health Organization. Training course on child growth assessment http://www.who.int/childgrowth/training/en/ (2008).

- de Onis, M. et al. Prevalence thresholds for wasting, overweight and stunting in children under 5 years. Public Health Nutr. 22, 175–179 (2019).
- United Nations. Goal 2: sustainable development knowledge platform https://sustainabledevelopment.un.org/sdg2.
- World Health Organization. Global nutrition targets 2025: childhood overweight policy brief http://www.who.int/nutrition/publications/ globaltargets2025_policybrief_overweight/en/ (2014).
- World Health Organization. Global nutrition targets 2025: wasting policy brief http://www.who.int/nutrition/publications/globaltargets2025_ policybrief_wasting/en/ (2014).
- Development Initatives. 2018 Global nutrition report: shining a light to spur action on nutrition https://globalnutritionreport.org/reports/global-nutritionreport-2018/ (2018).
- United Nations Children's Fund, World Health Organization & The World Bank. Levels and trends in child malnutrition: key findings of the 2018 edition https://www.who.int/nutgrowthdb/2018-jme-brochure.pdf?ua=1 (2018).
- World Health Organization. Data: nutrition joint child malnutrition estimates (2018 edition) http://apps.who.int/gho/tableau-public/tpc-frame. jsp?id=402 (2018)
- Tzioumis, E., Kay, M. C., Bentley, M. E. & Adair, L. S. Prevalence and trends in the childhood dual burden of malnutrition in low- and middle-income countries, 1990–2012. *Public Health Nutr.* 19, 1375–1388 (2016).
- Abarca-Gómez, L. et al. Worldwide trends in body-mass index, underweight, overweight and obesity from 1975 to 2016: a pooled analysis of 2,416 population-based measurement studies in 128.9 million children, adolescents and adults. *Lancet* 390, 2627–2642 (2017).
- Humbwavali, J. B., Giugliani, C., Silva, I. C. Mda & Duncan, B. B. Temporal trends in the nutritional status of women and children under five years of age in sub-Saharan African countries: ecological study. Sao Paulo Med. J. Rev. Paul. Med. 136, 454–463 (2018).
- Kinyoki, D. K. et al. Mapping child growth failure across low- and middleincome countries. Nature 577, 231–234 (2020).
- Diggle, P. & Ribeiro, P. J. Model-based Geostatistics (Springer, 2007); https://doi.org/10.1007/978-0-387-48536-2
- FAO, IFAD, UNICEF, WFP & WHO. The State of Food Security and Nutrition in the World 2019. Safeguarding Against Economic Slowdowns and Downturns (FAO, 2019).
- Wells, J. C. et al. The double burden of malnutrition: aetiological pathways and consequences for health. *Lancet* 395, 75–88 (2020).
- Bixby, H. et al. Rising rural body-mass index is the main driver of the global obesity epidemic in adults. Nature 569, 260–264 (2019).
- Food and Agriculture Organization of the United Nations. The double burden of malnutrition. Case studies from six developing countries. FAO Food Nutr. Pap. 84, 1–334 (2006).
- Monteiro, C. A., Levy, R. B., Claro, R. M., de Castro, I. R. R. & Cannon, G. Increasing consumption of ultra-processed foods and likely impact on human health: evidence from Brazil. *Public Health Nutr.* 14, 5–13 (2010).
- Wang, Y. & Chen, H.-J. in Handbook of Anthropometry (ed. Preedy, V. R.) 29–48 (Springer, 2012).
- WHO. Physical status: the use and interpretation of anthropometry: report of a WHO Expert Committee http://apps.who.int/iris/bitstream/ handle/10665/37003/WHO_TRS_854.pdf;jsessionid=2FE8F4F177D025F64336 56F4F7577F3F?sequence=1 (1995).
- Neufeld, L. M. & Osemdar, S. J. M. World nutrition situation: global, regional and country trends in underweight and stunting as indicators of nutrition and health of populations. *Internat. Nutr.* 78, 11–19 (2013).
- CDC. Causes and consequences of childhood obesity https://www.cdc.gov/ obesity/childhood/causes.html (2016).
- Ong, K. K. L., Ahmed, M. L., Emmett, P. M., Preece, M. A. & Dunger, D. B. Association between postnatal catch-up growth and obesity in childhood: prospective cohort study. *Brit. Med. J.* 320, 967 (2000).
- Global Panel on Agriculture and Food Systems for Nutrition. The cost of malnutrition: why policy action is urgent https://glopan.org/sites/default/files/ pictures/CostOfMalnutrition.pdf (2016).
- Scaling Up Nutrition Civil Society Network. SUN Movement Strategy & Roadmap 2016–2020. http://docs.scalingupnutrition.org/wp-content/ uploads/2016/09/SR_20160901_ENG_web_pages.pdf (2016).
- Scaling Up Nutrition (SUN) Movement: Annual Progress Report 2016. https://scalingupnutrition.org/wp-content/uploads/2016/11/SUN_Report_20161129_web_All.pdf (2016).
- Hawkes, C. et al. Double-duty actions: seizing programme and policy opportunities to address malnutrition in all its forms. *Lancet* 395, 142–155 (2020).
- World Health Organization. United Nations decade of action on nutrition 2016–2025: towards country-specific SMART commitments for action on nutrition http://www.fao.org/3/a-i6130e.pdf (2016).
- 38. Nugent, R. et al. Economic effects of the double burden of malnutrition. *Lancet* **395**, 156–165 (2020).

- 39. Global Administrative Areas. GADM database of global administrative areas http://www.gadm.org (2018).
- Land Processes Distributed Active Archive Center. Combined MODIS 5.1.
 MCD12Q1 | LP DAAC: NASA Land Data Products and Services. https://lpdaac.usgs.gov/products/mcd12q1v006/ (2017).
- 41. Lehner, B. & Döll, P. Development and validation of a global database of lakes, reservoirs and wetlands. *J. Hydrol.* **296**, 1–22 (2004).
- World Wildlife Fund. Global lakes and wetlands database, level 3 https://www.worldwildlife.org/pages/global-lakes-and-wetlands-database (2004).
- Tatem, A. J. WorldPop, open data for spatial demography. Sci. Data 4, 170004 (2017).
- 44. WorldPop. WorldPop dataset http://www.worldpop.org.uk/data/get_data/ (2017).
- GeoNetwork. The Global Administrative Unit Layers (GAUL) http://www.fao. org/geonetwork/srv/en/main.home (2015).

Publisher's note Springer Nature remains neutral with regard to jurisdictional claims in published maps and institutional affiliations.



Open Access This article is licensed under a Creative Commons Attribution 4.0 International License, which permits use, sharing, adaptation, distribution and reproduction in any medium or format, as long

as you give appropriate credit to the original author(s) and the source, provide a link to the Creative Commons license, and indicate if changes were made. The images or other third party material in this article are included in the article's Creative Commons license, unless indicated otherwise in a credit line to the material. If material is not included in the article's Creative Commons license and your intended use is not permitted by statuory regulation or exceeds the permitted use, you will need to obtain permission directly from the copyright holder. To view a copy of this license, visit http://creativecommons.org/licenses/by/4.0/.

© The Author(s) 2020

Methods

Overview. Our study follows the Guidelines for Accurate and Transparent Health Estimates Reporting⁴⁸ (Supplementary Table 1). The analyses used model-based geostatistics to generate local-, administrative- and national-level estimates of children under 5 overweight, wasting prevalence and double burden in LMICs over time. Using an ensemble modeling framework that fed into a Bayesian generalized linear mixed-effects model with a correlated space-time random effect and 1,000 draws from an approximate posterior distribution, we generated annual prevalence estimates for overweight and wasting on a 5×5-km grid over 105 LMICs from 2000 to 2017 and aggregated these to administrative and national levels (Supplementary Table 2). Countries were selected for inclusion in this study using the socio-demographic index (SDI), a summary measure of development that combines education, fertility and poverty⁴⁷. Selected countries were in the low, lower-middle and middle SDI quintiles, with several exceptions (Supplementary Table 2). China, Libya, Malaysia, Panama and Turkmenistan were included despite higher-middle SDIs for geographic continuity with other included countries. Albania, Bosnia-Herzegovina and Moldova were excluded due to geographic discontinuity and lack of available survey data. We did not conduct estimates for the island nations of American Samoa, Federated States of Micronesia, Fiji, Kiribati, Marshall Islands, Samoa, Solomon Islands or Tonga, as no survey data could be sourced.

Data. Surveys and child anthropometry data. We extracted individual-level height, weight and age data for children under 5 from household survey series including the Demographic and Health Surveys, Multiple Indicator Cluster Surveys, Living Standards Measurement Study and Core Welfare Indicators Questionnaire, among other country-specific child health and nutrition surveys $^{\! 49-52}$ (Supplementary Tables 3 and 4). Included in our models were 420 georeferenced household surveys representing over 3 million children under 5. Each individual child record was associated with a cluster, a group of neighboring households or a 'village' that acted as a primary sampling unit. Approximately 185 surveys with height, weight and age data included geographic coordinates or precise place names for each cluster within that survey. In the absence of geographic coordinates for each cluster, we assigned data to the smallest available administrative areal unit in the survey (polygon) while accounting for the survey sample design (15,781 survey polygons for overweight and wasting)^{53,54}. Boundary information for these administrative units was obtained as shapefiles either directly from the surveys or by matching to shapefiles in the Global Administrative Unit Layers⁵⁵ database or the Database of Global Administrative Areas⁵⁶. In select cases, shapefiles provided by the survey administrator were used or custom shapefiles were created based on survey documentation. These areal data were resampled to point locations using a population-weighted sampling approach over the relevant areal unit with the number of locations set proportionally to the number of grid cells in the area and the total weights of all the resampled points summing to one⁴³.

Select data sources were excluded for the following reasons: missing survey weights for areal data, missing sex or age variable, incomplete sampling (for example, only children ages 0–3 years measured) or untrustworthy data (as determined by the survey administrator or by inspection). Details on the survey data excluded for each country can be found in Supplementary Table 5. Data extraction and processing methods have been described previously²¹.

Child anthropometry. Using height, weight, age and sex data for each individual, WHZs were calculated using the age-, sex- and indicator-specific lambda-musigma values from the 2006 WHO Child Growth Standards 10.57. The lambda-musigma methodology allows for Gaussian z score calculations and comparisons to be applied to skewed, non-Gaussian distributions 1.4 child was classified as overweight or wasted if their weight-for-height/length was more than two s.d. (z scores) above or below the WHO growth reference population, respectively 1.5 These individual-level data observations were then collapsed to cluster-level totals for the number of children sampled and total number of children under 5 affected by overweight and the total number of children who are wasted out of the children who were not overweight.

Temporal resolution. We estimated prevalence of overweight and wasting annually from 2000 to 2017 using a model that allowed us to account for data points measured across survey years, and as such, allows us to predict at monthly or finer temporal resolutions. We were limited, however, both computationally and by the temporal resolution of covariates (Supplementary Table 6) and thus produced only annual estimates.

Seasonality adjustment. WHZs were used to calculate individual child wasting status. As a data preprocessing step, we performed a seasonality adjustment on individual-level child weights in order to account for differences in observed child weight that may have been due to food scarcity during the month in which the survey was conducted. To adjust weight measurements, we fitted a model for each region with a 12-month seasonal spline, a country-level fixed effect and a smooth spline over the duration of our data collection using the <code>mgcv</code> package in R and the following formula:

WHZ $\sim s_{cc}(\text{month}) + s_{tp}(t) + as.factor(\text{country})$.

Month is the integer-valued month of the year $(1, \ldots, 12)$, t is the time of the interview in integer months since the earliest observation of any child in the dataset and country is a factor variable representing the country where the observation was recorded. We modeled the periodic component on months using 12 cyclic cubic (cc) regression splines basis functions and we accounted for a smooth longer time temporal trend using four thin-plate (tp) splines. The country effects and the long-term temporal spline were included only to avoid confounding during fitting of the seasonal spline fit and neither country effects nor the long-term trend was used in the seasonal adjustment. We then adjusted all observations to account for the difference in the seasonal period between the month of the interview and an average day of the year as determined by which days aligned with the mean of the periodic spline.

Spatial covariates. In order to leverage strength from locations with observations to the entire spatial-temporal domain, we compiled several 5×5-km raster layers of putative socioeconomic and environmental correlates of malnutrition in the 105 LMICs (Supplementary Table 6). These covariates were selected based on their potential to be predictive for overweight and wasting, according to literature review and plausible hypothesis as to their influence. Acquisition of temporally dynamic datasets, where possible, was prioritized to best match our observations and thus predict the changing dynamics of the two indicators. Of the 12 covariates included, 6 were temporally dynamic and were reformatted as a synoptic mean over each estimation period or as a mid-period year estimate. These included average daily mean rainfall (precipitation), educational attainment in women of reproductive age (15-49 years old), enhanced vegetation index, fertility, urbanicity and population. The remaining six covariate layers were static throughout the study period and were applied uniformly across all modeling years; these covariates included growing season length, irrigation, nutritional yield for vitamin A, nutritional yield for protein, nutritional yield for iron and travel time to nearest settlement >50,000 inhabitants.

To select covariates and capture possible nonlinear effects and complex interactions between them, an ensemble covariate modeling method was implemented. For each region, three submodels were fitted to our dataset, using all of our covariate data as explanatory predictors: generalized additive models, boosted regression trees and lasso regression. Each submodel was fitted using fivefold cross-validation to avoid overfitting and the out-of-sample predictions from across the five holdouts were compiled into a single comprehensive set of out-of-sample predictions from that model. Additionally, the same submodels were also run using 100% of the data and a full set of in-sample predictions were created. The three sets of out-of-sample submodel predictions were fed into the full geostatistical model as the explanatory covariates when performing the model fitting. The in-sample predictions trom the submodels were used as covariates when generating predictions using the fitted full geostatistical model. A recent study has shown that this ensemble approach can improve predictive validity by up to 25% over an individual model.

Analysis. Geostatistical model. In this study, wasting was defined as the proportion of children under 5 below negative 2 WHZ (<-2 WHZ); normal category, the proportion of children under 5 between negative 2 and positive 2 WHZ z score (>-2 and <2 WHZ); and overweight was defined as the proportion of children under 5 above positive 2 WHZ z score (>2 WHZ) as defined in the WHO growth reference population⁵⁹. To model the full distribution of possible indicators of nutritional status in WHZ (wasting (<-2 WHZ), normal (>-2 and <2 WHZ) and overweight (>2 WHZ)), we used an ordinal modeling approach ^{61,62} to estimate the relative proportion of each indicator. A similar modeling approach was used to estimate vaccine coverage in Africa ⁶³.

We used a continuation ratio model to estimate the prevalence of three categories: wasting, normal weight and overweight. We first modeled the proportion of wasting children within a Bayesian hierarchical framework using logistic regression with a spatially and temporally explicit generalized linear mixed-effects model. Second, we modeled the proportion of the children that were overweight conditioned on not being wasted using the same Bayesian modeling framework. The estimates from the second conditional model were then combined with the wasting estimates to compute the proportion of overweight children in the full distribution.

At each cluster, j, where $j=1,2,\ldots n$, and time t, where $t=2000,2001,\ldots 2017$, the prevalence of wasting was modeled using the observed number of children in cluster d, who were found to be wasted as a binomial count data C_d among a sample size N_d .

```
 \begin{array}{l} C_d|p_{i(d),t(d)},N_d\sim \operatorname{Binomial}\left(p_{i(d),t(d)},N_d\right)\forall \ observe \ clusters \ d \ \operatorname{logit}\left(p_{i,t}\right) \\ =\beta_0+\mathbf{X}_{i,t}\boldsymbol{\beta}+Z_{i,t}+\epsilon_{ctr(i)}+\epsilon_{i,t}+Z_{i,t}\forall i \in spatial \ domain \ \forall \ t \in time \ domain \\ \sum_{h=1}^3\beta_h=1 \\ \epsilon_{ctr}\sim \operatorname{iid} \operatorname{Normal}(0,\gamma^2) \\ \epsilon_{i,t}\sim \operatorname{iid} \operatorname{Normal}(0,\sigma^2) \\ \mathbf{Z}\sim \operatorname{GP}(0,\Sigma^{\operatorname{space}}\otimes\Sigma^{\operatorname{time}}) \\ \mathbf{Z}^{\operatorname{space}}=\frac{\sigma^2}{\Gamma(\nu)^{2^{p-1}}}\times (\kappa D)^{\nu}\times \mathbf{K}_{\nu}(\kappa D) \\ \Sigma^{\operatorname{time}}_{j,k}=\rho^{|k-j|} \end{array}
```

For indices d, i and t, *(index) is the value of * at the index. The annual prevalence of wasting, $p_{i,t}$, in cluster i, in time t, was modeled as a linear combination of the three submodels, (generalized additive models, boosted regression trees and lasso regression), rasterized covariate values, X_{ij} , a correlated spatiotemporal random effect term $Z_{i,i}$, country random effects $\varepsilon_{ctr(i)}$, with one unstructured country random effect fitted for each country in the modeling region and all ϵ_{ctr} sharing a common variance parameter, γ^2 , and an independent nugget random effect $e_{i,t}$, with variance parameter, σ^2 . Coefficients β_h in the three submodels h = 1, 2, 3 represent their respective predictive weighting in the logit link, while the joint error term $Z_{i,t}$ accounts for residual spatiotemporal autocorrelation between individual data points that remain after accounting for the predictive effect of the submodel covariates, the country-level random effect $\epsilon_{ctr(i)}$ and the nugget, $\epsilon_{i,t}$. The residuals $Z_{i,p}$ were modeled as a three-dimensional Gaussian process in space-time centered at zero and with a covariance matrix constructed from a Kronecker product of spatial and temporal covariance kernels. The spatial covariance, Σ^{space} , was modeled using an isotropic and stationary Matérn function⁶⁴ and temporal covariance, Σ^{time} , as an annual autoregressive (AR1) function over the 18 years represented in the model. In the stationary Matérn function, Γ is the gamma function, K_{ν} is the modified Bessel function of order v > 0, $\kappa > 0$ is a scaling parameter, D denotes the Euclidean distance and ω^2 is the marginal variance. The scaling parameter, κ , is defined to be $\kappa = \sqrt{8\nu/\delta}$, where δ is a range parameter (about the distance where the covariance function approaches 0.1) and ν is a scaling constant, which is set to 2 rather than fitted from the data. The number of rows and the number of columns of the spatial Matérn covariance matrix are both equal to the number of spatial mesh points for a given modeling region. The number of rows and the number of columns of the spatial Matérn covariance matrix are both equal to the number of spatial mesh points for a given modeling region. In the AR1 function, ρ is the autocorrelation function and k and j are points in the time series where |k-j| defines the lag. The number of rows and the number of columns of the AR1 covariance matrix are both equal to the number of temporal mesh points (18). The number of rows and the number of columns of the space–time covariance matrix, $\Sigma^{\text{space}} \otimes \Sigma^{\text{time}}$, for a given modeling region are both equal to the number of spatial mesh points x the number of temporal mesh points.

This approach leverages the residual correlation structure to more accurately predict prevalence estimates for locations with no data, while also propagating the dependence in the data through to uncertainty estimates. The posterior distributions were fitted using computationally efficient and accurate approximations in R-INLA⁶⁶⁶⁷ (integrated nested Laplace approximation) with the stochastic partial differential equations. Approximation to the Gaussian process residuals using R project v.3.5.1. The stochastic partial differential equations approach using INLA has been demonstrated elsewhere, including the estimation of health indicators, particulate air matter and population age structure. Uncertainty intervals were generated from 1,000 draws (statistically plausible candidate maps)⁷² created from the posterior-estimated distributions of modeled parameters.

Post estimation. To transform grid cell-level estimates into a range of information useful to a wide constituency of potential users, estimates were aggregated at first and second administrative units specific to each country and at national levels 73 . Although the models can predict all locations covered by available raster covariates, all final model outputs for which land cover was classified as 'barren or sparsely vegetated' on the basis of Moderate Resolution Imaging Spectroradiometer (MODIS) satellite data (2013) were masked 74 . Areas where the total population density was less than ten individuals per 1×1 -km grid cell in 2015 were also masked in the final outputs.

Model validation. Models were validated using spatially stratified fivefold out-of-sample cross-validation. In order to offer a more stringent analysis by accounting for some of the spatial correlation in the data, holdout folds were created by combining sets of all data falling with first administrative level areas. Validation was performed by calculating bias (mean error), variance (root-mean-square error), 95% data coverage within prediction intervals and correlation between observed data and predictions. All validation metrics were calculated on the out-of-sample predictions from the fivefold cross-validation. All validation procedures and corresponding results are provided in Supplementary Tables 7–18.

Projections. To compare our estimated rates of improvement in overweight and wasting prevalence over the last 18 years with the improvements needed between 2017 and 2025 to meet WHO GNTs, we performed a simple projection using estimated AROC applied to the final year of our estimates. Both AROC and projections were calculated at the draw-level to obtain the uncertainty of the estimates.

For each indicator *i*, we calculated AROC at each grid cell (*m*) by calculating the AROC between each pair of adjacent years *t*:

$$AROC_{u,m,t} = logit\left(\frac{p_{u,m,t}}{p_{u,m,t-1}}\right)$$

We then calculated a weighted AROC for each indicator by taking a weighted average across the years, where more recent AROCs were given more weight in the average. We defined the weights to be:

$$W_t = (t - 2000 + 1^{\gamma}),$$

where γ may be chosen to give varying amounts of weight across the years. For each indicator, we then calculated the average AROC to be:

$$AROC_{u,m} = \left(\sum_{2001}^{2017} W_t \times AROC_{u,m,t}\right)$$

Finally, we calculated the projections (Proj) by applying the AROC in our 2017 mean prevalence estimates to produce estimates in 8 years from 2017 to 2025.

$$\text{Proj}_{u,m,2025} = \text{logit}^{-1}(\text{logit}(p_{u,m,2017}) + \text{AROC}_{u,m} \times 8).$$

This projection scheme is analogous to the methods used in the Global Burden of Disease 2017 study. for measurement of progress and projected attainment of health-related Sustainable Development Goals. Our projections are based on the assumption that areas will sustain the current AROC, and the precision of the AROC estimates is dependent on the level of uncertainty emanating from the estimation of annual prevalence.

Priors. The following priors were used for our overweight and wasting models:

$$\begin{split} &\beta_0 \sim N(\mu=0,\sigma^2=3^2), \\ &\beta \sim^{iid} N\big(\mu=\frac{1}{\text{no. ensemble models}},\sigma^2=3^2\big), \\ &\log\Big(\frac{1+\rho}{1-\rho}\Big) \sim N\big(\mu=4,\sigma^2=1.2^2\big), \\ &\log\Big(\frac{1}{\sigma_{\text{nug}}^2}\Big) \sim \log\text{gamma}(\alpha=1,\gamma=5\times10^{-5}). \\ &\log\Big(\frac{1}{\sigma_{\text{country}}}\Big) \sim \log\text{gamma}(\alpha=1,\gamma=5\times10^{-5}). \\ &\theta_1 = \log(\sigma_k^2) \sim N(\mu_{\theta_1},\sigma_{\theta_1}^2), \\ &\theta_2 = \log(\kappa) \sim N(\mu_{\theta_2},\sigma_{\theta_2}^2) \end{split}$$

Given that our covariates used in INLA (the predicted outputs from the ensemble models) should be on the same scale as our predictive target, we believe that the intercept in our model should be close to zero and that the regression coefficients should sum to 1. As such, we chose the prior for our intercept to be $N(0,\sigma^2=3^2)$ and the prior for the fixed-effect coefficients to be $N(\frac{1}{\text{no. ensemble models}}, \sigma^2 = 3^2)$. The prior on the temporal correlation parameter, ρ , was chosen to be mean zero, showing no prior preference for either positive or negative autocorrelation structure and with a distribution wide enough such that within three s.d. of the mean, the prior includes values of ρ ranging from -0.95to 0.95. The priors on the random effect variances were chosen to be relatively loose given that we believe our fixed-effects covariates should be well correlated with our outcome of interest, which might suggest relatively small random effects values. At the same time, we wanted to avoid using a prior that was so diffuse as to actually put high prior weight on large random effect variances. For stability, we used the uncorrelated multivariate normal priors that INLA automatically determines (based on the finite elements mesh) for the log-transformed spatial hyperparameters κ and τ . In our parameterization, we represent α and γ in the log gamma distribution as shape and inverse-scale, respectively.

Prior sensitivity analysis. Sensitivity analysis was undertaken to assess the impact of the hyper-priors for the nugget, country random effects, and space–time correlation. We considered two different sets of priors related to the nugget and country random effects and three set related to space–time correlation, resulting in six different combinations of hyper-priors as outlined below.

Model 1: In this model, we used the default hyper-priors in INLA⁷⁵ (for both nugget and country random effects. The hyper-prior for the AR1 rho, ρ , was retained as shown below.

$$\begin{split} \log \left(\frac{1}{\sigma_{\text{nuget}}^2} \right) &\sim \text{loggamma}(\alpha = 1, \gamma = 5 \times 10^{-5}) \text{and} \\ \log \left(\frac{1}{\sigma_{\text{county}}^2} \right) &\sim \text{loggamma}(\alpha = 1, \gamma = 5 \times 10^{-5}). \\ \log \left(\frac{1+\rho}{1-\rho} \right) &\sim \text{Normal}\left(\mu = 4, \sigma^2 = 1.2^2 \right) \end{split}$$

Model 2: The hyper-priors for nugget were changed as indicated below, where hyper-priors for country random effect were the default hyper-priors in INLA. The hyper-priors for the AR1 rho, ρ , were retained the same as model 1.

$$\begin{split} \log \left(\frac{1}{\sigma_{\text{lougget}}^{1}}\right) &\sim \text{loggamma}(\alpha=1, \gamma=2) \text{ and } \\ \log \left(\frac{1}{\sigma_{\text{county}}^{2}}\right) &\sim \text{loggamma}(\alpha=1, \gamma=5 \times 10^{-5}). \\ \log \left(\frac{1+\rho}{1-\rho}\right) &\sim \text{Normal}\left(\mu=4, \sigma^{2}=1.2^{2}\right) \end{split}$$

Model 3: In this model the hyper-priors for country random effects and nugget were exchanged, where hyper-priors for nugget were the default hyper-priors in INLA. The hyper-priors for the AR1 rho, ρ , were retained the same as model 1.

$$\begin{split} \log\left(\frac{1}{\sigma_{\text{nug}}^2}\right) &\sim \text{loggamma}(\alpha=1, \gamma=5\times 10^{-5}) \text{ and } \\ \log\left(\frac{1}{\sigma_{\text{county}}^2}\right) &\sim \text{loggamma}(\alpha=1, \gamma=2). \\ \log\left(\frac{1+\rho}{1-\rho}\right) &\sim \text{Normal } (\mu=4, \sigma^2=1.2^2) \end{split}$$

Model 4: In this model, we used the default hyper-priors in INLA for less informative nugget and country random effects. The hyper-priors for the AR1 rho, ρ , were changed.

$$\begin{split} &\log\left(\frac{1}{c_{ninget}^2}\right) \sim loggamma(\alpha=1, \gamma=5\times 10^{-5}) \text{ and } \\ &\log\left(\frac{1}{\sigma_{county}^2}\right) \sim loggamma(\alpha=1, \gamma=5\times 10^{-5}). \\ &\log\left(\frac{1+\rho}{1-\rho}\right) \sim Normal\left(\mu=0, \sigma^2=1.2^2\right) \end{split}$$

Model 5: In this model, we used the default hyper-priors in INLA for both nugget and country random effects. The hyper-priors for the AR1 rho, ρ , were the default in INLA.

$$\begin{split} \log\left(\frac{1}{\sigma_{\text{nugget}}^2}\right) &\sim \text{loggamma}(\alpha=1, \gamma=5\times 10^{-5}) \text{ and } \\ \log\left(\frac{1}{\sigma_{\text{count}}^2}\right) &\sim \text{loggamma}(\alpha=1, \gamma=5\times 10^{-5}). \\ \log\left(\frac{1+\rho}{1-\rho}\right) &\sim \text{Normal } (\mu=0, \sigma^2=2.58^2) \end{split}$$

The predicted estimates for all models with different sets of hyper-priors were highly correlated at the grid-cell level and yielded low mean absolute differences (Supplementary Table 7). We ultimately selected the less informative priors for nugget and country random effects as they are default priors in the INLA package and ave been applied widely ^{76,77} and selected a more stringent parameterization of our space-time correlation, as indicated in model 1.

Mesh construction. We constructed the finite elements mesh for the stochastic partial differential equation approximation to the Gaussian process regression using a simplified polygon boundary (in which coastlines and complex boundaries were smoothed) for each of the regions within our model. We set the inner mesh triangle maximum edge length (the mesh size for areas over land) to be 0.75 degrees and the buffer maximum edge length (the mesh size for areas over the ocean) to be 5 degrees. An example finite elements mesh constructed for Eastern SSA mesh is described by Kinyoki et al.²¹.

Reporting Summary. Further information on research design is available in the Nature Research Reporting Summary linked to this article.

Data availability

Our study follows the Guidelines for Accurate and Transparent Health Estimates Reporting⁴⁸ (Supplementary Table 1). The findings of this study are supported by data available in public online repositories, data publicly available upon request of the data provider and data not publicly available due to restrictions by the data provider. Nonpublicly available data were used under license for the current study but may be available from the authors upon reasonable request and with permission of the data provider. Details of data sources and availability can be found in Supplementary Tables 2–5. The full output of the analyses are publicly available in the Global Health Data Exchange (http://ghdx.healthdata.org/record/ ihme-data/lmic-double-burden-of-malnutrition-geospatial-estimates-2000-2017) and can further be explored via customized data visualization tools (https://vizhub. healthdata.org/lbd/dbm.). Administrative boundaries were retrieved from the Database of Global Administrative Areas³⁹. Land cover was retrieved from the online Data Pool, courtesy of the NASA EOSDIS Land Processes Distributed Active Archive Center, USGS/Earth Resources Observation and Science Center, Sioux Falls, South Dakota⁴⁰. Lakes were retrieved from the Global Lakes and Wetlands Database, courtesy of the World Wildlife Fund and the Center for Environmental Systems Research, University of Kassel^{41,42}. Populations were retrieved from WorldPop^{43,44}.

Code availability

All code used for these analyses is publicly available online at http://ghdx. healthdata.org/record/ihme-data/lmic-double-burden-of-malnutrition-geospatial-estimates-2000-2017 and at http://github.com/ihmeuw/lbd/tree/dbm-lmic-2020.

References

 Dicker, D. et al. Global, regional, and national age-sex-specific mortality and life expectancy, 1950–2017: a systematic analysis for the global burden of disease study 2017. *Lancet* 392, 1684–1735 (2018).

- Stevens, G. A. et al. Guidelines for accurate and transparent health estimates reporting: the GATHER statement. *PLoS Med.* 13, e1002056 (2016).
- 49. USAID. Demographic and health surveys (DHS) http://dhsprogram.com/.
- 50. UNICEF. Multiple indicator cluster surveys (MICS) http://mics.unicef.org.
- World Bank Group. Living standards measurement survey (LSMS) http://go.worldbank.org/UK1ETMHBN0.
- World Bank Group. Core welfare indicators questionnaire survey (CWIQ) http://ghdx.healthdata.org/series/core-welfare-indicators-questionnairesurvey-cwiq.
- 53. Lumley, T. in Complex Surveys: A Guide to Analysis Using R. (Wiley, 2010).
- 54. Lumley, T. Analysis of complex survey samples. *J. Stat. Softw.* **9**, 1–19 (2004).
- FAO. The global administrative unit layers (GAUL): technical aspects http:// www.fao.org/geonetwork/srv/en/main.home.
- Global Administrative Areas (GADM). GADM database of global administrative areas http://www.gadm.org.
- WHO Multicentre Growth Reference Study Group. WHO child growth standards based on length/height, weight and age. Acta Paediatr. Suppl, 450, 76–85 (2006).
- 58. Indrayan, A. Demystifying LMS and BCPE methods of centile estimation for growth and other health parameters. *Indian Pediatr.* **51**, 37–43 (2014).
- 59. WHO Multicentre Growth Reference Study Group. WHO child growth standards based on length/height, weight and age. *Acta Paediatr* **95**, 76–85 (2006).
- Bhatt, S. et al. Improved prediction accuracy for disease risk mapping using Gaussian process stacked generalization. J. R. Soc. Interface 14, 20170520 (2017).
- Fienberg, S. E. The Analysis of Cross-Classified Categorical Data (Springer, 2007); https://doi.org/10.1007/978-0-387-72825-4
- Ananth, C. V. & Kleinbaum, D. G. Regression models for ordinal responses: a review of methods and applications. *Int. J. Epidemiol.* 26, 1323–1333 (1997).
- Mosser, J. F. et al. Mapping diphtheria-pertussis-tetanus vaccine coverage in Africa, 2000–2016: a spatial and temporal modelling study. *Lancet* 393, 1843–1855 (2019).
- 64. Stein, M. L. Interpolation of Spatial Data (Springer, 1999).
- Diggle, Peter J. & Ribeiro, Paulo J. Model-based Geostatistics (Springer, 2007); https://doi.org/10.1007/978-0-387-48536-2.
- Rue, H., Martino, S. & Chopin, N. Approximate Bayesian inference for latent Gaussian models by using integrated nested Laplace approximations. J. R. Stat. Soc. Ser. B Stat. Methodol. 71, 319–392 (2009).
- Martins, T. G., Simpson, D., Lindgren, F. & Rue, H. Bayesian computing with INLA: new features. Comput. Stat. Data Anal. 67, 68–83 (2013).
- Lindgren, F., Rue, H. & Lindström, J. An explicit link between Gaussian fields and Gaussian Markov random fields: the stochastic partial differential equation approach. J. R. Stat. Soc. Ser. B Stat. Methodol.73, 423–498 (2011).
- Golding, N. et al. Mapping under-5 and neonatal mortality in Africa, 2000–15: a baseline analysis for the sustainable development goals. *Lancet* 390, 2171–2182 (2017).
- Osgood-Zimmerman, A. et al. Mapping child growth failure in Africa between 2000 and 2015. Nature 555, 41–47 (2018).
- Alegana, V. A. et al. Fine resolution mapping of population age-structures for health and development applications. J. R. Soc. Interface 12, 20150073–20150073 (2015).
- Patil, A. P., Gething, P. W., Piel, F. B. & Hay, S. I. Bayesian geostatistics in health cartography: the perspective of malaria. *Trends Parasitol.* 27, 246–253 (2011).
- Gething, P. W., Patil, A. P. & Hay, S. I. Quantifying aggregated uncertainty in Plasmodium falciparum malaria prevalence and populations at risk via efficient space-time geostatistical joint simulation. PLoS Comput. Biol. 6, e1000724 (2010).
- Scharlemann, J. P. W. et al. Global data for ecology and epidemiology: a novel algorithm for temporal Fourier processing MODIS data. PLoS ONE 3, e1408 (2008).
- Blangiardo, M. & Cameletti, M. in Spatial and Spatio-temporal Bayesian Models with R-INLA 235–258 (John Wiley & Sons, 2015).
- Cameletti, M., Lindgren, F., Simpson, D. & Rue, H. Spatio-temporal modeling of particulate matter concentration through the SPDE approach. AStA Adv. Stat. Anal. 97, 109–131 (2013).
- Blangiardo, M., Cameletti, M., Baio, G. & Rue, Havard Spatial and spatio-temporal models with R-INLA. Spat. Spatio-Temporal Epidemiol. 7, 39–55 (2013).

Acknowledgements

This work was primarily supported by grant OPP1132415 from the Bill & Melinda Gates Foundation awarded to S.I.H. The corresponding author had full access to data in the study and had final responsibility for the decision to submit the study for publication.

Author contributions

D.K.K., J.M.R., A.A. and S.I.H. conceived and planned the study. A.L.-A. and D.K.K. obtained, extracted, processed and geopositioned data. D.K.K. carried out statistical analyses. The first draft of the manuscript was written by D.K.K, J.M.R., S.B.M., L.E.S., A.A. and S.I.H.; D.K.K., S.B.M. and J.M.R. finalized the manuscript based on comments from other authors and reviewer feedback. D.K.K., A.L.-A. and S.B.M. managed the Supplementary Information. All authors provided intellectual input into aspects of this study. Additional details on author contributions are in the Supplementary Information.

Competing interests

This study was funded by the Bill & Melinda Gates Foundation. Co-authors employed by the Bill & Melinda Gates Foundation provided feedback on initial maps and drafts of this manuscript. Otherwise, the funders of the study had no role in study design, data collection, data analysis, data interpretation, writing of the final report or the decision to publish. The corresponding author had full access to all data in the study and had final responsibility for the decision to submit for publication. Dr Uddin reports personal fees from Deakin University Institute for Physical Activity and Nutrition, Australia, outside the submitted work. Dr Lorkowski reports personal fees from Akcea Therapeutics, Amedes MVZ für Laboratoriumsdiagnostik und Mikrobiologie, AMGEN, Berlin-Chemie, Boehringer Ingelheim Pharma, Daiichi Sankyo, MSD Sharp & Dohme, Novo Nordisk, Sanofi-Aventis, Synlab, Unilever and Unfield, as well as nonfinancial support from Preventicus outside the submitted work. Prof. Postma reports grants and personal fees from various pharmaceutical industries, all outside the submitted work. Prof. Postma holds stocks in Ingress Health and Pharmacoeconomics Advice Groningen and is advisor to Asc Academics, all pharmacoeconomic consultancy companies. Dr Remuzzi reports personal fees and nonfinancial support from Alnylam, personal fees and nonfinancial support from Boehringer Ingelheim, personal fees and nonfinancial support from Handock Inc., personal fees and nonfinancial support from Inception Sciences Canada and personal fees and nonfinancial support from Achillion, outside the submitted work. Dr. Jakovljevic reports grants from Ministry of Education Science and Technological Development of the Republic of Serbia outside the submitted work. Dr Flohr reports grants from European Union IMI grant scheme (Horizon 2020) outside the submitted work. Dr Jozwiak reports personal fees from ALAB LABORATORIA,

nonfinancial support from SERVIER, nonfinancial support from MICROLIFE, personal fees from TEVA POLSKA, nonfinancial support from SUPERPHARM and nonfinancial support from MEDICOVER, outside the submitted work. W. Mendoza is currently Program Analyst Population and Development at the United Nations Population Fund-UNFPA Country Office in Peru, which does not necessarily endorse this study. Prof. Saxena reports grants from NIHR School for Public Health Research, grants from NIHR Applied Research Collaboration and grants from The Daily Mile Foundation supported by INEOS, outside the submitted work. Dr Dunachie reports grants from The Fleming Fund at UK Department of Health and Social Care, during the conduct of the study. Dr Mozaffarian reports research funding from the National Institutes of Health and the Gates Foundation; personal fees from GOED, Nutrition Impact, Bunge, Indigo Agriculture, Motif FoodWorks, Amarin, Acasti Pharma, Cleveland Clinic Foundation, America's Test Kitchen and Danone; scientific advisory board, Brightseed, DayTwo, Elysium Health and Filtricine; and chapter royalties from UpToDate; all outside the submitted work. Dr J. Singh reports personal fees from Crealta/Horizon, Medisys, Fidia, UBM LLC, Medscape, WebMD, Clinical Care Options, Clearview Healthcare Partners, Putnam Associates, Spherix, the National Institutes of Health and the American College of Rheumatology, stock options in Amarin Pharmaceuticals and Viking Pharmaceuticals and participates in the steering committee of OMERACT, an international organization that develops measures for clinical trials receives arm's length funding from 12 pharmaceutical companies and is also on the speaker's bureau of Simply Speaking.

Additional information

Extended data is available for this paper at https://doi.org/10.1038/s41591-020-0807-6. **Supplementary information** is available for this paper at https://doi.org/10.1038/s41591-020-0807-6.

Correspondence and requests for materials should be addressed to S.I.H.

Peer review information Jennifer Sargent was the primary editor on this article and managed its editorial process and peer review in collaboration with the rest of the editorial team.

Reprints and permissions information is available at www.nature.com/reprints.

LBD Double Burden of Malnutrition Collaborators

Damaris K. Kinyoki^{1,2}, Jennifer M. Ross^{1,3,4}, Alice Lazzar-Atwood¹, Sandra B. Munro¹, Lauren E. Schaeffer¹, Mahdieh Abbasalizad-Farhangi⁵, Masoumeh Abbasi⁶, Hedayat Abbastabar⁷, Ahmed Abdelalim⁸, Amir Abdoli⁹, Mohammad Abdollahi¹⁰, Ibrahim Abdollahpour¹¹, Rizwan Suliankatchi Abdulkader¹², Nebiyu Dereje Abebe^{13,14}, Teshome Abuka Abebo¹⁵, Kedir Hussein Abegaz^{16,17}, Hassan Abolhassani^{18,19}, Lucas Guimarães Abreu²⁰, Michael R. M. Abrigo²¹, Abdelrahman I. Abushouk²², Manfred Mario Kokou Accrombessi²³, Dilaram Acharya^{24,25}, Maryam Adabi²⁶, Akindele Olupelumi Adebiyi^{27,28}, Isaac Akinkunmi Adedeji²⁹, Victor Adekanmbi³⁰, Abiodun Moshood Adeove^{31,32}, Olatunji O. Adetokunboh^{33,34}, Davoud Adham³⁵, Posi Emmanuel Aduroja³⁶, Shailesh M. Advani^{37,38}, Mohsen Afarideh³⁹, Mohammad Aghaali⁴⁰, Anurag Agrawal^{41,42}, Tauseef Ahmad^{43,44}, Keivan Ahmadi⁴⁵, Sepideh Ahmadi⁴⁶, Muktar Beshir Ahmed⁴⁷, Rushdia Ahmed^{48,49}, Olufemi Ajumobi^{50,51}, Chalachew Genet Akal⁵², Temesgen Yihunie Akalu⁵³, Tomi Akinyemiju^{54,55}, Blessing Akombi⁵⁶, Ziyad Al-Aly^{57,58}, Samiah Alam⁵⁹, Genet Melak Alamene⁶⁰, Turki M. Alanzi⁶¹, Jacqueline Elizabeth Alcalde Rabanal⁶², Niguse Meles Alema⁶³, Beriwan Abdulqadir Ali^{64,65}, Muhammad Ali⁶⁶, Mehran Alijanzadeh⁶⁷, Cyrus Alinia⁶⁸, Vahid Alipour^{69,70}, Hesam Alizade^{71,72}, Syed Mohamed Aljunid^{73,74}, Afshin Almasi⁷⁵, Amir Almasi-Hashiani⁷⁶, Hesham M. Al-Mekhlafi^{77,78}, Rajaa M. Al-Raddadi⁷⁹, Khalid Altirkawi⁸⁰, Nelson Alvis-Guzman^{81,82}, Nelson J. Alvis-Zakzuk^{83,84}, Azmeraw T. Amare^{85,86}, Adeladza Kofi Amegah⁸⁷, Saeed Amini⁸⁸, Mostafa Amini Rarani⁸⁹, Fatemeh Amiri⁹⁰, Arianna Maever Loreche Amit^{91,92}, Nahla Hamed Anber⁹³, Catalina Liliana Andrei⁹⁴, Fereshteh Ansari^{95,96}, Alireza Ansari-Moghaddam⁹⁷, Zelalem Alamrew Anteneh⁹⁸, Carl Abelardo T. Antonio^{99,100}, Ernoiz Antriyandarti¹⁰¹, Davood Anvari^{102,103}, Razique Anwer¹⁰⁴,

```
Seth Christopher Yaw Appiah<sup>105,106</sup>, Jalal Arabloo<sup>69</sup>, Morteza Arab-Zozani<sup>107</sup>,
Ephrem Mebrahtu Araya<sup>63</sup>, Zohreh Arefi<sup>108</sup>, Olatunde Aremu<sup>109</sup>, Johan Ärnlöv<sup>110,111</sup>,
Afsaneh Arzani<sup>112,113</sup>, Mehran Asadi-Aliabadi<sup>114</sup>, Ali A. Asadi-Pooya<sup>115</sup>, Samaneh Asgari<sup>116</sup>,
Babak Asghari<sup>117</sup>, Alebachew Fasil Ashagre<sup>118</sup>, Anemaw A. Asrat<sup>98</sup>, Bahar Ataeinia<sup>119</sup>,
Hagos Tasew Atalay<sup>120</sup>, Desta Debalkie Atnafu<sup>121</sup>, Maha Moh'd Wahbi Atout<sup>122</sup>, Marcel Ausloos<sup>123,124</sup>,
Euripide F. G. A. Avokpaho<sup>125,126</sup>, Ashish Awasthi<sup>127</sup>, Beatriz Paulina Ayala Quintanilla<sup>128,129</sup>,
Martin Amogre Ayanore<sup>130</sup>, Yared A. Asmare Aynalem<sup>131</sup>, Abbas Azadmehr<sup>132</sup>, Samad Azari<sup>69</sup>,
Ghasem Azarian<sup>133</sup>, Zelalem Nigussie Azene<sup>134</sup>, Ebrahim Babaee<sup>114</sup>, Alaa Badawi<sup>135,136</sup>,
Ashish D. Badiye<sup>137</sup>, Mohamad Amin Bahrami<sup>138</sup>, Atif Amin A. Baig<sup>139,140</sup>, Ahad Bakhtiari<sup>141</sup>,
Shankar M. Bakkannavar<sup>142</sup>, Senthilkumar Balakrishnan<sup>143</sup>, Ayele Geleto Bali<sup>144</sup>, Maciej Banach<sup>145,146</sup>,
Palash Chandra Banik<sup>147</sup>, Zahra Baradaran-Seyed<sup>148</sup>, Adhanom Gebreegziabher Baraki<sup>53</sup>,
Miguel A. Barboza<sup>149,150</sup>, Till Winfried Bärnighausen<sup>151,152</sup>, Lingkan Barua<sup>147</sup>, Huda Basaleem<sup>153</sup>,
Sanjay Basu<sup>154</sup>, Mohsen Bayati<sup>155</sup>, Mulat Tirfie Bayih<sup>156</sup>, Habtamu Wondifraw Baynes<sup>157</sup>,
Neeraj Bedi<sup>158,159</sup>, Masoud Behzadifar<sup>160</sup>, Meysam Behzadifar<sup>161</sup>, Yibeltal Alemu Bekele<sup>162</sup>,
Derrick A. Bennett<sup>163</sup>, Dessalegn Ajema Berbada<sup>164</sup>, Kidanemaryam Berhe<sup>165</sup>,
Abadi Kidanemariam Berhe<sup>166,167</sup>, Adam E. Berman<sup>168</sup>, Robert S. Bernstein<sup>169,170</sup>, Reshmi Bhageerathy<sup>171</sup>,
Dinesh Bhandari 172,173, Pankaj Bharadwaj 174,175, Natalia V. Bhattacharjee 1, Krittika Bhattacharyya 176,177,
Ali Bijani<sup>178</sup>, Boris Bikbov<sup>179</sup>, Ver Bilano<sup>180</sup>, Nigus Bililign<sup>181</sup>, Muhammad Shahdaat Bin Sayeed<sup>182,183</sup>,
Setognal Birara<sup>184</sup>, Minuye Biniam Birhane<sup>185</sup>, Minyichil Birhanu<sup>186</sup>, Raaj Kishore Biswas<sup>187,188</sup>,
Zebenay Workneh Bitew<sup>189</sup>, Kassawmar Angaw Bogale<sup>98</sup>, Somayeh Bohlouli<sup>190</sup>, Srinivasa Rao Bolla<sup>191</sup>,
Archith Boloor<sup>192</sup>, Antonio M. Borzì<sup>193</sup>, Shiva Borzouei<sup>194</sup>, Oliver J. Brady<sup>195</sup>, Nicola Luigi Bragazzi<sup>196</sup>,
Dejana Braithwaite<sup>197</sup>, Nikolay Ivanovich Briko<sup>198</sup>, Gabrielle Britton<sup>199</sup>, Shyam S. Budhathoki<sup>200</sup>,
Sharath Burugina Nagaraja<sup>201</sup>, Reinhard Busse<sup>202</sup>, Zahid A. Butt<sup>203,204</sup>, Lucero Cahuana-Hurtado<sup>62</sup>,
Luis Alberto Cámera<sup>205,206</sup>, Ismael R. Campos-Nonato<sup>207</sup>, Jorge Cano<sup>208</sup>, Josip Car<sup>209,210</sup>,
Rosario Cárdenas<sup>211</sup>, Juan J. Carrero<sup>212</sup>, Félix Carvalho<sup>213</sup>, João Mauricio Castaldelli-Maia<sup>214</sup>,
Carlos A. Castañeda-Orjuela<sup>215,216</sup>, Franz Castro<sup>199</sup>, Ester Cerin<sup>217,218</sup>, Collins Chansa<sup>219,220</sup>,
Jaykaran Charan<sup>221</sup>, Pranab Chatterjee<sup>222</sup>, Vijay Kumar Chattu<sup>223</sup>, Bal Govind Chauhan<sup>224,225</sup>,
Ali Reza Chavshin<sup>226</sup>, Mohammad Chehrazi<sup>227,228</sup>, Tesfaye Yitna Chichiabellu<sup>229</sup>, Ken Lee Chin<sup>230</sup>,
Devasahayam J. Christopher<sup>231</sup>, Dinh-Toi Chu<sup>232</sup>, Flavia M. Cicuttini<sup>233</sup>, Michael L. Collison<sup>1</sup>,
Michael A. Cork<sup>1</sup>, Natalie Cormier<sup>1</sup>, Paolo Angelo Cortesi<sup>234</sup>, Vera M. Costa<sup>213</sup>,
Abel Fekadu Fekadu Dadi<sup>235,236</sup>, Baye Dagnew<sup>237</sup>, Saad M. A. Dahlawi<sup>238</sup>, Giovanni Damiani<sup>239,240</sup>,
Amira Hamed Darwish<sup>241</sup>, Ahmad Daryani<sup>242</sup>, Jai K. Das<sup>243</sup>, Rajat Das Gupta<sup>48,244</sup>,
Claudio Dávila-Cervantes<sup>245</sup>, Nicole Davis Weaver<sup>1</sup>, Diego De Leo<sup>246</sup>, Jan-Walter De Neve<sup>151</sup>,
Feleke Mekonnen Demeke<sup>52</sup>, Asmamaw Bizuneh Demis<sup>247,248</sup>, Dereje Bayissa Demissie<sup>249,250</sup>,
Gebre Teklemariam Demoz<sup>251,252</sup>, Edgar Denova-Gutiérrez<sup>253</sup>, Kebede Deribe<sup>13,254</sup>,
Rupak Desai<sup>255</sup>, Beruk Berhanu Desalegn<sup>256</sup>, Assefa Desalew<sup>257</sup>, Aniruddha Deshpande<sup>1</sup>,
Sagnik Dey<sup>258</sup>, Samath Dhamminda Dharmaratne<sup>1,259</sup>, Preeti Dhillon<sup>260</sup>, Meghnath Dhimal<sup>261</sup>,
Govinda Prasad Dhungana<sup>262</sup>, Mostafa Dianati Nasab<sup>263</sup>, Daniel Diaz<sup>264,265</sup>,
Zahra Sadat Dibaji Forooshani<sup>266</sup>, Girmaye Deye Dinsa<sup>152,267</sup>, Isaac Oluwafemi Dipeolu<sup>36</sup>,
Shirin Djalalinia<sup>268</sup>, Hoa Thi Do<sup>269</sup>, Huyen Phuc Do<sup>270</sup>, Paul Narh Doku<sup>271</sup>, Fariba Dorostkar<sup>272</sup>,
Leila Doshmangir<sup>273</sup>, Manisha Dubey<sup>274</sup>, Bereket Duko Adema<sup>275,276</sup>, Susanna J. Dunachie<sup>277,278</sup>,
Bruce B. Duncan<sup>279</sup>, Andre R. Durães<sup>280,281</sup>, Lucas Earl<sup>1</sup>, Hamed Ebrahimzadeh Leylabadlo<sup>282</sup>,
Aziz Eftekhari<sup>283,284</sup>, Iman El Sayed<sup>285</sup>, Maysaa El Sayed Zaki<sup>286</sup>, Maha El Tantawi<sup>287</sup>, Iffat Elbarazi<sup>288</sup>,
```

```
Demelash Abewa Elemineh<sup>289</sup>, Shaimaa I. El-Jaafary<sup>8</sup>, Ziad El-Khatib<sup>290,291</sup>, Aisha Elsharkawy<sup>292</sup>,
Yasser Mohamed El-Sherbiny<sup>286,293</sup>, Igbal R. F. Elyazar<sup>294</sup>, Mohammad Hassan Emamian<sup>295</sup>,
Shymaa Enany<sup>296</sup>, Daniel Adane Endalew<sup>297</sup>, Melese Linger Endalifer<sup>298</sup>, Khalil Eskandari<sup>299,300</sup>,
Sharareh Eskandarieh<sup>301</sup>, Saman Esmaeilnejad<sup>302</sup>, Alireza Esteghamati<sup>39</sup>, Arash Etemadi<sup>303,304</sup>,
Atkilt Esaiyas Etisso<sup>305</sup>, Jessica Fanzo<sup>306,307</sup>, Mohammad Farahmand<sup>308</sup>, Anwar Faraj<sup>309</sup>,
Sajjad Farashi<sup>310</sup>, Mohammad Fareed<sup>311</sup>, Andrea Farioli<sup>312</sup>, Andre Faro<sup>313</sup>, Farshad Farzadfar<sup>119</sup>,
Hossein Farzam<sup>6</sup>, Syeda Sadia Fatima<sup>314</sup>, Nazir Fattahi<sup>75</sup>, Nelsensius Klau Fauk<sup>315,316</sup>,
Ali Akbar Fazaeli<sup>317</sup>, Netsanet Fentahun<sup>318</sup>, Tomas Y. Ferede<sup>319</sup>, Seyed-Mohammad Fereshtehnejad<sup>110,320</sup>,
Eduarda Fernandes<sup>321</sup>, João C. Fernandes<sup>322</sup>, Garumma Tolu Feyissa<sup>323,324</sup>, Irina Filip<sup>325,326</sup>,
Florian Fischer<sup>327</sup>, Carsten Flohr<sup>328</sup>, Nataliya A. Foigt<sup>329</sup>, Morenike Oluwatoyin Folayan<sup>330</sup>,
Artem Alekseevich Fomenkov<sup>331</sup>, Masoud Foroutan<sup>332</sup>, Jana Förster<sup>333</sup>, Joel Msafiri Francis<sup>334</sup>,
Takeshi Fukumoto<sup>335,336</sup>, Reta Tsegaye Gayesa<sup>337</sup>, Biniyam Sahiledengle Geberemariyam<sup>338</sup>,
Tsegaye Tewelde Gebrehiwot<sup>47</sup>, Hadush Gebremariam<sup>165</sup>, Kidane Tadesse Gebremariam<sup>339</sup>,
Ketema Bizuwork Bizuwork Gebremedhin<sup>340</sup>, Gebreamlak Gebremedhn Gebremeskel<sup>120,341</sup>,
Assefa Ayalew Ayalew Gebreslassie<sup>339</sup>, Gebretsadkan G. G. Gebretsadik<sup>165</sup>,
Getnet Azeze Gedefaw<sup>86,342</sup>, Yilma Chisha Dea Geramo<sup>164</sup>, Hailay Abrha Gesesew<sup>47,315</sup>,
Birhanu Geta<sup>343</sup>, Agegnehu Bante Getenet<sup>344</sup>, Kebede Embaye Gezae<sup>345</sup>, Fatemeh Ghaffarifar<sup>346</sup>,
Mansour Ghafourifard<sup>347</sup>, Alireza Ghajar<sup>39,348</sup>, Mahsa Ghajarzadeh<sup>349</sup>, Ahmad Ghashghaee<sup>350</sup>,
Hesam Ghiasvand<sup>351</sup>, Asadollah Gholamian<sup>352,353</sup>, Syed Amir Gilani<sup>354,355</sup>, Tiffany K. Gill<sup>356</sup>,
Ibrahim Abdelmageed Ginawi<sup>357</sup>, Srinivas Goli<sup>225,358</sup>, Nelson G. M. Gomes<sup>321,359</sup>,
Sameer Vali Gopalani<sup>360,361</sup>, Houman Goudarzi<sup>362,363</sup>, Alessandra C. Goulart<sup>364,365</sup>,
Arunkumar Govindakarnavar<sup>366</sup>, Ayman Grada<sup>367</sup>, Michal Grivna<sup>288</sup>, Rafael Alves Guimarães<sup>368</sup>,
Rashid Abdi Guled<sup>369</sup>, Yuming Guo<sup>233,370</sup>, Rahul Gupta<sup>371,372</sup>, Raieev Gupta<sup>373,374</sup>,
Nima Hafezi-Nejad<sup>375,376</sup>, Michael Tamene Haile<sup>377</sup>, Arvin Haj-Mirzaian<sup>378,379</sup>, Arya Haj-Mirzaian<sup>375,378</sup>,
Brian J. Hall<sup>380</sup>, Iman Halvaei<sup>381</sup>, Randah R. Hamadeh<sup>382</sup>, Yadollah Hamidi<sup>383</sup>,
Demelash Woldeyohannes Handiso<sup>338</sup>, Graeme J. Hankey<sup>384,385</sup>, Hamidreza Haririan<sup>386</sup>,
Ninuk Hariyani<sup>387,388</sup>, Ahmed I. Hasaballah<sup>389</sup>, Md. Mehedi Hasan<sup>390</sup>, Milad Hasankhani<sup>5</sup>,
Edris Hasanpoor<sup>391</sup>, Amir Hasanzadeh<sup>392,393</sup>, Maryam Hashemian<sup>394</sup>, Soheil Hassanipour<sup>395,396</sup>,
Hamid Yimam Hassen<sup>397,398</sup>, Rasmus Havmoeller<sup>399</sup>, Corinna Hawkes<sup>400</sup>, Khezar Havat<sup>401,402</sup>,
Desta Haftu Hayelom<sup>164</sup>, Behnam Heidari<sup>39</sup>, Reza Heidari-Soureshjani<sup>403</sup>, Delia Hendrie<sup>404</sup>,
Andualem Henok<sup>397</sup>, Nathaniel J. Henry<sup>1</sup>, Mario Herrero<sup>405</sup>, Claudiu Herteliu<sup>124</sup>,
Fatemeh Heydarpour<sup>406</sup>, Hagos D. de Hidru<sup>407</sup>, Chi Linh Hoang<sup>270</sup>, Hans W. Hoek<sup>408,409</sup>,
Michael K. Hole<sup>410</sup>, Ramesh Holla<sup>411</sup>, Gillian Hollerich<sup>1</sup>, Enayatollah Homaie Rad<sup>412,413</sup>,
Sung Hwi Hong<sup>414,415</sup>, Praveen Hoogar<sup>416</sup>, Masako Horino<sup>417</sup>, Naznin Hossain<sup>418,419</sup>, Mostafa Hosseini<sup>420</sup>,
Mehdi Hosseinzadeh<sup>421,422</sup>, Mihaela Hostiuc<sup>423,424</sup>, Sorin Hostiuc<sup>425,426</sup>, Mowafa Housseh<sup>427</sup>,
Mohamed Hsairi<sup>428</sup>, Guoqing Hu<sup>429</sup>, Tanvir M. Huda<sup>430,431</sup>, Ayesha Humayun<sup>432</sup>, Bing-Fang Hwang<sup>433</sup>,
Segun Emmanuel Ibitoye<sup>36</sup>, Olayinka Stephen Ilesanmi<sup>27</sup>, Milena D. Ilic<sup>434</sup>,
Mohammad Hasan Imani-Nasab<sup>435</sup>, Leeberk Raja Inbaraj<sup>436</sup>, Usman Igbal<sup>437</sup>,
Seyed Sina Naghibi Irvani<sup>438</sup>, Sheikh Mohammed Shariful Islam<sup>439,440</sup>, Chidozie C. D. Iwu<sup>441</sup>,
Chinwe Juliana Iwu<sup>442,443</sup>, Neda Izadi<sup>444</sup>, Jalil Jaafari<sup>445</sup>, Anelisa Jaca<sup>446,447</sup>, Farhad Jadidi-Niaragh<sup>448</sup>,
Nader Jafari Balalami<sup>449</sup>, Morteza Jafarinia<sup>450</sup>, Mohammad Ali Jahani<sup>113</sup>, Mihajlo Jakovljevic<sup>451</sup>,
Amir Jalali<sup>452</sup>, Farzad Jalilian<sup>453,454</sup>, Achala Upendra Jayatilleke<sup>455,456</sup>, Panniyammakal Jeemon<sup>457</sup>,
Fyezah Jehan<sup>458</sup>, Ensiyeh Jenabi<sup>459</sup>, Ravi Prakash Jha<sup>460</sup>, Vivekanand Jha<sup>461,462</sup>, John S. Ji<sup>463,464</sup>,
```

```
Peng Jia<sup>465</sup>, Oommen John<sup>462</sup>, Yetunde O. John-Akinola<sup>36</sup>, Kimberly B. Johnson<sup>1</sup>, Jost B. Jonas<sup>466,467</sup>,
Nitin Joseph<sup>468</sup>, Farahnaz Joukar<sup>395</sup>, Jacek Jerzy Jozwiak<sup>469</sup>, Suresh Banayya Jungari<sup>470</sup>,
Mikk Jürisson<sup>471</sup>, Ali Kabir<sup>472</sup>, Zubair Kabir<sup>473</sup>, Amaha Kahsay<sup>165</sup>, Molla Kahssay<sup>184</sup>, Hamed Kalani<sup>474</sup>,
Leila L. Kalankesh<sup>475</sup>, Rohollah Kalhor<sup>67,476</sup>, Zahra Kamiab<sup>477</sup>, Tanuj Kanchan<sup>478</sup>, Umesh Kapil<sup>479</sup>,
Neeti Kapoor<sup>137</sup>, Manoochehr Karami<sup>480</sup>, Behzad Karami Matin<sup>75</sup>, André Karch<sup>481</sup>, Mohd A. Karim<sup>163,431</sup>,
Surendra Karki<sup>56,482</sup>, Amir Kasaeian<sup>483,484</sup>, Gebremicheal Gebreslassie Kasahun<sup>251</sup>,
Habtamu Kebebe Kasaye<sup>337</sup>, Tesfaye Dessale Kassa<sup>485</sup>, Hagazi Gebremedhin Kassaye<sup>63</sup>,
Nicholas J. Kassebaum<sup>1,486</sup>, Ali Kazemi Karyani<sup>75,487</sup>, Andre Pascal Kengne<sup>488,489</sup>,
Daniel Bekele Ketema<sup>490</sup>, Yousef Saleh Khader<sup>491</sup>, Morteza Abdullatif Khafaie<sup>492</sup>,
Mojtaba Khaksarian<sup>493</sup>, Nauman Khalid<sup>494</sup>, Ibrahim A. Khalil<sup>3</sup>, Rovshan Khalilov<sup>495</sup>, Asad Khan<sup>496</sup>,
Ejaz Ahmad Khan<sup>497</sup>, Md Nuruzzaman Khan<sup>498,499</sup>, Mohammad Saud Khan<sup>500</sup>,
Muhammad Shahzeb Khan<sup>501,502</sup>, Khaled Khatab<sup>503,504</sup>, Amir Khater<sup>505</sup>, Mona M. Khater<sup>506</sup>,
Mahalqua Nazli Khatib<sup>507</sup>, Maryam Khayamzadeh<sup>508,509</sup>, Maryam Khazaei-Pool<sup>510</sup>,
Mohammad Khazaei<sup>133</sup>, Salman Khazaei<sup>480</sup>, Mohammad Taghi Khodayari<sup>511</sup>,
Mohammad Hossein Khosravi<sup>512</sup>, Roba Khundkar<sup>513</sup>, Ali Kiadaliri<sup>514</sup>, Neda Kianipour<sup>487</sup>,
Daniel N. Kiirithio<sup>515</sup>, Yun Jin Kim<sup>516</sup>, Ruth W. Kimokoti<sup>517</sup>, Adnan Kisa<sup>518</sup>, Sezer Kisa<sup>519</sup>, Tufa Kolola<sup>520</sup>,
Hamidreza Komaki<sup>521,522</sup>, Shivakumar K. M. Kondlahalli<sup>523</sup>, Ali Koolivand<sup>524</sup>, Parvaiz A. Koul<sup>525</sup>,
Ai Koyanagi<sup>526</sup>, Moritz U. G. Kraemer<sup>527,528</sup>, Kewal Krishan<sup>529</sup>, Kris J. Krohn<sup>1</sup>, Nuworza Kugbey<sup>530,531</sup>,
Manasi Kumar<sup>532,533</sup>, Pushpendra Kumar<sup>225</sup>, Vivek Kumar<sup>534</sup>, Om P. Kurmi<sup>535,536</sup>, Oluwatosin Kuti<sup>537</sup>,
Carlo La Vecchia<sup>538</sup>, Ben Lacey<sup>163,539</sup>, Deepesh P. Lad<sup>540</sup>, Aparna Lal<sup>182</sup>, Dharmesh Kumar Lal<sup>541</sup>,
Faris Hasan Lami<sup>542</sup>, Prabhat Lamichhane<sup>543</sup>, Justin J. Lang<sup>544</sup>, Van C. Lansingh<sup>545,546</sup>, Savita Lasrado<sup>547</sup>,
Georgy Lebedev<sup>548,549</sup>, Paul H. Lee<sup>550</sup>, Shaun Wen Huey Lee<sup>551,552</sup>, Mostafa Leili<sup>133</sup>, Ian D. Letourneau<sup>1</sup>,
Sonia Lewycka<sup>277,553</sup>, Shanshan Li<sup>233</sup>, Lee-Ling Lim<sup>554,555</sup>, Shai Linn<sup>556</sup>, Shiwei Liu<sup>557</sup>, Simin Liu<sup>558</sup>,
Rakesh Lodha<sup>559</sup>, Joshua Longbottom<sup>560</sup>, Jaifred Christian F. Lopez<sup>561,562</sup>, Stefan Lorkowski<sup>563,564</sup>,
Erlyn Rachelle King Macarayan<sup>565,566</sup>, Mohammed Madadin<sup>567</sup>, Hassan Magdy Abd El Razek<sup>568</sup>,
Muhammed Magdy Abd El Razek<sup>569</sup>, Dhaval P. Maghavani<sup>570</sup>, Phetole Walter Mahasha<sup>34</sup>,
Narayan Bahadur Mahotra<sup>571</sup>, Venkatesh Maled<sup>572,573</sup>, Afshin Maleki<sup>574</sup>, Shokofeh Maleki<sup>575</sup>,
Deborah Carvalho Malta<sup>576</sup>, Ali Manafi<sup>577</sup>, Farzad Manafi<sup>578</sup>, Navid Manafi<sup>579,580</sup>,
Narendar Dawanu Manohar<sup>581</sup>, Fariborz Mansour-Ghanaei<sup>395</sup>, Borhan Mansouri<sup>582</sup>,
Mohammad Ali Mansournia<sup>420</sup>, Chabila Christopher Mapoma<sup>583</sup>, Dadi Marami<sup>143</sup>, Laurie B. Marczak<sup>1</sup>,
Carlos Alberto Marrugo Arnedo<sup>584,585</sup>, Francisco Rogerlândio Martins-Melo<sup>586</sup>, Anthony Masaka<sup>587</sup>,
Benjamin Ballard Massenburg<sup>588</sup>, Pallab K. Maulik<sup>589,590</sup>, Benjamin K. Mayala<sup>1,591</sup>, Mohsen Mazidi<sup>592</sup>,
Man Mohan Mehndiratta<sup>593,594</sup>, Freshteh Mehri<sup>595</sup>, Kala M. Mehta<sup>596</sup>,
Wahengbam Bigyananda Meitei<sup>597</sup>, Fantahun Ayenew Mekonnen<sup>53</sup>, Teferi Mekonnen<sup>598</sup>,
Gebrekiros Gebremichael Meles<sup>164</sup>, Hagazi Gebre Meles<sup>599</sup>, Addisu Melese<sup>52</sup>, Walter Mendoza<sup>600</sup>,
Ritesh G. Menezes<sup>601</sup>, Meresa Berwo Mengesha<sup>602</sup>, George A. Mensah<sup>489,603</sup>, Tuomo J. Meretoja<sup>604,605</sup>,
Tomasz Miazgowski<sup>606</sup>, Neda Milevska Kostova<sup>607</sup>, Ted R. Miller<sup>404,608</sup>, Edward J. Mills<sup>609</sup>,
G. K. Mini<sup>457,610</sup>, Seyed Mostafa Mir<sup>611,612</sup>, Mohammad Miri<sup>613</sup>, Hamed Mirjalali<sup>614</sup>,
Erkin M. Mirrakhimov<sup>615,616</sup>, Hamed Mirzaei<sup>617</sup>, Maryam Mirzaei<sup>618</sup>, Roya Mirzaei<sup>619</sup>,
Mehdi Mirzaei-Alavijeh<sup>453,454</sup>, Prasanna Mithra<sup>468</sup>, Babak Moazen<sup>151</sup>, Efat Mohamadi<sup>620</sup>,
Amjad Mohamadi-Bolbanabad<sup>621</sup>, Karzan Abdulmuhsin Mohammad<sup>65,622</sup>, Yousef Mohammad<sup>623</sup>,
Dara K. Mohammad<sup>624,625</sup>, Aso Mohammad Darwesh<sup>626</sup>, Naser Mohammad Gholi Mezerji<sup>627</sup>,
Abdollah Mohammadian-Hafshejani<sup>628</sup>, Mousa Mohammadnia-Afrouzi<sup>629</sup>,
```

```
Milad Mohammadoo-Khorasani<sup>630</sup>, Reza Mohammadpourhodki<sup>631</sup>, Salahuddin Mohammed<sup>632,633</sup>,
Shafiu Mohammed<sup>151,634</sup>, Jemal Abdu Mohammed<sup>184</sup>, Ammas Siraj Mohammed<sup>635</sup>,
Farnam Mohebi<sup>119,636</sup>, Amin Mokari<sup>637</sup>, Ali H. Mokdad<sup>1,2</sup>, Julio Cesar Montañez<sup>638</sup>,
Pablo A. Montero-Zamora<sup>62,639</sup>, Yoshan Moodley<sup>640</sup>, Maryam Moossavi<sup>641</sup>, Ghobad Moradi<sup>621,642</sup>,
Masoud Moradi<sup>6,75</sup>, Yousef Moradi<sup>643</sup>, Mohammad Moradi-Joo<sup>644</sup>, Maziar Moradi-Lakeh<sup>114</sup>,
Farhad Moradpour<sup>621</sup>, Rahmatollah Moradzadeh<sup>76</sup>, Paula Moraga<sup>645</sup>, Shane Douglas Morrison<sup>646</sup>,
Abbas Mosapour<sup>611,647</sup>, Jonathan F. Mosser<sup>1</sup>, Simin Mouodi<sup>113</sup>, Amin Mousavi Khaneghah<sup>648</sup>,
Dariush Mozaffarian<sup>649</sup>, Ulrich Otto Mueller<sup>650,651</sup>, Christopher J. L. Murray<sup>1,2</sup>, G. V. S. Murthy<sup>652</sup>,
Kamarul Imran Musa<sup>653</sup>, Ghulam Mustafa<sup>654,655</sup>, Saravanan Muthupandian<sup>656</sup>, Behnam Nabavizadeh<sup>657</sup>,
Mehdi Naderi<sup>575</sup>, Girish N. Nadkarni<sup>658</sup>, Ahamarshan Javaraman Nagarajan<sup>659,660</sup>, Mohsen Naghavi<sup>1,2</sup>,
Aliya Naheed<sup>661</sup>, Gurudatta Naik<sup>662</sup>, Farid Najafi<sup>663</sup>, Jobert Richie Nansseu<sup>664,665</sup>,
K. M. Venkat Narayan<sup>169</sup>, Bruno Ramos Nascimento<sup>666</sup>, Vinod Nayak<sup>142</sup>, Javad Nazari<sup>667,668</sup>,
Duduzile Edith Ndwandwe<sup>34</sup>, Ionut Negoi<sup>423,669</sup>, Ruxandra Irina Negoi<sup>670,671</sup>, Josephine W. Ngunjiri<sup>672</sup>,
Cuong Tat Nguyen<sup>673</sup>, Huong Lan Thi Nguyen<sup>673</sup>, Dabere Nigatu<sup>162</sup>, Yesdhambel T. Nigatu<sup>674,675</sup>,
Rajan Nikbakhsh<sup>676,677</sup>, Dina Nur Anggraini Ningrum<sup>678,679</sup>, Chukwudi A. Nnaji<sup>34,680</sup>,
Vuong Minh Nong<sup>673</sup>, Jean Jacques Noubiap<sup>489</sup>, Christoph Nowak<sup>681</sup>, Bogdan Oancea<sup>682</sup>,
Richard Ofori-Asenso<sup>683,684</sup>, Onome Bright Oghenetega<sup>685</sup>, In-Hwan Oh<sup>686</sup>, Olanrewaju Oladimeji<sup>687,688</sup>,
Morteza Oladnabi<sup>689</sup>, Andrew T. Olagunju<sup>690,691</sup>, Tinuke O. Olagunju<sup>535</sup>,
Bolajoko Olubukunola Olusanya<sup>692</sup>, Jacob Olusegun Olusanya<sup>693</sup>, Mojisola Morenike Oluwasanu<sup>36</sup>,
Muktar Omer Omer<sup>694</sup>, Obinna E. Onwujekwe<sup>695</sup>, Kwaku Oppong Asante<sup>531,696</sup>, Eyal Oren<sup>697,698</sup>,
Orish Ebere Orisakwe<sup>699</sup>, Alberto Ortiz<sup>700,701</sup>, Osayomwanbo Osarenotor<sup>702</sup>,
Aaron E. Osgood-Zimmerman<sup>1</sup>, Mayowa Ojo Owolabi<sup>703</sup>, Mahesh P. A.<sup>704</sup>, Jagadish Rao Padubidri<sup>705</sup>,
Keyvan Pakshir<sup>706</sup>, Adrian Pana<sup>124,707</sup>, Songhomitra Panda-Jonas<sup>708</sup>, Hadi Parsian<sup>611</sup>, Tahereh Pashaei<sup>574</sup>,
Deepak Kumar Pasupula<sup>709</sup>, Sangram Kishor Patel<sup>710,711</sup>, Ashish Pathak<sup>712,713</sup>, Mona Pathak<sup>714</sup>,
Sanghamitra Pati<sup>715</sup>, Ajay Patle<sup>716,717</sup>, George C. Patton<sup>718,719</sup>, Kebreab Paulos<sup>720</sup>,
Hamidreza Pazoki Toroudi<sup>721</sup>, Veincent Christian Filipino Pepito<sup>722</sup>, Norberto Perico<sup>723</sup>,
William A. Petri<sup>724</sup>, Brandon V. Pickering<sup>1</sup>, David M. Pigott<sup>1,2</sup>, Majid Pirestani<sup>346</sup>, Bakhtiar Piroozi<sup>621</sup>,
Meghdad Pirsaheb<sup>75</sup>, Khem Narayan Pokhrel<sup>725</sup>, Maarten J. Postma<sup>726,727</sup>, Hadi Pourjafar<sup>728,729</sup>,
Farshad Pourmalek<sup>730</sup>, Reza Pourmirza Kalhori<sup>731</sup>, Akram Pourshams<sup>732</sup>, Hossein Poustchi<sup>732</sup>,
Sergio I. Prada<sup>733</sup>, Liliana Preotescu<sup>734,735</sup>, Dimas Ria Angga Pribadi<sup>736</sup>, Zahiruddin Quazi Syed<sup>175</sup>,
Mohammad Rabiee<sup>737</sup>, Navid Rabiee<sup>738</sup>, Amir Radfar<sup>739,740</sup>, Alireza Rafiei<sup>741,742</sup>, Fakher Rahim<sup>743,744</sup>,
Vafa Rahimi-Movaghar<sup>745</sup>, Muhammad Aziz Rahman<sup>746,747</sup>, Sajjad ur Rahman<sup>748,749</sup>,
Rajesh Kumar Rai<sup>750,751</sup>, Ali Rajabpour-Sanati<sup>752</sup>, Fatemeh Rajati<sup>75</sup>, Kiana Ramezanzadeh<sup>753</sup>,
Saleem Muhammad Rana<sup>754,755</sup>, Chhabi Lal Ranabhat<sup>756,757</sup>, Sowmya J. Rao<sup>758</sup>, Davide Rasella<sup>759,760</sup>,
Vahid Rashedi<sup>761</sup>, Prateek Rastogi<sup>705</sup>, Priya Rathi<sup>762</sup>, Salman Rawaf<sup>763,764</sup>, David Laith Rawaf<sup>765,766</sup>,
Lal Rawal<sup>767</sup>, Sarah E. Ray<sup>1</sup>, Giuseppe Remuzzi<sup>723</sup>, Vishnu Renjith<sup>768</sup>, Andre M. N. Renzaho<sup>769,770</sup>,
Serge Resnikoff<sup>771,772</sup>, Nima Rezaei<sup>19,773</sup>, Shahab Rezaeian<sup>6</sup>, Mohammad Sadegh Rezai<sup>774</sup>,
Aziz Rezapour<sup>69</sup>, Seyed Mohammad Riahi<sup>444,775</sup>, Ana Isabel Ribeiro<sup>776</sup>, Jennifer Rickard<sup>777,778</sup>,
Alina Rodriguez<sup>779,780</sup>, Leonardo Roever<sup>781</sup>, Elias Merdassa Roro<sup>782,783</sup>, Gholamreza Roshandel<sup>732,784</sup>,
Ali Rostami<sup>785</sup>, Enrico Rubagotti<sup>786,787</sup>, Anas M. Saad<sup>788</sup>, Seyedmohammad Saadatagah<sup>789</sup>,
Yogesh Damodar Sabde<sup>790</sup>, Siamak Sabour<sup>444</sup>, Ehsan Sadeghi<sup>75</sup>, Masoumeh Sadeghi<sup>791</sup>,
Saeed Safari<sup>792</sup>, Yahya Safari<sup>75</sup>, Hamid Safarpour<sup>793</sup>, Rajesh Sagar<sup>794</sup>, Amirhossein Sahebkar<sup>795,796</sup>,
Mohammad Ali Sahraian<sup>301</sup>, S. Mohammad Sajadi<sup>797</sup>, Mohammad Reza Salahshoor<sup>798</sup>, Nasir Salam<sup>799</sup>,
```

```
Farkhonde Salehi<sup>800</sup>, Saleh Salehi Zahabi<sup>801,802</sup>, Hosni Salem<sup>803</sup>, Marwa R. Rashad Salem<sup>804</sup>,
Yahya Salimi<sup>453,454,663</sup>, Hamideh Salimzadeh<sup>732</sup>, Hossein Samadi Kafil<sup>805</sup>, Evanson Zondani Sambala<sup>34</sup>,
Abdallah M. Samy<sup>806</sup>, Itamar S. Santos<sup>807</sup>, Bruno Piassi Sao Jose<sup>808</sup>,
Sivan Yegnanarayana Iyer Saraswathy<sup>809,810</sup>, Abdur Razzaque Sarker<sup>811</sup>, Benn Sartorius<sup>2,812</sup>,
Arash Sarveazad<sup>813</sup>, Brijesh Sathian<sup>814,815</sup>, Maheswar Satpathy<sup>816,817</sup>, Sonia Saxena<sup>154</sup>, Mehdi Sayyah<sup>39</sup>,
Alyssa N. Sbarra<sup>1</sup>, Megan F. Schipp<sup>1</sup>, Maria Inês Schmidt<sup>279</sup>, Aletta Elisabeth Schutte<sup>818,819</sup>,
David C. Schwebel<sup>820</sup>, Anbissa Muleta Senbeta<sup>821</sup>, Subramanian Senthilkumaran<sup>822</sup>,
Seyedmojtaba Seyedmousavi<sup>823</sup>, Faramarz Shaahmadi<sup>824</sup>, Omid Shafaat<sup>375</sup>, Saeed Shahabi<sup>825</sup>.
Masood Ali Shaikh<sup>826</sup>, Ali S. Shalash<sup>827</sup>, Mehran Shams-Beyranvand<sup>828</sup>, Amir Shamshirian<sup>829</sup>,
Morteza Shamsizadeh<sup>830</sup>, Mohammed Shannawaz<sup>831</sup>, Kiomars Sharafi<sup>75</sup>, Mehdi Sharif<sup>832,833</sup>,
Rajesh Sharma<sup>834</sup>, Hatem Samir Shehata<sup>8</sup>, Abbas Sheikhtaheri<sup>69,835</sup>, Kenji Shibuya<sup>836</sup>,
Wondimeneh Shibabaw Shiferaw<sup>131</sup>, Mika Shigematsu<sup>837</sup>, Jae II Shin<sup>838,839</sup>, Rahman Shiri<sup>840</sup>,
Reza Shirkoohi<sup>841,842</sup>, Ivy Shiue<sup>843</sup>, Kerem Shuval<sup>556</sup>, Soraya Siabani<sup>844,845</sup>, Tariq J. Siddiqi<sup>502</sup>,
Inga Dora Sigfusdottir<sup>846,847</sup>, Diego Augusto Santos Silva<sup>848</sup>, Biagio Simonetti<sup>849</sup>, Ambrish Singh<sup>850,851</sup>,
Pushpendra Singh<sup>852</sup>, Virendra Singh<sup>853</sup>, Jasvinder A. Singh<sup>854,855</sup>, Pankaj Kumar Singh<sup>856</sup>,
Dhirendra Narain Sinha<sup>857,858</sup>, Yitagesu Sintayehu<sup>859</sup>, Malede Mequanent M. Sisay<sup>53,860</sup>,
Amin Soheili<sup>861,862</sup>, Bija Soleymani<sup>406</sup>, Farzaneh Soltani<sup>863</sup>, Shahin Soltani<sup>864</sup>, Joan B. Soriano<sup>865,866</sup>,
Muluken Bekele Sorrie<sup>164</sup>, Sergey Soshnikov<sup>867,868</sup>, Ireneous N. Soyiri<sup>869,870</sup>, Adel Spotin<sup>871</sup>,
Chandrashekhar T. Sreeramareddy<sup>872</sup>, Rajni Kant Kant Srivastava<sup>873</sup>, Antonina Starodubova<sup>874,875</sup>,
Agus Sudaryanto<sup>876,877</sup>, Mu'awiyyah Babale Sufiyan<sup>878</sup>, Hafiz Ansar Rasul Suleria<sup>879</sup>, Gerhard Sulo<sup>880</sup>,
Bruno F. Sunguya<sup>881,882</sup>, Bryan L. Sykes<sup>883</sup>, Rafael Tabarés-Seisdedos<sup>884,885</sup>, Takahiro Tabuchi<sup>886</sup>,
Birkneh Tilahun Tadesse<sup>887,888</sup>, Amir Taherkhani<sup>889</sup>, Koku Sisay Tamirat<sup>53</sup>,
Segen Gebremeskel Tassew<sup>890</sup>, Nuno Taveira<sup>891,892</sup>, Berhane Fseha Teklehaimanot<sup>893</sup>,
Gebretsadkan Hintsa Tekulu<sup>894</sup>, Mohamad-Hani Temsah<sup>895,896</sup>, Abdullah Sulieman Terkawi<sup>897,898</sup>.
Zemenu Tadesse Tessema<sup>53</sup>, Nihal Thomas<sup>899</sup>, Mariya Vladimirovna Titova<sup>331,900</sup>,
Kenean Getaneh Tlaye<sup>247</sup>, Hamid Reza Tohidinik<sup>420,901</sup>, Marcello Tonelli<sup>902</sup>,
Marcos Roberto Tovani-Palone<sup>903</sup>, Eugenio Traini<sup>904</sup>, Khanh Bao Tran<sup>905,906</sup>, Manjari Tripathi<sup>907</sup>,
Riaz Uddin<sup>496,908</sup>, Irfan Ullah<sup>909,910</sup>, Bhaskaran Unnikrishnan<sup>468</sup>, Era Upadhyay<sup>911</sup>, Ushotanefe Useh<sup>912</sup>,
Muhammad Shariq Usman<sup>502</sup>, Olalekan A. Uthman<sup>913</sup>, Marco Vacante<sup>193</sup>, Masoud Vaezghasemi<sup>914</sup>,
Pascual R. Valdez<sup>915,916</sup>, John VanderHeide<sup>1</sup>, Elena Varavikova<sup>917</sup>, Santosh Varughese<sup>918</sup>,
Tommi Juhani Vasankari<sup>919</sup>, Yasser Vasseghian<sup>75</sup>, Yousef Veisani<sup>920</sup>, Srinivasaraghavan Venkatesh<sup>921</sup>,
Narayanaswamy Venketasubramanian<sup>922,923</sup>, Madhur Verma<sup>924</sup>, Simone Vidale<sup>925</sup>,
Francesco S. Violante<sup>312,926</sup>, Vasily Vlassov<sup>927</sup>, Sebastian Vollmer<sup>751,928</sup>, Rade Vukovic<sup>929,930</sup>,
Yasir Waheed<sup>931</sup>, Haidong Wang<sup>1,2</sup>, Yafeng Wang<sup>932</sup>, Yuan-Pang Wang<sup>214</sup>,
Girmay Teklay Weldesamuel<sup>120</sup>, Andrea Werdecker<sup>651,933</sup>, Taweewat Wiangkham<sup>934</sup>, Kirsten E. Wiens<sup>1</sup>,
Tissa Wijeratne<sup>935,936</sup>, Haileab Fekadu Wolde<sup>53</sup>, Dawit Zewdu Wondafrash<sup>937,938</sup>,
Tewodros Eshete Wonde<sup>490</sup>, Adam Belay Wondmieneh<sup>340,939</sup>, Ai-Min Wu<sup>940</sup>, Gelin Xu<sup>941</sup>,
Abbas Yadegar<sup>614</sup>, Ali Yadollahpour<sup>942</sup>, Seyed Hossein Yahyazadeh Jabbari<sup>943</sup>, Tomohide Yamada<sup>944</sup>,
Yuichiro Yano<sup>945</sup>, Sanni Yaya<sup>946</sup>, Vahid Yazdi-Feyzabadi<sup>947,948</sup>, Alex Yeshaneh<sup>949</sup>, Yigizie Yeshaw<sup>53</sup>,
Yordanos Gizachew Yeshitila<sup>344</sup>, Mekdes Tigistu Yilma<sup>782</sup>, Paul Yip<sup>950,951</sup>, Naohiro Yonemoto<sup>952</sup>,
Seok-Jun Yoon<sup>953</sup>, Yoosik Youm<sup>954</sup>, Mustafa Z. Younis<sup>955,956</sup>, Zabihollah Yousefi<sup>957,958</sup>,
Hebat-Allah Salah A. Yousof<sup>506</sup>, Chuanhua Yu<sup>932,959</sup>, Hasan Yusefzadeh<sup>68</sup>,
Telma Zahirian Moghadam<sup>69,960</sup>, Leila Zaki<sup>346</sup>, Sojib Bin Zaman<sup>431,961</sup>, Mohammad Zamani<sup>962</sup>,
```

Maryam Zamanian⁷⁶, Hamed Zandian^{960,963}, Hadi Zarafshan⁹⁶⁴, Nejimu Biza Zepro^{184,339}, Taddese Alemu Zerfu^{965,966}, Taye Abuhay Zewale⁹⁸, Yunquan Zhang^{967,968}, Zhi-Jiang Zhang⁹⁶⁹, Xiu-Ju Zhao⁹⁷⁰, Sanjay Zodpey¹²⁷, Kamiar Zomorodian⁷⁰⁶, Francis Bruno Zotor⁵³⁰, Ashkan Afshin^{1,2} and Simon I. Hay^{1,2} ⊠

Institute for Health Metrics and Evaluation, University of Washington, Seattle, WA, USA. 2Department of Health Metrics Sciences, School of Medicine, University of Washington, Seattle, WA, USA. ³Department of Global Health, University of Washington, Seattle, WA, USA. ⁴Department of Medicine, University of Washington, Seattle, WA, USA. 5School of Nutrition and Food Sciences, Tabriz University of Medical Sciences, Tabriz, Iran. 6Kermanshah University of Medical Sciences, Kermanshah, Iran. ⁷Advanced Diagnostic and Interventional Radiology Research Center, Tehran University of Medical Sciences, Tehran, Iran. 8Department of Neurology, Cairo University, Cairo, Egypt. 9Department of Parasitology and Mycology, Jahrom University of Medical Sciences, Jahrom, Iran. 10 The Institute of Pharmaceutical Sciences (TIPS), Toxicology and Diseases Group, Tehran University of Medical Sciences, Tehran, Iran. 11 Neuroscience Research Center, Isfahan University of Medical Sciences, Isfahan, Iran. 12 Department of Public Health, Ministry of Health, Riyadh, Saudi Arabia. 13 School of Public Health, Addis Ababa University, Addis Ababa, Ethiopia. 14 Public Health, Wachemo University, Hosanna, Ethiopia. 15 College of Medicine and Health Sciences, Hawassa University, Hawassa, Ethiopia. ¹⁶Biostatistics and Health Informatics, Madda Walabu University, Bale Robe, Ethiopia. 17Radiotherapy Center, Addis Ababa University, Addis Ababa, Ethiopia. 18LABMED, Karolinska University Hospital, Huddinge, Sweden. 19Research Center for Immunodeficiencies, Tehran University of Medical Sciences, Tehran, Iran. 20 Department of Pediatric Dentistry, Federal University of Minas Gerais, Belo Horizonte, Brazil. 21 Research Department, Philippine Institute for Development Studies, Quezon City, Philippines. 22 Cardiovascular Medicine, Ain Shams University, Abbasia, Egypt. 23Bénin Clinical Research Institute (IRCB), Cotonou, Benin. 24Department of Preventive Medicine, Dongguk University, Gyeongju, South Korea. ²⁵Department of Community Medicine, Kathmandu University, Devdaha, Nepal. ²⁶Hamadan University of Medical Sciences, Hamadan, Iran. 27 Department of Community Medicine, University of Ibadan, Nigeria. 28 Department of Community Medicine, University College Hospital, Ibadan, Ibadan, Nigeria. 29 Department of Sociology, Olabisi Onabanjo University, Ago-Iwoye, Nigeria. 30 School of Medicine, Cardiff University, Cardiff, UK. 31 College of Medicine, University of Ibadan, Ibadan, Nigeria. 32 Community Cardiovascular Research Unit, Elyon Heart Rehabilitation Center, Ibadan, Nigeria. 33 Department of Global Health, Stellenbosch University, Stellenbosch, South Africa. 34 Cochrane South Africa, South African Medical Research Council, Cape Town, South Africa. 35 School of Health, Ardabil University of Medical Science, Ardabil, Iran. 36 Department of Health Promotion and Education, University of Ibadan, Ibadan, Nigeria. 37 Social Behavioral Research Branch, National Institute of Health, Bethesda, MD, USA. 38Cancer Prevention and Control, Georgetown University, Washington, DC, USA. 39Endocrinology and Metabolism Research Center (EMRC), Tehran University of Medical Sciences, Tehran, Iran. 40 Epidemiology, Qom University of Medical Sciences, Qom, Iran. 41 Research Area for Informatics and Big Data, CSIR Institute of Genomics and Integrative Biology, Delhi, India. 42Department of Internal Medicine, Baylor College of Medicine, Houston, TX, USA. ⁴³Department of Epidemiology and Health Statistics, School of Public Health, Southeast University Nanjing, Nanjing, China. ⁴⁴Microbiology Department, Hazara University Mansehra, Mansehra, Pakistan. ⁴⁵Lincoln Medical School, Universities of Nottingham & Lincoln, Lincoln, UK. ⁴⁶School of Advanced Technologies in Medicine, Shahid Beheshti University of Medical Sciences, Tehran, Iran. ⁴⁷Department of Epidemiology, Jimma University, Jimma, Ethiopia. 48 James P Grant School of Public Health, BRAC University, Dhaka, Bangladesh. 49 Health Systems and Population Studies Division, International Centre for Diarrhoeal Disease Research, Bangladesh, Dhaka, Bangladesh. 50School of Community Health Sciences, University of Nevada, Reno, NV, USA. 51National Malaria Elimination Program, Federal Ministry of Health, Abuja, Nigeria. 52Department of Medical Laboratory Sciences, Bahir Dar University, Bahir Dar, Ethiopia, 53 Department of Epidemiology and Biostatistics, University of Gondar, Gondar, Ethiopia, 54 Department of Population Health Sciences, Duke University, Durham, NC, USA. 55 Duke Global Health Institute, Duke University, Durham, NC, USA. 56 School of Public Health and Community Medicine, University of New South Wales, Sydney, New South Wales, Australia. 57 John T. Milliken Department of Internal Medicine, Washington University in St. Louis, St Louis, MO, USA. 58 Clinical Epidemiology Center, VA Saint Louis Health Care System, Department of Veterans Affairs, St Louis, MO, USA. ⁵⁹Department of Medicine, Dalhousie University, Halifax, NS, Canada. ⁶⁰School of Health Sciences, Madda Walabu University, Bale Goba, Ethiopia. 61 Department of Health Information Management and Technology, Imam Abdulrahman Bin Faisal University, Dammam, Saudi Arabia. 62 Centre of Health System Research, National Institute of Public Health, Cuernavaca, Mexico. 63 Department of Pharmacy, Adigrat University, Adigrat, Ethiopia. 64 Medical Technical Institute, Erbil Polytechnic University, Erbil, Iraq. 65 Ishik University, Erbil, Iraq. 66 Department of Biotechnology, Quaid-i-Azam University Islamabad, Islamabad, Pakistan. ⁶⁷Social Determinants of Health Research Center, Qazvin University of Medical Sciences, Qazvin, Iran. ⁶⁸Department of Health Care Management and Economics, Urmia University of Medical Science, Urmia, Iran. 69 Health Management and Economics Research Center, Iran University of Medical Sciences, Tehran, Iran. 71 Department, Iran University of Medical Sciences, Tehran, Iran. 71 Department of Microbiology, Kerman University of Medical Sciences, Kerman, Iran. 72Department of Microbiology, Hormozgan University of Medical Sciences, Bandar Abbas, Iran. 73Department of Health Policy and Management, Kuwait University, Safat, Kuwait. 74International Centre for Casemix and Clinical Coding, National University of Malaysia, Bandar Tun Razak, Malaysia. 75 Research Center for Environmental Determinants of Health (RCEDH), Kermanshah University of Medical Sciences, Kermanshah, Iran. ⁷⁶Department of Epidemiology, Arak University of Medical Sciences, Arak, Iran. ⁷⁷Medical Research Center, Jazan University, Jazan, Saudi Arabia. 78Department of Medical Parasitology, Sana'a University, Sana'a, Yemen. 79Department of Family and Community Medicine, King Abdulaziz University, Jeddah, Saudi Arabia. 80King Saud University, Riyadh, Saudi Arabia. 81Research Group in Health Economics, University of Cartagena, Cartagena, Colombia. 82Research Group in Hospital Management and Health Policies, University of the Coast, Barranquilla, Colombia. 83 Departamento de Ciencias Económicas, Universidad de la Costa, Barranquilla, Colombia. 84 Observatorio Nacional de Salud, National Institute of Health, Bogotá, Colombia. 85 Sansom Institute, South Australian Health and Medical Research Institute, Adelaide, South Australia, Australia. 86 Bahir Dar University, Bahir Dar, Ethiopia. 87 Biomedical Science, University of Cape Coast, Cape Coast, Ghana. 88 Health Services Management Department, Arak University of Medical Sciences, Arak, Iran. 89 Health Services Management, Isfahan University of Medical Sciences, Isfahan, Iran. 90Department of Radiology, Kermanshah University of Medical Sciences, Kermanshah, Iran. 91Department of Epidemiology and Biostatistics, University of the Philippines Manila, Manila, Philippines. 92 Online Programs for Applied Learning, Johns Hopkins University, Baltimore, MD, USA. 93 Mansoura University, Mansoura, Egypt. 94Carol Davila University of Medicine and Pharmacy, Bucharest, Romania. 95Research Center for Evidence Based Medicine-Health Management and Safety Promotion Research Institute, Tabriz University of Medical Sciences, Tabriz, Iran. 96 Razi Vaccine and Serum Research Institute, Agricultural Research Education and Extension Organization (AREEO), Tehran, Iran. 97 Department of Epidemiology and Biostatistics, Health Promotion Research Center, Zahedan, Iran. 98 Department of Epidemiology and Biostatistics, Bahir Dar University, Bahir Dar, Ethiopia. 99 Department of Health Policy and Administration, University of the Philippines Manila, Manila, Philippines. 100 Department of Applied Social Sciences, Hong Kong Polytechnic University, Hong Kong, China. 101 Department of Agribusiness, Universitas Sebelas Maret, Surakarta, Indonesia. 102 Department of Parasitology, Mazandaran University of Medical Sciences, Sari, Iran. 103 Department of Microbiology and Immunology, Iranshahr University of Medical Sciences, Iranshahr, Iran. 104 Department of Pathology, Al-Imam Mohammad Ibn Saud Islamic University, Riyadh, Saudi Arabia. 105 Department of Sociology and Social Work, Kwame Nkrumah

University of Science and Technology, Kumasi, Ghana. 106Center for International Health, Ludwig Maximilians University, Munich, Germany. 107Social Determinants of Health Research Center, Birjand University of Medical Sciences, Birjand, Iran. 108 Department of Health Promotion and Education, Tehran University of Medical Sciences, Tehran, Iran. 109 School of Health Sciences, Birmingham City University, Birmingham, UK. 110 Department of Neurobiology, Karolinska Institutet, Stockholm, Sweden. 111School of Health and Social Studies, Dalarna University, Falun, Sweden. 112School of Nursing and Midwife, Babol University of Medical Sciences, Babol, Iran. 113 Babol University of Medical Sciences, Babol, Iran. 114 Preventive Medicine and Public Health Research Center, Iran University of Medical Sciences, Tehran, Iran. 115 Neurology, Shiraz University of Medical Sciences, Shiraz, Iran. 116 Prevention of Metabolic Disorders Research Center, Shahid Beheshti University of Medical Sciences, Tehran, Iran. 117 Department of Microbiology, Hamedan University of Medical Sciences, Hamedan, Iran. 118 Department of Clinical Chemistry, University of Gondar, Gondar, Ethiopia. 119 Non-Communicable Diseases Research Center, Tehran University of Medical Sciences, Tehran, Iran. 120 Department of Nursing, Aksum University, Aksum, Ethiopia. 121 Department of Health System and Health Economics, Bahir Dar University, Bahir Dar City, Ethiopia. 122 School of Nursing, , University of Nottingham, Amman, Jordan. 123 School of Business, University of Leicester, Leicester, UK. 124 Department of Statistics and Econometrics, Bucharest University of Economic Studies, Bucharest, Romania. 125 Bénin Clinical Research Institute (IRCB), Abomey-Calavi, Benin. 126Contrôle des Maladies Infectieuses, Laboratory of Studies and Research-Action in Health, Porto Novo, Benin. 127 Indian Institute of Public Health, Public Health Foundation of India, Gurugram, India. 128 The Judith Lumley Centre, La Trobe University, Melbourne, Victoria, Australia. 129 General Office for Research and Technological Transfer, Peruvian National Institute of Health, Lima, Peru. 130 Department of Health Policy Planning and Management, University of Health and Allied Sciences, Ho, Ghana. 131 Department of Nursing, Debre Berhan University, Debre Berhan, Ethiopia. ¹³²Cellular and Molecular Biology Research Center, Babol University of Medical Sciences, Babol, Iran. ¹³³Department of Environmental Health Engineering, Hamadan University of Medical Sciences, Hamadan, Iran. 134 Department of Reproductive Health, University of Gondar, Gondar, Ethiopia. 135 Public Health Risk Sciences Division, Public Health Agency of Canada, Toronto, Ontario, Canada. 136 Department of Nutritional Sciences, University of Toronto, Toronto, Ontario, Canada. 137 Department of Forensic Science, Government Institute of Forensic Science, Nagpur, India. 138 Healthcare Management Department, Shiraz University of Medical Sciences, Shiraz, Iran. 139 Biochemistry Unit, Universiti Sultan Zainal Abidin, Kuala Terengganu, Malaysia. ¹⁴⁰Biomedicine Department, Universiti Sultan Zainal Abidin Gongbedak, Kuala Terengganu, Malaysia. ¹⁴¹Health Policy and Management Department, Tehran University of Medical Sciences, Tehran, Iran. 142 Department of Forensic Medicine and Toxicology, , Manipal Academy of Higher Education, Manipal, India. 143 Department of Medical Laboratory Science, Haramaya University, Harar, Ethiopia. 144 School of Public Health, Haramaya University, Harar, Ethiopia. ¹⁴⁵Department of Hypertension, Medical University of Lodz, Lodz, Poland. ¹⁴⁶Polish Mothers' Memorial Hospital Research Institute, Lodz, Poland. 147 Department of Noncommunicable Diseases, Bangladesh University of Health Sciences (BUHS), Dhaka, Bangladesh. 148 Department of Animal Pathology and Epidemiology, Razi Vaccine and Serum Research Institute, Karaj, Iran. 149 Department of Neurosciences, Costa Rican Department of Social Security, San Jose, Costa Rica. 150 School of Medicine, University of Costa Rica, San Pedro, Costa Rica. 151 Heidelberg Institute of Global Health (HIGH), Heidelberg University, Heidelberg, Germany. 152T.H. Chan School of Public Health, Harvard University, Boston, MA, USA. 153University of Aden, Aden, Yemen. 154School of Public Health, Imperial College London, London, UK. 155 Health Human Resources Research Center, Shiraz University of Medical Sciences, Shiraz, Iran. 156Department of Applied Human Nutrition, Bahir Dar University, Bahir Dar, Ethiopia. 157University of Gondar, Gondar, Ethiopia. 158Department of Community Medicine, Gandhi Medical College Bhopal, Bhopal, India. 159 Jazan University, Jazan, Saudi Arabia. 160 Social Determinants of Health Research Center, Lorestan University of Medical Sciences, Khorramabad, Iran. 161 Department of Epidemiology and Biostatistics, Lorestan University of Medical Sciences, Khorramabad, Iran. 162 Department of Reproductive Health and Population Studies, Bahir Dar University, Bahir Dar, Ethiopia. 163 Nuffield Department of Population Health, University of Oxford, Oxford, UK. 164 Department of Public Health, Arba Minch University, Arba Minch, Ethiopia. 165Department of Nutrition and Dietetics, Mekelle University, Mekelle, Ethiopia. 166Adigrat University, Adigrat, Ethiopia. 167School of Public Health, Wolaita Sodo University, Addis Ababa, Ethiopia. 168 Department of Medicine, Medical College of Georgia at Augusta University, Augusta, GA, USA. 169 Hubert Department of Global Health, Emory University, Atlanta, GA, USA. 170 Department of Global Health, University of South Florida, Tampa, FL, USA. 171Department of Health Information Management, Manipal Academy of Higher Education, Manipal, Manipal, India. 172School of Public Health, University of Adelaide, Adelaide, South Australia, Australia. 173 Public Health Research Laboratory, Institute of Medicine, Tribhuvan University, Kathmandu, Nepal. 174Department of Community Medicine and Family Medicine, All India Institute of Medical Sciences, Jodhpur, India. 175Department of Community Medicine, Datta Meghe Institute of Medical Sciences, Deemed University, Wardha, India. 176 Department of Statistical and Computational Genomics, National Institute of Biomedical Genomics, Kalyani, India. 177 Department of Statistics, University of Calcutta, Kolkata, India. 178 Social Determinants of Health Research Center, Babol University of Medical Sciences, Babol, Iran. 179 Istituto di Ricerche Farmacologiche Mario Negri IRCCS, Ranica, Italy. 180 Health Economics & Outcomes Research, Creativ-Ceutical (Huntsworth Health), London, UK. 181 Woldia University, Woldia, Ethiopia. 182 National Centre for Epidemiology and Population Health, Australian National University, Canberra, Australian Capital Territory, Australia. 183 Department of Clinical Pharmacy and Pharmacology, University of Dhaka, Dhaka, Bangladesh. 184Department of Public Health, Samara University, Samara, Ethiopia. 185Debretabor University, Addis Ababa University, Debretabor, Ethiopia. 186 Department of Pediatrics and Child Health Nursing, Bahir Dar University, Bahir Dar, Ethiopia. 187 Transport and Road Safety (TARS) Research Center, , University of New South Wales, Sydney, New South Wales, Australia. 188 School of Health Sciences, Swinburne University of Technology, Melbourne, Victoria, Australia. 189 Department of Nutrition, Saint Paul's Hospital Millennium Medical College, Addis Ababa, Ethiopia. 190 Department of Veterinary Medicine, Islamic Azad University, Kermanshah, Iran. 191 Department of Biomedical Sciences, Nazarbayev University, Nur-Sultan City, Kazakhstan. 192 Department of Internal Medicine, Manipal Academy of Higher Education, Mangalore, India. 193 Department of General Surgery and Medical-Surgical Specialties, University of Catania, Catania, Italy. 194School of Medicine, Hamadan University of Medical Sciences, Hamadan, Iran. 195 Department of Infectious Disease Epidemiology, London School of Hygiene & Tropical Medicine, London, UK. 196 University of Genoa, Genoa, Italy. 197Division of Hematology and Oncology, Georgetown University, Washington, DC, USA. 198Epidemiology and Evidence Based Medicine, I.M. Sechenov First Moscow State Medical University, Moscow, Russia. 199 Gorgas Memorial Institute for Health Studies, Panama City, Panama. 200 Department of Research, Golden Community, Kathmandu, Nepal. 201 Department of Community Medicine, Employees' State Insurance Model Hospital, Bangalore, India. ²⁰²Department for Health Care Management, Technical University of Berlin, Berlin, Germany. ²⁰³School of Public Health and Health Systems, University of Waterloo, Waterloo, Ontario, Canada. 204 Al Shifa School of Public Health, Al Shifa Trust Eye Hospital, Rawalpindi, Pakistan. 205 Internal Medicine Department, Hospital Italiano de Buenos Aires, Ciudad Autónoma de Buenos Aires, Buenos Aires, Argentina. 206 Comisión Directiva, Argentine Society of Medicine, Ciudad Autónoma de Buenos Aires, Buenos Aires, Argentina. 207 National Institute of Public Health, Cuernavaca, Mexico. 208 Department of Disease Control, London School of Hygiene & Tropical Medicine, London, UK. 209 Centre for Population Health Sciences, Nanyang Technological University, Singapore, Singapore. 210 Global eHealth Unit, Imperial College London, London, UK. 211 Department of Population and Health, Metropolitan Autonomous University, Mexico City, Mexico. 212 Department of Medical Epidemiology and Biostatistics, Karolinska Institutet, Stockholm, Sweden. 213 Research Unit on Applied Molecular Biosciences (UCIBIO), University of Porto, Porto, Portugal. 214 Department of Psychiatry, University of São Paulo, São Paulo, Brazil. ²¹⁵Colombian National Health Observatory, National Institute of Health, Bogota, Colombia. ²¹⁶Epidemiology and Public Health Evaluation Group, National University of Colombia, Bogota, Colombia. 217 Mary MacKillop Institute for Health Research, Australian Catholic University, Melbourne, Victoria, Australia. ²¹⁸School of Public Health, University of Hong Kong, Hong Kong, China. ²¹⁹Health, Nutrition and Population, World Bank, Lusaka, Zambia. ²²⁰Institute for Global Health, Heidelberg University, Heidelberg, Germany. 221Department of Pharmacology, All India Institute of Medical Sciences, Jodhpur, India. 222Division of Epidemiology, National Institute of Cholera and Enteric Diseases, Kolkata, India. 223Department of Medicine, University of Toronto, Toronto,

Ontario, Canada. 224 Population Research Centre, Gokhale Institute of Politics and Economics, Pune, India. 225 International Institute for Population Sciences, Mumbai, India. 226 Department of Medical Entomology and Vector Control, Urmia University of Medical Science, Urmia, Iran. 227 Department of Biostatistics and Epidemiology, Babol University of Medical Sciences, Babol, Iran. 228 Epidemiology Research Center, Royan Institute, Tehran, Iran. 229 Department of Nursing, Wolaita Sodo University, Sodo, Ethiopia. 230 Department of Epidemiology and Preventive Medicine, Monash University, Melbourne, Victoria, Australia. 231 Department of Pulmonary Medicine, Christian Medical College and Hospital (CMC), Vellore, India. 232 Hanoi National University of Education, Hanoi, Vietnam. 233 School of Public Health and Preventive Medicine, Monash University, Melbourne, Victoria, Australia. 234 School of Medicine and Surgery, University of Milan Bicocca, Monza, Italy. 235 Institute of Public Health, University of Gondar, Ethiopia. 236 Discipline of Public Health, Flinders University, Adelaide, South Australia, Australia. 237 Department of Human Physiology, University of Gondar, Ethiopia. 238 Department of Environmental Health, Imam Abdulrahman Bin Faisal University, Dammam, Saudi Arabia. 239 Department of Dermatology, Case Western Reserve University, Cleveland, OH, USA. 240 Department of Dermatology, University of Milan, Milan, Italy. 241 Department of Pediatrics, Tanta University, Tanta, Egypt. 242 Toxoplasmosis Research Center, Mazandaran University of Medical Sciences, Sari, Iran. 243 Division of Women and Child Health, Aga Khan University, Karachi, Pakistan. 244 Department of Epidemiology and Biostatistics, Arnold School of Public Health, University of South Carolina, Columbia, SC, USA. 245 Population and Development, Facultad Latinoamericana de Ciencias Sociales Mexico, Mexico City, Mexico. 246 Australian Institute for Suicide Research and Prevention, Griffith University, Mount Gravatt, Queensland, Australia. 247Department of Nursing, Woldia University, Woldia, Ethiopia. ²⁴⁸Department of Nursing, Jimma University, Jimma, Ethiopia. ²⁴⁹Department of Neonatal Nursing, St. Paul's Hospital Millennium Medical College, Addis Ababa, Ethiopia. 250 Ambo University, Ambo, Ethiopia. 251 School of Pharmacy, Aksum University, Aksum, Ethiopia. 252 Addis Ababa University, Addis Ababa, Ethiopia. 253 Center for Nutrition and Health Research, National Institute of Public Health, Cuernavaca, Mexico. 254 Department of Global Health and Infection, Brighton and Sussex Medical School, Brighton, UK. 255 Division of Cardiology, Atlanta Veterans Affairs Medical Center, Decatur, GA, USA. ²⁵⁶School of Nutrition, Food Science and Technology, Hawassa University, Hawassa, Ethiopia. ²⁵⁷School of Nursing and Midwifery, Haramaya University, Harar, Ethiopia. ²⁵⁸Centre for Atmospheric Sciences, Indian Institute of Technology Delhi, New Delhi, India. ²⁵⁹Department of Community Medicine, University of Peradeniya, Peradeniya, Sri Lanka. 260 Mathematical Demography and Statistics, International Institute for Population Sciences, Mumbai, India. ²⁶¹Health Research Section, Nepal Health Research Council, Kathmandu, Nepal, ²⁶²Department of Microbiology, Far Western University, Mahendranagar, Nepal. 263 Department of Epidemiology, Shiraz University of Medical Sciences, Shiraz, Iran. 264 Center of Complexity Sciences, National Autonomous University of Mexico, Mexico City, Mexico. 265 Facultad de Medicina Veterinaria y Zootecnia, Autonomous University of Sinaloa, Culiacan, Mexico. ²⁶⁶Department of Nursing, Bank Melli, Tehran, Iran. ²⁶⁷Fenot Project, Harvard University, Addis Ababa, Ethiopia. ²⁶⁸Ministry of Health and Medical Education, Tehran, Iran. 269 Center of Excellence in Public Health Nutrition, Nguyen Tat Thanh University, Ho Chi Minh, Vietnam. 270 Center of Excellence in Behavioral Medicine, Nguyen Tat Thanh University, Ho Chi Minh City, Vietnam. 271School of Nursing and Midwifery, University of Cape Coast, Cape Coast, Ghana. 272 Iran University of Medical Sciences, Tehran, Iran. 273 Department of Health Policy and Economy, Tabriz University of Medical Sciences, Tabriz, Iran. 274World Food Programme, New Delhi, India. 275Public Health Department, Hawassa University, Hawassa, Ethiopia. 276Curtin University, Perth, Western Australia, Australia. 277 Centre for Tropical Medicine and Global Health, University of Oxford, Oxford, UK. 278 Mahidol-Oxford Tropical Medicine Research Unit, Bangkok, Thailand. 279 Postgraduate Program in Epidemiology, Federal University of Rio Grande do Sul, Porto Alegre, Brazil. 280 School of Medicine, Federal University of Bahia, Salvador, Brazil. 281 Medicina Interna, Escola Bahiana de Medicina e Saúde Pública, Salvador, Brazil. 282 Department of Bacteriology and Virology, Tabriz University of Medical Sciences, Tabriz, Iran. 283 Department of Pharmacology and Toxicology, Maragheh University of Medical Sciences, Maragheh, Iran. ²⁸⁴Department of Pharmacology and Toxicology, Tabriz University of Medical Sciences, Tabriz, Iran. ²⁸⁵Biomedical Informatics and Medical Statistics, Alexandria University, Alexandria, Egypt. 286 Department of Clinical Pathology, Mansoura University, Mansoura, Egypt. ²⁸⁷Pediatric Dentistry and Dental Public Health, Alexandria University, Alexandria, Egypt. ²⁸⁸Institute of Public Health, United Arab Emirates University, Al Ain, United Arab Emirates. 289 Department of Statistics, Debre Markos University, Debre Markos, Ethiopia. 290 Department of Public Health Sciences, Karolinska Institutet, Stockholm, Sweden. 291World Health Programme, Université du Québec en Abitibi-Témiscamingue, Rouyn-Noranda, Quebec, Canada. ²⁹²Endemic Medicine and Hepatogastroentrology Department, Cairo University, Cairo, Egypt. ²⁹³Department of Biosciences, Nottingham Trent University, Nottingham, UK. 294Eijkman-Oxford Clinical Research Unit, Eijkman Institute for Molecular Biology, Jakarta, Indonesia. 295Ophthalmic Epidemiology Research Center, Shahroud University of Medical Sciences, Shahroud, Iran. 296 Department of Microbiology and Immunology, Suez Canal University, Ismailia, Egypt. 297 Department of Midwifery, Wolkite University, Wolkite, Ethiopia. 298 Department of Midwifery, Woldia University, Woldia, Ethiopia. ²⁹⁹Department of Medicinal Chemistry, Kerman University of Medical Sciences, Kerman, Iran. ³⁰⁰Pharmaceutics Research Center, Kerman University of Medical Sciences, Kerman, Iran. 301 Multiple Sclerosis Research Center, Tehran University of Medical Sciences, Tehran, Iran. 302 Department of Physiology, Tarbiat Modares University, Tehran, Iran. 303 Division of Cancer Epidemiology and Genetics, National Cancer Institute, Bethesda, MD, USA. 304 Tehran University of Medical Sciences, Tehran, Iran. 305Unit of Medical Physiology, Hawassa University, Hawassa, Ethiopia. 306Berman Institute of Bioethics, Johns Hopkins University, Baltimore, MD, USA. 307 Nutrition and Food Systems Division, Food and Agriculture Organization of the United Nations, Rome, Italy. 308School of Public Health, Tehran University of Medical Sciences, Tehran, Iran. 309Department of Political Science, University of Human Development, Sulaimaniyah, Iraq. 310 Deputy of Research and Technology, Hamadan University of Medical Sciences, Hamadan, Iran. 311 College of Medicine, Imam Mohammad Ibn Saud Islamic University, Riyadh, Saudi Arabia. 312 Department of Medical and Surgical Sciences, University of Bologna, Bologna, Italy. 313Department of Psychology, Federal University of Sergipe, Sao Cristovao, Brazil. 314Department of Biological and Biomedical Sciences, Aga Khan University, Karachi, Pakistan. 315 College of Medicine and Public Health, Flinders University, Adelaide, South Australia, Australia. 316 Institute of Resource Governance and Social Change, Kupang, Indonesia. 317 Social Determinants of Health Research Center, Hamadan University of Medical Sciences, Hamadan, Iran. 318 Department of Public Health Nutrition, Bahir Dar University, Bahir Dar, Ethiopia. 319 School of Nursing and Midwifery, Hawassa University, Hawassa, Ethiopia. 320 Division of Neurology, University of Ottawa, Ottawa, Ontario, Canada. 321 REQUIMTE/LAQV - Network of Chemistry and Technology, University of Porto, Porto, Portugal. 322 Center for Biotechnology and Fine Chemistry, Catholic University of Portugal, Porto, Portugal. 323 Department of Health Education & Behavioral Sciences, Jimma University, Jimma, Ethiopia. 324 Jimma University, Jimma, Ethiopia. 325 Psychiatry Department, Kaiser Permanente, Fontana, CA, USA. 326School of Health Sciences, A.T. Still University, Mesa, AZ, USA. 327Department of Population Medicine and Health Services Research, Bielefeld University, Bielefeld, Germany. 328 Unit for Population-Based Dermatology Research, King's College London, London, UK. 329 Institute of Gerontology, National Academy of Medical Sciences of Ukraine, Kyiv, Ukraine. 330 Department of Child Dental Health, Obafemi Awolowo University, Ile-Ife, Nigeria. 331 Timiryazev Institute of Plant Physiology (IPPRAS), Russian Academy of Sciences, Moscow, Russia. 332 Abadan School of Medical Sciences, Abadan University of Medical Sciences, Abadan, Iran. 333 Department of Research, Center for Population and Health, Wiesbaden, Germany. 334 Department of Family Medicine and Primary Care, University of the Witwatersrand, Johannesburg, South Africa. 335 Department of Dermatology, Kobe University, Kobe, Japan. 336Gene Expression & Regulation Program, The Wistar Institute, Philadelphia, PA, USA. 337School of Nursing and Midwifery, Wollega University, Nekemte, Ethiopia. 338 Public Health Department, Madda Walabu University, Bale-Robe, Ethiopia. 339 School of Public Health, Mekelle University, Mekelle, Ethiopia. 340 Department of Nursing and Midwifery, Addis Ababa University, Addis Ababa, Ethiopia. 341 Nursing Department, Mekelle University, Mekelle, Ethiopia. 342 Haramaya University, Dire Dawa, Ethiopia. 343 Pharmacy, Wollo University, Dessie, Ethiopia. 344 Department of Nursing, Arba Minch University, Arba Minch, Ethiopia. 345Department of Biostatistics, Mekelle University, Mekelle, Ethiopia. 346Department of Parasitology and Entomology, Tarbiat Modares University, Tehran, Iran. 347 Department of Medical Surgery, Tabriz University of Medical Sciences, Tabriz, Iran. 348 Department of Medicine,

Massachusetts General Hospital, Boston, MA, USA. 349 Neuroscience Institute, Academy of Medical Science, Tehran, Iran. 350 Department of Health Services Management, Iran University of Medical Sciences, Tehran, Iran. 351 Social Determinants of Health Research Center, University of Social Welfare and Rehabilitation Sciences, Tehran, Iran. 352 Science and Research Branch, Islamic Azad University, Tehran, Iran. 353 Young Researchers and Elite Club, Islamic Azad University, Rasht, Iran. 354University of Lahore, Lahore, Pakistan. 355Afro-Asian Institute, Lahore, Pakistan. 356Adelaide Medical School, University of Adelaide, Adelaide, South Australia, Australia. 357 Department of Family and Community Medicine, University of Hail, Hail, Saudi Arabia. 358 Center for the Study of Regional Development, Jawahar Lal Nehru University, New Delhi, India. 359 Department of Chemistry, University of Porto, Porto, Portugal. 360Department of Biostatistics and Epidemiology, University of Oklahoma, Oklahoma City, OK, USA. 361Department of Health and Social Affairs, Government of the Federated States of Micronesia, Palikir, Federated States of Micronesia. 362Department of Respiratory Medicine, Hokkaido University, Sapporo, Japan. 363 Center for Environmental and Health Sciences, Hokkaido University, Sapporo, Japan. 364 Center for Clinical and Epidemiological Research, University of São Paulo, Sao Paulo, Brazil. 365 Internal Medicine Department, University of São Paulo, São Paulo, Brazil. 366 Manipal Institute of Virology, Manipal Academy of Higher Education, Manipal, India. 367 Department of Dermatology, Boston University, Boston, MA, USA. 368 Instituto de Patologia Tropical e Saúde Pública, Federal University of Goiás, Goiânia, Brazil. 369 College of Medicine and Health Science, Jigjiga University, Jigjiga, Ethiopia. ³⁷⁰Department of Epidemiology and Biostatistics, Zhengzhou University, Zhengzhou, China. ³⁷¹March of Dimes, Arlington, VA, USA. ³⁷²School of Public Health, West Virginia University Morgantown, MV, USA. 373 Academics and Research Department, Rajasthan University of Health Sciences, Jaipur, India. 374Department of Medicine, Mahatma Gandhi University of Medical Sciences & Technology, Jaipur, India. 375Department of Radiology and Radiological Sciences, Johns Hopkins University, Baltimore, MD, USA. 376School of Medicine, Tehran University of Medical Sciences, Tehran, Iran. ³⁷⁷Department of Nursing, St. Paul's Hospital Millennium Medical College, Addis Ababa, Ethiopia. ³⁷⁸Department of Pharmacology, Tehran University of Medical Sciences, Tehran, Iran. 379 Obesity Research Center, Shahid Beheshti University of Medical Sciences, Tehran, Iran. 389 Global and Community Mental Health Research Group, University of Macau, Macao, China. 381 Department of Anatomical Sciences, Tarbiat Modares University, Tehran, Iran. 382Department of Family and Community Medicine, Arabian Gulf University, Manama, Bahrain. 383Department of Health Management and Economics, Hamadan University of Medical Sciences, Hamadan, Iran. 384 School of Medicine, University of Western Australia, Perth, Western Australia, Australia. 385 Neurology Department. Sir Charles Gairdner Hospital. Perth, Western Australia, Australia, 386 Tabriz University of Medical Sciences, Tabriz, Iran, 387Department of Dental Public Health, Universitas Airlangga Indonesia, Surabaya, Indonesia. 388Australian Research Centre for Population Oral Health, University of Adelaide, Adelaide, South Australia. 389Department of Zoology, Al-Azhar University, Cairo, Egypt. 390Institute for Social Science Research, The University of Queensland, Indooroopilly, Queensland, Australia. 391 Department of Healthcare Management, Maragheh University of Medical Sciences, Maragheh, Iran. 392 Department of Microbiology, Maragheh University of Medical Sciences, Maragheh, Iran. 393 Department of Microbiology, Tehran University of Medical Sciences, Tehran, Iran. 394 Department of Biology, Utica College, Utica, NY, USA. 395 Gastrointestinal and Liver Disease Research Center, Guilan University of Medical Sciences, Rasht, Iran. 396Guilan University of Medical Sciences, Rasht, Iran. 397Department of Public Health, Mizan-Tepi University, Tepi, Ethiopia. 398 Unit of Epidemiology and Social Medicine, University Hospital Antwerp, Wilrijk, Belgium. 399 Department of Clinical Sciences, Karolinska University Hospital, Stockholm, Sweden. 400 School of Health Sciences, City University of London, London, UK. 401 Institute of Pharmaceutical Sciences, University of Veterinary and Animal Sciences, Lahore, Pakistan. 402 Department of Pharmacy Administration and Clinical Pharmacy, Xian Jiaotong University, Xian, China. 403 Shahrekord University of Medical Sciences, Shahrekord, Iran. 404 School of Public Health, Curtin University, Perth, Western Australia, Australia. 405 Agriculture and Food, Commonwealth Scientific and Industrial Research Organisation, St. Lucia, Queensland, Australia. 406 Medical Biology Research Center, Kermanshah University of Medical Sciences, Kermanshah, Iran. 407 Department of Biostatistics and Epidemiology, Adigrat University, Adigrat, Ethiopia. 408 Department of Psychiatry, University Medical Center Groningen, Groningen, the Netherlands. 409 Department of Epidemiology, Columbia University, New York, NY, USA. 410 Department of Pediatrics, Dell Medical School, University of Texas Austin, Austin, TX, USA. 411 Kasturba Medical College, Manipal Academy of Higher Education, Manipal, India. 412 Guilan Road Trauma Research Center, Guilan University of Medical Sciences, Rasht, Iran. 413 Social Determinants of Health Research Center, Guilan University of Medical Sciences, Rasht, Iran. 414 Department of Pediatrics, Yonsei University, Seoul, South Korea. 415 Research Department, Electronic Medical Records for the Developing World, York, UK. 416 Transdisciplinary Centre for Qualitative Methods, Manipal Academy of Higher Education, Manipal, India. 417 Nevada Division of Public and Behavioral Health, Carson City, NV, USA. 418 Department of Pharmacology and Therapeutics, Dhaka Medical College, Dhaka, Bangladesh. 419 Department of Pharmacology, Bangladesh Industrial Gases Limited, Tangail, Bangladesh. 420 Department of Epidemiology and Biostatistics, Tehran University of Medical Sciences, Tehran, Iran. 421Department of Computer Engineering, Islamic Azad University, Tehran, Iran. 422Computer Science Department, University of Human Development, Sulaymaniyah, Iraq. 423Department of General Surgery, Carol Davila University of Medicine and Pharmacy, Bucharest, Romania. 424Department of Internal Medicine, Bucharest Emergency Hospital, Bucharest, Romania. 425Faculty of Dentistry, Department of Legal Medicine and Bioethics, Carol Davila University of Medicine and Pharmacy, Bucharest, Romania, 426Clinical Legal Medicine Department, National Institute of Legal Medicine, Bucharest, Romania. 427 Division of Information and Computing Technology, Hamad Bin Khalifa University, Doha, Qatar. 428 Medicine School of Tunis, Baab Saadoun, Tunisia. 429 Department of Epidemiology and Health Statistics, Central South University, Changsha, China. 430 School of Public Health, University of Sydney, Sydney, New South Wales, Australia. 431 Maternal and Child Health Division, International Centre for Diarrhoeal Disease Research, Dhaka, Bangladesh. 432Department of Public Health and Community Medicine, Shaikh Khalifa Bin Zayed Al-Nahyan Medical College at Shaikh Zayed Medical Complex, Lahore, Pakistan. 433 Department of Occupational Safety and Health, China Medical University, Taichung, Taiwan. 434 Department of Epidemiology, University of Kragujevac, Kragujevac, Serbia. 435 Department of Public Health, Lorestan University of Medical Sciences, Khorramabad, Iran. 436 Department of Family Medicine, Bangalore Baptist Hospital, Bangalore, India. 437 Global Health and Development Department, Taipei Medical University, Taipei City, Taiwan. 438Research Institute for Endocrine Sciences, Shahid Beheshti University of Medical Sciences, Tehran, Iran. 439Institute for Physical Activity and Nutrition, Deakin University, Burwood, Victoria, Australia. 440 Sydney Medical School, University of Sydney, Sydney, New South Wales, Australia. 441School of Health Systems and Public Health, University of Pretoria, Hatfield, South Africa. 442Cochrane Center, South African Medical Research Council, Parow Valley, South Africa. 443Health Systems and Public Health, Stellenbosch University, Cape Town, South Africa. 444Department of Epidemiology, Shahid Beheshti University of Medical Sciences, Tehran, Iran. 445 Department of Environmental Health Engineering, Guilan University of Medical Sciences, Rasht, Iran. 446 Medical Research Council South Africa, Cape Town, South Africa. 447 Centre for Evidence Based Health Care, Stellenbosch University, Cape Town, South Africa. 448Department of Immunology, Tabriz University of Medical Sciences, Tabriz, Iran. 449Department of Psychosis, Babol Noshirvani University of Technology, Babol, Iran. 450 Department of Immunology, Isfahan University of Medical Sciences, Isfahan, Iran. 451 Department for Health Care and Public Health, Sechenov First Moscow State Medical University, Moscow, Russia. 452 Department of Psychiatry, Kermanshah University of Medical Sciences, Kermanshah, Iran. 453 Social Development & Health Promotion Research Center, Kermanshah University of Medical Sciences, Kermanshah, Iran. 454Kermanshah University of Medical Sciences, Kermanshah, Iran. 455Institute of Medicine, University of Colombo, Colombo, Sri Lanka. 456University of Colombo, Colombo, Sri Lanka. 457Achutha Menon Centre for Health Science Studies, Sree Chitra Tirunal Institute for Medical Sciences and Technology, Trivandrum, India. 458 Department of Pediatrics & Child Health, Aga Khan University, Karachi, Pakistan. 459 Autism Spectrum Disorders Research Center, Hamadan University of Medical Sciences, Hamadan, Iran. 460 Department of Community Medicine, Banaras Hindu University, Varanasi, India. 461 Manipal Academy of Higher Education, Manipal, India. 462 The George Institute for Global Health, University of New South Wales, New Delhi, India. ⁴⁶³Environmental Research Center, Duke Kunshan University, Kunshan, China. ⁴⁶⁴Nicholas School of the Environment, Duke University, Durham, NC, USA.

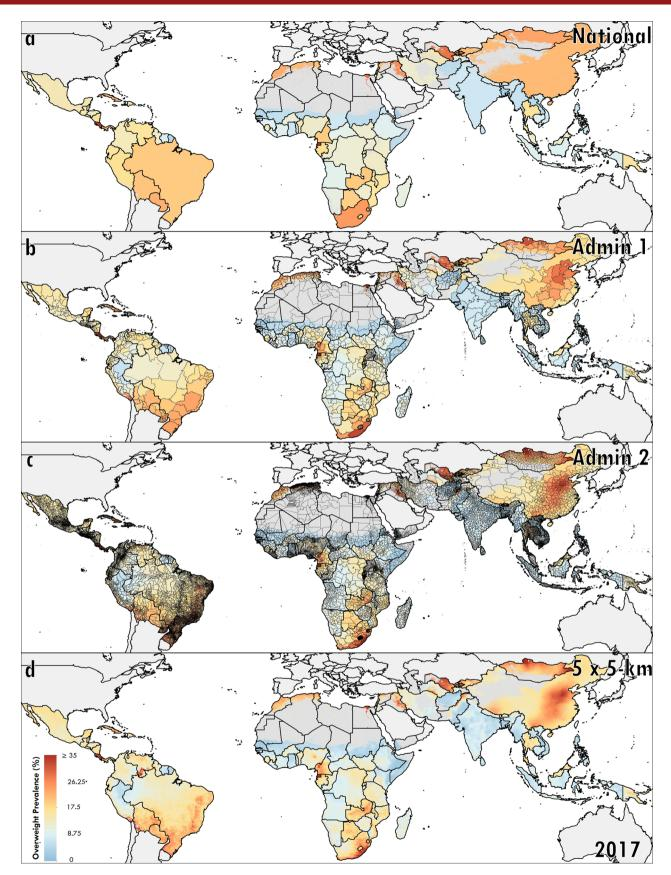
465 Department of Earth Observation Science, University of Twente, Enschede, the Netherlands. 466 Department of Ophthalmology, Heidelberg University, Mannheim, Germany. 467 Beijing Ophthalmology & Visual Science Key Laboratory, Beijing Tongren Hospital, Beijing, China. 468 Department of Community Medicine, Manipal Academy of Higher Education, Mangalore, India. 469 Department of Family Medicine and Public Health, University of Opole, Opole, Poland. 470 School of Health Sciences, Savitribai Phule Pune University, Pune, India. 471 Institute of Family Medicine and Public Health, University of Tartu, Tartu, Estonia. 472Minimally Invasive Surgery Research Center, Iran University of Medical Sciences, Tehran, Iran. 473School of Public Health, University College Cork, Cork, UK. 474 Infectious Diseases Research Center, Golestan University of Medical Sciences, Gorgan, Iran. 475 Department of Medical Informatics, Tabriz University of Medical Sciences, Tabriz, Iran. 476Health Services Management Department, School of Health Qazvin University of Medical Sciences Qazvin, Qazvin, Iran. 477 Community Medicine Department, Rafsanjan University of Medical Sciences, Iran, Rafsanjan, Iran. 478 Department of Forensic Medicine and Toxicology, All India Institute of Medical Sciences, Jodhpur, India. 479 All India Institute of Medical Sciences, New Delhi, India. 480 Department of Epidemiology, Hamadan University of Medical Sciences, Hamadan, Iran. 481 Institute for Epidemiology and Social Medicine, University of Münster, Münster, Germany. 482Research and Development, Australian Red Cross Blood Service, Sydney, New South Wales, Australia. 483Hematology-Oncology and Stem Cell Transplantation Research Center, Tehran University of Medical Sciences, Tehran, Iran. 484 Pars Advanced and Minimally Invasive Medical Manners Research Center, Iran University of Medical Sciences, Tehran, Iran. 485 Clinical Pharmacy Unit, Mekelle University, Mekelle, Ethiopia. 486 Department of Anesthesiology & Pain Medicine, University of Washington, Seattle, WA, USA. 487 Department of Public Health, Kermanshah University of Medical Sciences, Kermanshah, Iran. 488 Non-Communicable Diseases Research Unit, Medical Research Council South Africa, Cape Town, South Africa. 489 Department of Medicine, University of Cape Town, Cape Town, South Africa. 490 Department of Public Health, Debre Markos University, Debre Markos, Ethiopia. 491 Department of Public Health, Jordan University of Science and Technology, Irbid, Jordan. 492 Social Determinants of Health Research Center, Ahvaz Jundishapur University of Medical Sciences, Ahvaz, Iran. 493 Department of Physiology, Lorestan University of Medical Sciences, Khorramabad, Iran. 494School of Food and Agricultural Sciences, University of Management and Technology, Lahore, Pakistan. 495Department of Physiology, Baku State University, Baku, Azerbaijan. ⁴⁹⁶School of Health and Rehabilitation Sciences, The University of Queensland, Brisbane, Queensland, Australia. ⁴⁹⁷Epidemiology and Biostatistics Department, Health Services Academy, Islamabad, Pakistan. 498 Department of Population Sciences, Jatiya Kabi Kazi Nazrul Islam University, Mymensingh, Bangladesh, 499 Department of Public Health, University of Newcastle, Newcastle, New South Wales, Australia, 500 Department of Hospital Medicine, Miriam Hospital, Brown University, Providence, RI, USA. 501 Department of Internal Medicine, John H. Stroger, Jr. Hospital of Cook County, Chicago, IL, USA. 502 Department of Internal Medicine, Dow University of Health Sciences, Karachi, Pakistan. 503 Faculty of Health and Wellbeing, Sheffield Hallam University, Sheffield, UK. 504College of Arts and Sciences, Ohio University, Zanesville, OH, USA. 505 Internal Medicine and Gastroenterology Department, National Hepatology and Tropical Research Institute, Cairo, Egypt. 506 Department of Medical Parasitology, Cairo University, Cairo, Egypt. 507 Division of Evidence Synthesis, Datta Meghe Institute of Medical Sciences, Wardha, India. 508 Cancer Research Center, Shahid Beheshti University of Medical Sciences, Tehran, Iran. 509 Academy of Medical Science, Tehran, Iran. 510 Department of Public Health, Mazandaran University of Medical Sciences, Sari, Iran. 511 Department of Biostatistics, Shahid Beheshti University of Medical Sciences, Tehran, Iran. 512 Department of Neurosurgery, Iran University of Medical Sciences, Tehran, Iran. 513 Oxford University Global Surgery Group, University of Oxford, Oxford, UK. 514 Clinical Epidemiology Unit, Lund University, Lund, Sweden. 515 Research and Data Solutions, Synotech Consultant, Nairobi, Kenya. 516 School of Medicine, Xiamen University Malaysia, Sepang, Malaysia. 517 Department of Nutrition, Simmons University, Boston, MA, USA. 518 School of Health Sciences, Kristiania University College, Oslo, Norway. 519 Department of Nursing and Health Promotion, Oslo Metropolitan University, Oslo, Norway. 520 Department of Public Health, Ambo University, Ambo, Ethiopia. 521 Neurophysiology Research Center, Hamadan University of Medical Sciences, Hamadan, Iran. 522 Brain Engineering Research Center, Institute for Research in Fundamental Sciences, Tehran, Iran. 523 Department of Public Health Dentistry, Deemed University, Karad, India. 524 Department of Environmental Health Engineering, Arak University of Medical Sciences, Arak, Iran. 525 Department of Internal and Pulmonary Medicine, , Sheri Kashmir Institute of Medical Sciences, Srinagar, India. 526 CIBERSAM, San Juan de Dios Sanitary Park, Sant Boi de Llobregat, Spain. 527 Department of Zoology, University of Oxford, Oxford, UK. 528 Harvard Medical School, Harvard University, Boston, MA, USA. 529 Department of Anthropology, Panjab University, Chandigarh, India. 530 Department of Family and Community Health, University of Health and Allied Sciences, Ho, Ghana. 531 Department of Psychology and Health Promotion, University of KwaZulu-Natal, Durban, South Africa. 532 Department of Psychiatry, University of Nairobi, Nairobi, Kenya. 533 Division of Psychology and Language Sciences, University College London, London, UK. 534Department of Medicine Brigham and Women's Hospital, Harvard University, Boston, MA, USA. 535 Department of Pathology and Molecular Medicine, McMaster University, Hamilton, Ontario, Canada. 536 Institute of Occupational and Environmental Medicine, University of Birmingham, Birmingham, UK. 537 Health and Nutrition Section, United Nations Childrens' Fund (UNICEF), Accra, Ghana. 538 Clinical Medicine and Community Health, University of Milan, Milano, Italy. 539 National Institute for Health Research (NIHR), Oxford Biomedical Research Centre, Oxford, UK. 540 Department of Internal Medicine, Post Graduate Institute of Medical Education and Research, Chandigarh, India. 541 Public Health Foundation of India, Gurugram, India. 542 Department of Community and Family Medicine, University of Baghdad, Baghdad, Iraq. 543School of Medicine, Deakin University, Geelong, Victoria, Australia. 544Health Promotion and Chronic Disease Prevention Branch, Public Health Agency of Canada, Ottawa, Ontario, Canada. 545HelpMeSee, New York, NY, USA. 546International Relations, Mexican Institute of Ophthalmology, Queretaro, Mexico. 547Department of Otorhinolaryngology (ENT) & Head and Neck Surgery, Father Muller Medical College, Mangalore, India. 548Department of Information and Internet Technologies, I.M. Sechenov First Moscow State Medical University, Moscow, Russia. 549Federal Research Institute for Health Organization and Informatics of the Ministry of Health (FRIHOI), Moscow, Russia. 550 School of Nursing, Hong Kong Polytechnic University, Hong Kong, China. 551School of Pharmacy, Monash University, Bandar Sunway, Malaysia. 552School of Pharmacy, Taylor's University Lakeside Campus, Subang Jaya, Malaysia. 553 Oxford University Clinical Research Unit, Wellcome Trust Asia Programme, Hanoi, Vietnam. 554 Department of Medicine, University of Malaya, Kuala Lumpur, Malaysia. 555 Department of Medicine and Therapeutics, The Chinese University of Hong Kong, Hong Kong, China. 556School of Public Health, University of Haifa, Haifa, Israel. 557Centre for Chronic Disease Control, Beijing, China. 558Department of Epidemiology, Brown University, Providence, RI, USA. 559 Department of Paediatrics, All India Institute of Medical Sciences, New Delhi, India. 560 Vector Biology, Liverpool School of Tropical Medicine, Liverpool, UK. 561 Department of Nutrition, University of the Philippines Manila, Manila, Philippines. 562 Alliance for Improving Health Outcomes, Inc., Quezon City, Philippines. ⁵⁶³Institute of Nutrition, Friedrich Schiller University Jena, Jena, Germany. ⁵⁶⁴Competence Cluster for Nutrition and Cardiovascular Health (nutriCARD), Jena, Germany. 565 Ariadne Labs, Harvard University, Boston, MA, USA. 566 Development and Communication Studies, University of the Philippines Los Baños, Laguna, Philippines. 567 Pathology Department, Imam Abdulrahman Bin Faisal University, Dammam, Saudi Arabia. 568 Radiology Department, Mansoura University Hospital, Mansoura, Egypt. 569 Ophthalmology Department, Aswan Faculty of Medicine, Aswan, Egypt. ⁵⁷⁰Department of Internal Medicine, Grant Medical College & Sir J.J. Group of Hospitals, Mumbai, India. ⁵⁷¹Institute of Medicine, Tribhuvan University, Kathmandu, Nepal. 572Health Education and Research Department, SDM College of Medical Sciences & Hospital, Dharwad, India. ⁵⁷³Health University, Rajiv Gandhi University of Health Sciences, Bangalore, India. ⁵⁷⁴Environmental Health Research Center, Kurdistan University of Medical Sciences, Sanandaj, Iran. 575Clinical Research Development Center, Kermanshah University of Medical Sciences, Kermanshah, Iran. 576Department of Maternal and Child Nursing and Public Health, Federal University of Minas Gerais, Belo Horizonte, Brazil. 577Plastic Surgery Department, Iran University of Medical Sciences, Tehran, Iran. ⁵⁷⁸Joint Centre for Bioethics, University of Toronto, Toronto, Ontario, Canada. ⁵⁷⁹Ophthalmology Department, Iran University of Medical Sciences, Tehran, Iran. 580 Ophthalmology Department, University of Manitoba, Winnipeg, Manitoba, Canada. 581 School of Science and Health, Western Sydney University, Sydney, New South Wales, Australia. 582 Substance Abuse Prevention Research Center, Kermanshah University of

Medical Sciences, Kermanshah, Iran. 583 Department of Population Studies, University of Zambia, Lusaka, Zambia. 584 Research Department, Grupo de Investigación Fundovida - Fundovida IPS, Cartagena, Colombia. 585 Grupo de Investigación en Economía de la Salud, University of Cartagena, Cartagena, Colombia. 586 Campus Caucaia, Federal Institute of Education, Science and Technology of Ceará, Caucaia, Brazil. 587 Public Health Department, Botho University-Botswana, Gaborone, Botswana. 588 Division of Plastic Surgery, University of Washington, Seattle, WA, USA. 589 Research Department, The George Institute for Global Health, New Delhi, India. 590 School of Medicine, University of New South Wales, Sydney, New South Wales, Australia. 591 ICF International, DHS Program, Rockville, MD, USA. 592Department of Twin Research and Genetic Epidemiology, King's College London, London, UK. 593 Neurology Department, Janakpuri Super Specialty Hospital Society, New Delhi, India. 594 Neurology Department, Govind Ballabh Institute of Medical Education and Research, New Delhi, India. 595 Pharmacology and Toxicology, Hamadan University of Medical Sciences, Hamadan, Iran. 596 Department of Epidemiology and Biostatistics, University of California San Francisco, San Francisco, CA, USA. 597 Public Health and Mortality, International Institute for Population Sciences, Mumbai, India. 598 Department of Nutrition, University of Oslo, Oslo, Norway. 599 Mekelle University, Mekelle, Ethiopia. 600 Peru Country Office, United Nations Population Fund (UNFPA), Lima, Peru. 601 Forensic Medicine Division, Imam Abdulrahman Bin Faisal University, Dammam, Saudi Arabia. 602 Department of Midwifery, Adigrat University, Adigrat, Ethiopia. 603 Center for Translation Research and Implementation Science, National Institutes of Health, Bethesda, MD, USA. 604 Breast Surgery Unit, Helsinki University Hospital, Helsinki, Finland. 605 University of Helsinki, Helsinki, Finland. 606Department of Propedeutics of Internal Diseases & Arterial Hypertension, Pomeranian Medical University, Szczecin, Poland. 607Health Policy and Management, Centre for Regional Policy Research and Cooperation 'Studiorum', Skopje, Macedonia. 608 Pacific Institute for Research & Evaluation, Calverton, MD, USA. 609 Department of Health Research Methods, Evidence and Impact, McMaster University, Hamilton, Ontario, Canada. 610 Global Institute of Public Health (GIPH), Ananthapuri Hospitals and Research Centre, Trivandrum, India. 611 Department of Clinical Biochemistry, Babol University of Medical Sciences, Babol, Iran. 612 Golestan University of Medical Sciences, Gorgan, Iran. 613 Department of Environmental Health, Sabzevar University of Medical Sciences, Sabzevar, Iran. 614Foodborne and Waterborne Diseases Research Center, Research Institute for Gastroenterology and Liver Diseases, Shahid Beheshti University of Medical Sciences, Tehran, Iran. 615 Kyrgyz State Medical Academy, Bishkek, Kyrgyzstan. 616 Department of Atherosclerosis and Coronary Heart Disease, National Center of Cardiology and Internal Disease, Bishkek, Kyrgyzstan. 617Research Center for Biochemistry and Nutrition in Metabolic Diseases, Kashan University of Medical Sciences, Kashan, Iran, 618 Department of Rehabilitation and Sports Medicine, Kermanshah University of Medical Sciences, Kermanshah, Iran. ⁶¹⁹Deputy of Social Health, Iran University of Medical Sciences, Tehran, Iran. ⁶²⁰Health Equity Research Center, Tehran University of Medical Sciences, Tehran, Iran. 621 Social Determinants of Health Research Center, Kurdistan University of Medical Sciences, Sanandaj, Iran. 622Research Center, Salahaddin University, Erbil, Iraq. 623Internal Medicine Department, King Saud University, Riyadh, Saudi Arabia. 624Department of Food Technology, Salahaddin University, Erbil, Iraq. 625 Department of Medicine, Karolinska Institutet, Stockholm, Sweden. 626 Department of Information Technology, University of Human Development, Sulaymaniyah, Iraq. 627 Department of Biostatistics, Hamadan University of Medical Sciences, Hamadan, Iran. 628 Department of Epidemiology and Biostatistics, Shahrekord University of Medical Sciences, Shahrekord, Iran. 629 Department of Immunology, Babol University of Medical Sciences, Babol, Iran. 630 Clinical Biochemistry, Tarbiat Modares University, Tehran, Iran. 631 Department of Nursing, Shahroud University of Medical Sciences, Shahroud, Iran. 632 Department of Biomolecular Sciences, University of Mississippi, Oxford, MS, USA. 633 Department of Pharmacy, Mizan-Tepi University, Mizan, Ethiopia. 634Health Systems and Policy Research Unit, Ahmadu Bello University, Zaria, Nigeria. 635School of Pharmacy, Haramaya University, Harar, Ethiopia. 636 Iran National Institute of Health Research, Tehran University of Medical Sciences, Tehran, Iran. 637 Community Nutrition, Shahid Beheshti University of Medical Sciences, Tehran, Iran. 638 Health Systems Research Center, National Health Research Institutes, Cuernavaca, Mexico. 639 Department of Public Health Sciences, University of Miami, Miami, FL, USA. 640 Department of Public Health Medicine, University of KwaZulu-Natal, Durban, South Africa. 641 Department of Molecular Medicine, Birjand University of Medical Sciences, Birjand, Iran. 642 Department of Epidemiology and Biostatistics, Kurdistan University of Medical Sciences, Sanandaj, Iran. 643 Department of Epidemiology, Iran University of Medical Sciences, Tehran, Iran. 644 Department of Economics and Management Sciences for Health, Tehran University of Medical Sciences, Tehran, Iran. ⁶⁴⁵Department of Mathematical Sciences, University of Bath, Bath, UK. ⁶⁴⁶Department of Surgery, University of Washington, Seattle, WA, USA. ⁶⁴⁷Department of Clinical Biochemistry, Tarbiat Modares University, Tehran, Iran. ⁶⁴⁸Food Science, University of Campinas, Campinas, Brazil. ⁶⁴⁹Friedman School of Nutrition Science and Policy, Tufts University, Boston, MA, USA. 650 Federal Institute for Population Research, Wiesbaden, Germany. 651 Center for Population and Health, Wiesbaden, Germany. 652 Indian Institute of Public Health - Hyderabad, Public Health Foundation of India, Hyderabad, India. 653School of Medical Sciences, Science University of Malaysia, Kubang Kerian, Malaysia. 654Department of Pediatric Medicine, Nishtar Medical University, Multan, Pakistan. 655Department of Pediatrics & Pediatric Pulmonology, Institute of Mother & Child Care, Multan, Pakistan. 656Department of Microbiology and Immunology, Mekelle University, Mekelle, Ethiopia. 657 Department of Urology, Tehran University of Medical Sciences, Tehran, Iran. 658 Department of Medicine, Icahn School of Medicine at Mount Sinai, New York, NY, USA. 659Research and Analytics, Initiative for Financing Health and Human Development, Chennai, India, 661 Research and Analytics, Bioinsilico Technologies, Chennai, India, 661 Initiative for Non Communicable Diseases, International Centre for Diarrhoeal Disease Research, Dhaka, Bangladesh. 662 Comprehensive Cancer Center, University of Alabama at Birmingham, Birmingham, AL, USA. 663Department of Epidemiology & Biostatistics, Kermanshah University of Medical Sciences, Kermanshah, Iran. 664Department of Disease, Epidemics, and Pandemics Control, Ministry of Public Health, Yaoundé, Cameroon. 665 Department of Public Heath, University of Yaoundé I, Yaoundé, Cameroon. 666 Hospital of the Federal University of Minas Gerais, Federal University of Minas Gerais, Belo Horizonte, Brazil. 667 Department of Pediatrics, Arak University of Medical Sciences, Arak, Iran. 668 Iranian Ministry of Health and Medical Education, Tehran, Iran. 669 General Surgery, Emergency Hospital of Bucharest, Bucharest, Romania. 670 Anatomy and Embryology, Carol Davila University of Medicine and Pharmacy, Bucharest, Romania. ⁶⁷¹Cardiology, Cardio-Aid, Bucharest, Romania. ⁶⁷²Department of Biological Sciences, University of Embu, Embu, Kenya. ⁶⁷³Institute for Global Health Innovations, Duy Tan University, Hanoi, Vietnam. 674 Institute of Mental Health Research, University of Ottawa, Ottawa, Ontario, Canada. 675 Department of Clinical Epidemiology, Institute for Clinical Evaluative Sciences, Ottawa, Ontario, Canada. 676 Department of Pharmacology of Tehran University of Medical Sciences, Shahid Beheshti University of Medical Sciences, Tehran, Iran. ⁶⁷⁷Heidelberg University Hospital, Heidelberg, Germany. ⁶⁷⁸Public Health Department, Universitas Negeri Semarang, Kota Semarang, Indonesia. ⁶⁷⁹Graduate Institute of Biomedical Informatics, Taipei Medical University, Taipei City, Taiwan. 680 School of Public Health and Family Medicine, University of Cape Town, Cape Town, South Africa. 681 Department of Neurobiology, Care Sciences and Society (NVS), H1, Division of Family Medicine and Primary Care, Karolinska Institutet, Huddinge, Sweden. 682Administrative and Economic Sciences, University of Bucharest, Bucharest, Romania. 683 Centre of Cardiovascular Research and Education in Therapeutics, Monash University, Melbourne, Victoria, Australia. 684 Independent Consultant, Accra, Ghana. 685 Department Obstetrics and Gynecology, University of Ibadan, Ibadan, Nigeria. 686 Department of Preventive Medicine, Kyung Hee University, Dongdaemun-gu, South Korea. 687 HAST, Human Sciences Research Council, Durban, South Africa. 689 School of Public Health, University of Namibia, Osakhati, Namibia. 689 Department of Medical Genetics, School of Advanced Technologies in Medicine, Golestan University of Medical Sciences, Gorgan, Iran. ⁶⁹⁰Department of Psychiatry and Behavioural Neurosciences, McMaster University, Hamilton, Ontario, Canada. 691Department of Psychiatry, University of Lagos, Nigeria. 692Centre for Healthy Start Initiative, Lagos, Nigeria. 693Centre for Healthy Start Initiative, Phonics Hearing Centre, Lagos, Nigeria. 694 Public Health and School of Graduates Studies, Jigjiga University, Jig-Jiga, Ethiopia. 695 Department of Pharmacology and Therapeutics, University of Nigeria Nsukka, Enugu, Nigeria. 696 Department of Psychology, University of Ghana, Accra, Ghana. 697 Graduate School of Public Health, San Diego State University, San Diego, CA, USA. 698 University of Washington, Seattle, WA, USA. 699 University of Port Harcourt, Port Harcourt, Nigeria. 700 School of Medicine, Autonomous University of Madrid, Madrid, Spain. 701 Department of Nephrology and

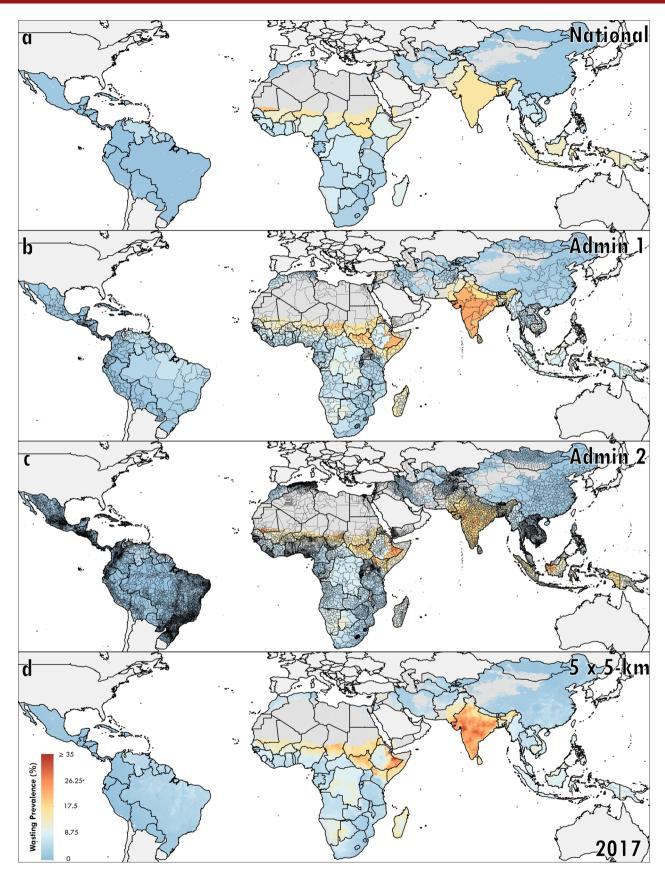
Hypertension, The Institute for Health Research Foundation Jiménez Díaz University Hospital, Madrid, Spain. 702Department of Environmental Management and Toxicology, University of Benin, Benin City, Nigeria. 703 Institute for Advanced Medical Research and Training, University of Ibadan, Ibadan, Nigeria. 704Department of Respiratory Medicine, Jagadguru Sri Shivarathreeshwara Academy of Health Education and Research, Mysore, India. 705 Department of Forensic Medicine and Toxicology, Manipal Academy of Higher Education, Mangalore, India. 706 Department of Medical Mycology and Parasitology, Shiraz University of Medical Sciences, Shiraz, Iran. 707 Center for Health Outcomes & Evaluation, Bucharest, Romania. 708 Augenpraxis Jonas, Heidelberg University, Heidelberg, Germany. 709 Internal Medicine, University of Pittsburgh Medical Center, Pittsburgh, PA, USA. 710 Research and Evaluation, Population Council, New Delhi, India. 711 Indian Institute of Health Management Research University, Jaipur, India. 712 Department of Pediatircs, RD Gardi Medical College, Ujjain, India. 713 Public Health Sciences, Karolinska Institutet, Stockholm, Sweden. 714 Research & Publication Cell, Kalinga Institute of Medical Sciences, Bhubaneswar, Bhubaneswar, India. 715Regional Medical Research Centre, Indian Council of Medical Research, Bhubaneswar, India. 716 Department of Population Studies, International Institute for Population Sciences, Mumbai, India. 717 International Institute of Health Management Research, New Delhi, India. 718 Department of Paediatrics, University of Melbourne, Melbourne, Victoria, Australia. 719 Population Health, Murdoch Childrens Research Institute, Melbourne, Victoria, Australia. 720 Wolaita Sodo University, Sodo, Ethiopia. 721 Department of Physiology, Iran University of Medical Sciences, Tehran, Iran. 722Center for Research and Innovation, Ateneo De Manila University, Pasig City, Philippines. 723 stituto di Ricerche Farmacologiche Mario Negri IRCCS, Bergamo, Italy. 724School of Medicine, University of Virginia, Charlottesville, VA, USA. 725HIV and Mental Health Department, Integrated Development Foundation Nepal, Kathmandu, Nepal. 726 University Medical Center Groningen, University of Groningen, Groningen, the Netherlands. 727 Faculty of Economics and Business, University of Groningen, Groningen, the Netherlands. 728 Department of Public Health, Maragheh University of Medical Sciences, Maragheh, Iran. 729 Department of Nutrition and Food Sciences, Maragheh University of Medical Sciences, Maragheh, Iran. 730School of Population and Public Health, University of British Columbia, Vancouver, British Columbia, Canada. 731Paramedic Department, Kermanshah University of Medical Sciences, Kermanshah, Iran. 732 Digestive Diseases Research Institute, Tehran University of Medical Sciences, Tehran, Iran. 733 Fundación Valle del Lili, Cali, Colombia. 734 Infectious Diseases, National Institute of Infectious Diseases, Bucuresti, Romania. 735 Department of Infectious Diseases, Carol Davila University of Medicine and Pharmacy, Bucharest, Romania. 736Health Sciences Department, Muhammadiyah University of Surakarta, Sukohario, Indonesia, 737 Biomedical Engineering Department, Amirkabir University of Technology, Tehran, Iran, 738 Department of Chemistry, Sharif University of Technology, Tehran, Iran. 739College of Medicine, University of Central Florida, Orlando, FL, USA. 740College of Graduate Health Sciences, A.T. Still University, Mesa, AZ, USA. 741Department of Immunology, Mazandaran University of Medical Sciences, Sari, Iran. 742Molecular and Cell Biology Research Center, Mazandaran University of Medical Sciences, Sari, Iran. 743 Thalassemia and Hemoglobinopathy Research Center, Ahvaz Jundishapur University of Medical Sciences, Ahvaz, Iran. 744 Metabolomics and Genomics Research Center, Tehran University of Medical Sciences, Tehran, Iran. 745Sina Trauma and Surgery Research Center, Tehran University of Medical Sciences, Tehran, Iran. 746School of Nursing and Healthcare Professions, Federation University, Heidelberg, Victoria, Australia. 747 National Centre for Farmer Health, Deakin University, Waurn Ponds, Victoria, Australia. 748Department of Clinical Pediatrics, Sweidi Hospital, Riyadh, Saudi Arabia. 749Department of Pediatrics, North-West University, Peshawar, Pakistan. 750 Society for Health and Demographic Surveillance, Suri, India. 751 Department of Economics, University of Göttingen, Göttingen, Germany. 752 Birjand University of Medical Sciences, Birjand, Iran. 753 Department of Pharmacology, Shahid Beheshti University of Medical Sciences, Tehran, Iran. 754 University Institute of Public Health, University of Lahore, Pakistan. 755Public Health Department, University of Health Sciences, Lahore, Pakistan. 756Policy Research Institute, Kathmandu, Nepal. 757 Institute for Poverty Alleviation and International Development, Yonsei University, Wonju, South Korea. 758 Department of Oral Pathology, Srinivas Institute of Dental Sciences, Mangalore, India. 759 Gonçalo Moniz Institute, Oswaldo Cruz Foundation, Salvador, Brazil. 760 Institute of Public Health, Federal University of Bahia, Salvador, Brazil. 761 School of Behavioral Sciences and Mental Health, Tehran Institute of Psychiatry, Tehran, Iran. 762 Kasturba Medical College, Manipal Academy of Higher Education, Mangalore, India. 763 Department of Primary Care and Public Health, Imperial College London, UK. 764 Academic Public Health Department, Public Health England, London, UK. 765 WHO Collaborating Centre for Public Health Education and Training, Imperial College London, UK. 766 University College London Hospitals, London, UK. 767 School of Health, Medical and Applied Sciences, Central Queensland University, Sydney, New South Wales, Australia. 768 Neurology Department, Sree Chitra Tirunal Institute for Medical Sciences and Technology, Thiruvananthapuram, India. 769 School of Social Sciences and Psychology, Western Sydney University, Penrith, New South Wales, Australia. 770 Translational Health Research Institute, Western Sydney University, Penrith, New South Wales, Australia. 771 Brien Holden Vision Institute, Sydney, New South Wales, Australia. 772 Organization for the Prevention of Blindness, Paris, France. 773 Network of Immunity in Infection, Malignancy and Autoimmunity (NIIMA), Universal Scientific Education and Research Network (USERN), Tehran, Iran. 774 Pediatric Infectious Diseases Research Center, Mazandaran University of Medical Sciences, Sari, Iran. 775 Department of Epidemiology, Birjand University of Medical Sciences, Birjand, Iran. 776EPIUnit - Public Health Institute University Porto (ISPUP), University of Porto, Porto, Portugal. 777Surgery Department, University of Minnesota, Minneapolis, MN, USA. 778Surgery Department, University Teaching Hospital of Kigali, Rwanda. 779School of Psychology, University of Lincoln, Lincoln, UK. 780 Department of Epidemiology and Biostatistics, Imperial College London, London, UK. 781 Department of Clinical Research, Federal University of Uberlândia, Uberlândia, Brazil. 782Department of Public Health, Wollega University, Nekemte, Ethiopia. 783Public Health Department, Addis Ababa University, Addis Ababa, Ethiopia. 784 Golestan Research Center of Gastroenterology and Hepatology, Golestan University of Medical Sciences, Gorgan, Iran. 785 Infectious Diseases and Tropical Medicine Research Center, Babol University of Medical Sciences, Babol, Iran. 786 Centro de Investigación Palmira, Agrosavia, Palmira, Colombia. 787 Department of Ocean Science and Engineering, Southern University of Science and Technology, Shenzhen, China. 788 Ain Shams University, Cairo, Egypt. 789 Department of Cardiology, Tehran University of Medical Sciences, Tehran, Iran. 790 National Institute for Research in Environmental Health, Indian Council of Medical Research, Bhopal, India. 791 Cardiovascular Research Institute, Isfahan University of Medical Sciences, Isfahan, Iran. 792Emergency Department, Shahid Beheshti University of Medical Sciences, Tehran, Iran. 793Department of Health in Disasters and Emergencies, Shahid Beheshti University of Medical Sciences, Tehran, Iran. 794Department of Psychiatry, All India Institute of Medical Sciences, New Delhi, India. 795 Halal Research Center of IRI, FDA, Tehran, Iran. 796 Neurogenic Inflammation Research Center, Mashhad University of Medical Sciences, Mashhad, Iran. ⁷⁹⁷Nanobiotechnology Center, Soran University, Soran, Iraq. ⁷⁹⁸Department of Anatomical Sciences, Kermanshah University of Medical Sciences, Kermanshah, Iran. 799Department of Pathology, Imam Mohammad Ibn Saud Islamic University, Riyadh, Saudi Arabia. 800Taleghani Hospital, Kermanshah University of Medical Sciences, Kermanshah, Iran. 801 Radiology and Nuclear Medicine Department, Kermanshah University of Medical Sciences, Kermanshah, Iran. 802 Taleghani Hospital, Kermanshah, Iran. 803 Urology Department, Cairo University, Cairo, Egypt. 804 Public Health and Community Medicine, Cairo University, Giza, Egypt. 805Drug Applied Research Center, Tabriz University of Medical Sciences, Tabriz, Iran. 806Department of Entomology, Ain Shams University, Cairo, Egypt. 807Department of Internal Medicine, University of São Paulo, São Paulo, Brazil. 808Department of Infectious Diseases and Tropical Medicine, Federal University of Minas Gerais, Belo Horizonte, Brazil. 809 Department of Community Medicine, PSG Institute of Medical Sciences and Research, Coimbatore, India. 810 PSG-FAIMER, South Asia Regional Institute, Coimbatore, India. 811 Health Economics and Financing Research Group, International Centre for Diarrhoeal Disease Research, Bangladesh, Dhaka, Bangladesh. 812 Faculty of Infectious and Tropical Diseases, London School of Hygiene & Tropical Medicine, London, UK. 813 Colorectal Research Center, Iran University of Medical Sciences, Tehran, Iran. 814 Surgery Department, Hamad General Hospital, Hamad Medical Corporation, Doha, Qatar. 815 Faculty of Health & Social Sciences, Bournemouth University, Bournemouth, UK. 816 UGC Centre of Advanced Study in Psychology, Utkal University, Bhubaneswar, India. 817 Udyam-Global Association for Sustainable Development, Bhubaneswar, India. 818 Hypertension in Africa Research Team (HART), North-West University, Potchefstroom, South Africa. 819 Unit for Hypertension and

Cardiovascular Disease, South African Medical Research Council, Cape Town, South Africa. 820 Department of Psychology, University of Alabama at Birmingham, Birmingham, AL, USA. 821 Department of Food Science and Nutrition, Jigjiga University, Jigjiga, Ethiopia. 822 Emergency Department, Manian Medical Centre, Erode, India. 823 Microbiology Service, National Institutes of Health, Bethesda, MD, USA. 824 Department of Health Promotion and Education, Alborz University of Medical Sciences, Karaj, Iran. 825 Health Policy Research Center, Shiraz University of Medical Sciences, Shiraz, Iran. 826 Independent Consultant, Karachi, Pakistan. 827 Department of Neuropsychiatry, Ain Shams University, Cairo, Egypt. 828 School of Medicine, Alborz University of Medical Sciences, Karaj, Iran. 829 Medical Laboratory Sciences, Mazandaran University of Medical Sciences, Sari, Iran. 830 Chronic Diseases (Home Care) Research Center, , Hamadan University of Medical Sciences, Hamadan, Iran. 831 Department of Development Studies, International Institute for Population Sciences, Mumbai, India. 832 Department of Basic Sciences, Islamic Azad University, Sari, Iran. 833 Department of Laboratory Sciences, Islamic Azad University, Sari, Iran. 834University School of Management and Entrepreneurship, Delhi Technological University, New Delhi, India. 835Department of Health Information Management and Informatics, Iran University of Medical Sciences, Tehran, Iran. 836 Institute for Population Health, King's College London, London, UK. 837 National Institute of Infectious Diseases, Tokyo, Japan. 838 College of Medicine, Yonsei University, Seodaemun-gu, South Korea. 839 Division of Cardiology, Emory University, Atlanta, GA, USA. 840 Finnish Institute of Occupational Health, Helsinki, Finland. 841 Cancer Research Institute, Tehran University of Medical Sciences, Tehran, Iran. 842Cancer Biology Research Center, Tehran University of Medical Sciences, Tehran, Iran. 843Institute of Medical Epidemiology, Martin Luther University Halle-Wittenberg, Halle, Germany. 844 Department of Health Education & Promotion, Kermanshah University of Medical Sciences, Kermanshah, Iran. 845School of Health, University of Technology Sydney, Sydney, New South Wales, Australia. 846Department of Psychology, Reykjavik University, Reykjavik, Iceland. 847Department of Health and Behavior Studies, Columbia University, New York, NY, USA. 848Department of Physical Education, Federal University of Santa Catarina, Florianopolis, Brazil. 849Department of Law, Economics, Management and Quantitative Methods, University of Sannio, Benevento, Italy. 850 Menzies Institute for Medical Research, University of Tasmania, Hobart, Tasmania, Australia. 851Global Patient Outcome and Real World Evidence, Eli Lilly and Company, Indianapolis, IN, USA. 852Department of Humanities and Social Sciences, Indian Institute of Technology, Roorkee, Roorkee, India. 853Department of Pulmonary Medicine, Asthma Bhawan, Jaipur, India. 854Department of Medicine, University of Alabama at Birmingham, Birmingham, AL, USA. 855 Medicine Service, US Department of Veterans Affairs, Birmingham, AL, USA. 856 Department of Forensic Medicine, Kathmandu University, Dhulikhel, Nepal, 857 Department of Epidemiology, School of Preventive Oncology, Patna, India, 858 Department of Epidemiology, Healis Sekhsaria Institute for Public Health, Mumbai, India. 859 Department of Midwifery, Haramaya University, Harar, Ethiopia. 860 Department of Physiotherapy and Occupational Therapy, Næstved-Slagelse-Ringsted Hospitals, Slagelse, Denmark. 861 Medical Surgical Nursing Department, Urmia University of Medical Science, Urmia, Iran. 862 Emergency Nursing Department, Semnan University of Medical Sciences, Semnan, Iran. 863 Midwifery Department, Hamadan University of Medical Sciences, Hamadan, Iran. 864 Research Center for Environmental Determinants of Health, Academy of Medical Science, Kermanshah, Iran. 865 Hospital Universitario de la Princesa, Autonomous University of Madrid, Madrid, Spain. 866 Centro de Investigación Biomédica en Red Enfermedades Respiratorias (CIBERES), Madrid, Spain. 867 Department of Research Development, Federal Research Institute for Health Organization and Informatics of the Ministry of Health (FRIHOI), Moscow, Russia. 868 Laboratory of Public Health Indicators Analysis and Health Digitalization, Moscow Institute of Physics and Technology, Moscow, Russia. 869 Hull York Medical School, University of Hull, Hull City, UK. 870 Usher Institute of Population Health Sciences and Informatics, University of Edinburgh, Edinburgh, UK. 871 Department of Parasitology and Mycology, Tabriz University of Medical Sciences, Tabriz, Iran. 872 Division of Community Medicine, International Medical University, Kuala Lumpur, Malaysia. 873 Research Management, Policy, Planning and Coordination, Indian Council of Medical Research, New Delhi, India. 874 Clinical Department, Nutrition and Dietetics Department, Federal Research Institute of Nutrition, Biotechnology and Food Safety, Moscow, Russia. 875 Department of Internal Disease, Pirogov Russian National Research Medical University, Moscow, Russia. 876 Department of Nursing, Muhammadiyah University of Surakarta, Surakarta, Indonesia. 877Department of Public Health, China Medical University, Taichung City, Taiwan. 878Department of Community Medicine, Ahmadu Bello University, Zaria, Nigeria. 879 Department of Agriculture and Food Systems, University of Melbourne, Melbourne, Victoria, Australia. 880 Norwegian Institute of Public Health, Bergen, Norway. 881Department of Community Health, Muhimbili University of Health and Allied Sciences, Dar Es Salaam, Tanzania. 882Muhimbili University of Health and Allied Sciences, Dar Es Salaam, Tanzania. 883 Department of Criminology, Law and Society, University of California Irvine, Irvine, CA, USA. 884 Department of Medicine, University of Valencia, Valencia, Spain. 885 Carlos III Health Institute, Biomedical Research Networking Center for Mental Health Network (CiberSAM), Madrid, Spain. 886 Cancer Control Center, Osaka International Cancer Institute, Osaka, Japan. 887 Department of Pediatrics, Hawassa University, Hawassa, Ethiopia. 888 International Vaccine Institute, Seoul, South Korea. 889 Research Center for Molecular Medicine, Hamadan University of Medical Sciences, Hamadan, Iran. 890 School of Pharmacy, Mekelle University, Mekelle, Ethiopia. 891 University Institute 'Egas Moniz', Monte da Caparica, Portugal. 892 Research Institute for Medicines, University of Lisbon, Lisbon, Portugal. 893 Department of Public Health, Adigrat University, Adigrat, Ethiopia. 894Pharmacognosy, Mekelle University, Mekelle, Ethiopia. 895Department of Pediatrics, King Saud University, Riyadh, Saudi Arabia. 896College of Medicine, Alfaisal University, Riyadh, Saudi Arabia. 897Department of Anesthesiology, Perioperative, and Pain Medicine, Stanford University, Standford, CA, USA. 898Department of Anesthesiology, King Fahad Medical City, Riyadh, Saudi Arabia. 899Department of Endocrinology, Christian Medical College and Hospital (CMC), Vellore, India. 900Biology Department, Moscow State University, Moscow, Russia. 901HIV/STI Surveillance Research Center, and WHO Collaborating Center for HIV Surveillance, Kerman University of Medical Sciences, Kerman, Iran. 902 Department of Medicine, University of Calgary, Calgary, Alberta, Canada. 903 Department of Pathology and Legal Medicine, University of São Paulo, Ribeirão Preto, Brazil. 904 Clinical Epidemiology and Public Health Research Unit, Burlo Garofolo Institute for Maternal and Child Health, Trieste, Italy. 905 Molecular Medicine and Pathology, University of Auckland, Auckland, New Zealand. 906Clinical Hematology and Toxicology, Military Medical University, Hanoi, Vietnam. 907Department of Neurology, All India Institute of Medical Sciences, Delhi, India. 908 Department of Pharmacy, Stamford University Bangladesh, Dhaka, Bangladesh. 909 Gomal Center of Biochemistry and Biotechnology, Gomal University, Dera Ismail Khan, Pakistan. 910 TB Culture Laboratory, Mufti Mehmood Memorial Teaching Hospital Dera Ismail Khan, Dera Ismail Khan, Pakistan. 911 Amity Institute of Biotechnology, Amity University Rajasthan, Jaipur, India. 912 Lifestyle Diseases Research Entity, North-West University, Mmabatho, South Africa. 913 Division of Health Sciences, University of Warwick, Coventry, UK. 914 Department of Epidemiology and Biostatistics, Umeå University, Umeå, Sweden. 915 Argentine Society of Medicine, Buenos Aires, Argentina. 916 Velez Sarsfield Hospital, Buenos Aires, Argentina. 917 Central Research Institute of Cytology and Genetics, Federal Research Institute for Health Organization and Informatics of the Ministry of Health (FRIHOI), Moscow, Russia. 918 Christian Medical College and Hospital (CMC), Vellore, India. 919 UKK Institute, Tampere, Finland. 920 Psychosocial Injuries Research Center, Ilam University of Medical Sciences, Ilam, Iran. 921 National AIDS Control Organisation, Ministry of Health, New Delhi, India. 922Raffles Neuroscience Centre, Raffles Hospital, Singapore, Singapore. 923Yong Loo Lin School of Medicine, National University of Singapore, Singapore, Singapore. 924Community & Family Medicine, All India Institute of Medical Sciences, Bathinda, India. 925Department of Neurology & Stroke Unit, Sant'Anna Hospital, Como, Italy. 926 Occupational Health Unit, Sant'Orsola Malpighi Hospital, Bologna, Italy. 927 Department of Health Care Administration and Economics, National Research University Higher School of Economics, Moscow, Russia. 928 Department of Global Health and Population, Harvard University, Boston, MA, USA. 929School of Medicine, University of Belgrade, Belgrade, Serbia. 930Department of Pediatric Endocrinology, Mother and Child Healthcare Institute of Serbia 'Dr Vukan Cupic', Belgrade, Serbia. 931 Foundation University Medical College, Foundation University, Islamabad, Pakistan. 932Department of Epidemiology and Biostatistics, Wuhan University, Wuhan, China. 933Demographic Change and Ageing Research Area, Federal Institute for Population Research, Wiesbaden, Germany. 934Department of Physical Therapy, Naresuan University, Meung District, Thailand. 935Department of Psychology and Counselling, University of Melbourne, Melbourne, Victoria, Australia. 936 Department of Medicine, University of Melbourne, St Albans,

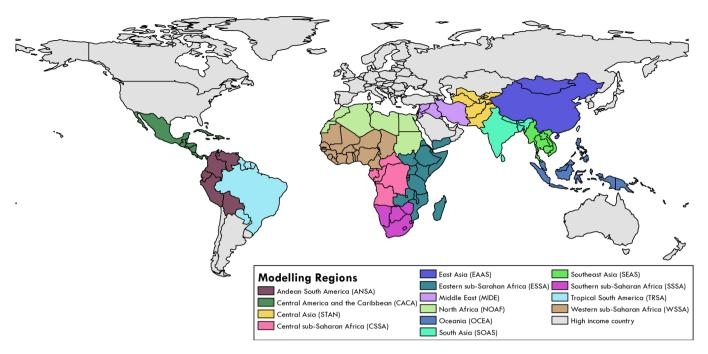
Victoria, Australia. 937 Department of Pharmacology and Toxicology, Mekelle University, Mekelle, Ethiopia. 938 Department of Pharmacology, Addis Ababa University, Addis Ababa, Ethiopia. 939 Department of Nursing, Wollo University, Dessie, Ethiopia. 940 Department of Orthopaedics, Wenzhou Medical University, Wenzhou, China. 941School of Medicine, Nanjing University, Nanjing, China. 942Medical Physics Department, Ahvaz Jundishapur University of Medical Sciences, Ahvaz, Iran. 943 Clinical Cancer Research Center, Milad General Hospital, Tehran, Iran. 944 Department of Diabetes and Metabolic Diseases, University of Tokyo, Tokyo, Japan. 945 Department of Preventive Medicine, Northwestern University, Chicago, IL, USA. 946 School of International Development and Global Studies, University of Ottawa, Ottawa, Ontario, Canada. 947 Health Services Management Research Center, Kerman University of Medical Sciences, Kerman, Iran. 948 Department of Health Management, Policy and Economics, Kerman University of Medical Sciences, Kerman, Iran. 949Wolkite University, Wolkite, Ethiopia. 950Centre for Suicide Research and Prevention, University of Hong Kong, Hong Kong, China. 951Department of Social Work and Social Administration, University of Hong Kong, Hong Kong, China. 952Department of Psychopharmacology, National Center of Neurology and Psychiatry, Tokyo, Japan. 953 Department of Preventive Medicine, Korea University, Seoul, South Korea. 954 Department of Sociology, Yonsei University, Seoul, South Korea. 955 Department of Health Policy & Management, Jackson State University, Jackson, MS, USA. 956 School of Medicine, Tsinghua University, Beijing, China. 957Department of Environmental Health, Mazandaran University of Medical Sciences, Sari, Iran. 958Environmental Health, Academy of Medical Science, Sari, Iran. 959Global Health Institute, Wuhan University, Wuhan, China. 960Social Determinants of Health Research Center, Ardabil University of Medical Science, Ardabil, Iran. 961 Department of Medicine, Monash University, Melbourne, Victoria, Australia. 962 Student Research Committee, Babol University of Medical Sciences, Babol, Iran. 963 Department of Community Medicine, Ardabil University of Medical Science, Ardabil, Iran. 964Psychiatry and Psychology Research Center, Tehran University of Medical Sciences, Tehran, Iran. 965Maternal and Child Wellbeing Unit, African Population Health Research Centre, Nairobi, Kenya. 966 Public Health Department, Dilla University, Dilla, Ethiopia. 967 School of Public Health, Wuhan University of Science and Technology, Wuhan, China. 968 Hubei Province Key Laboratory of Occupational Hazard Identification and Control, Wuhan University of Science and Technology, Wuhan, China. 969 Department of Preventive Medicine, Wuhan University, Wuhan, China. 970 School of Biology and $Pharmaceutical\ Engineering,\ Wuhan\ Polytechnic\ University,\ Wuhan,\ China.\ {}^{\boxtimes}\!e-mail:\ sihay@uw.edu$



Extended Data Fig. 1 | Prevalence of under-5 childhood overweight in LMICs in 2017 at administrative levels 0, 1, 2, and at 5×5 -km resolution. Prevalence of overweight among children under 5 at administrative level 0 (national-level estimates) (**a**), first administrative unit (**b**), second administrative unit (**c**), and at the 5×5 -km resolution (**d**). Maps reflect administrative boundaries, land cover, lakes, and population; grey-coloured grid cells were classified as "barren or sparsely vegetated" and had fewer than ten people per 1×1 -km grid cell³⁹⁻⁴⁵, or were not included in this analysis. Maps were generated using ArcGIS Desktop 10.6.



Extended Data Fig. 2 | Prevalence of under-5 child wasting in LMICs at administrative levels 0, 1, 2, and at 5 \times 5-km resolution in 2017. Prevalence of wasting among children under 5 at administrative level 0 (national-level estimates) (**a**), first administrative unit (**b**), second administrative unit (**c**), and at the 5 \times 5-km resolution (**d**). Maps reflect administrative boundaries, land cover, lakes, and population; grey-coloured grid cells were classified as "barren or sparsely vegetated" and had fewer than ten people per 1 \times 1-km grid cell³⁹⁻⁴⁵, or were not included in this analysis. Maps were generated using ArcGIS Desktop 10.6.



Extended Data Fig. 3 | Modelling regions. Modelling regions⁴⁶ were based on geographic and socio-demographic index (SDI) regions from the Global Burden of Disease⁴⁷, defined as: Andean South America, Central America and the Caribbean, Central sub-Saharan Africa (SSA), East Asia, Eastern SSA, Middle East, North Africa, Oceania, Southeast Asia, South Asia, South SSA, Central Asia, Tropical South America, and Western SSA. Regions in grey (Stage 3) were not included in our models due to high-middle and high SDI. Map was generated using ArcGIS Desktop 10.6.

46. Murray, C. J. et al. GBD 2010: design, definitions and metrics. Lancet 380, 2063-2066 (2012).



| Corresponding author(s): | Simon I. Hay |
|----------------------------|--------------|
| Last updated by author(s): | 01/10/2020 |

Reporting Summary

Nature Research wishes to improve the reproducibility of the work that we publish. This form provides structure for consistency and transparency in reporting. For further information on Nature Research policies, see <u>Authors & Referees</u> and the <u>Editorial Policy Checklist</u>.

| _ | | | | |
|---------|----|----|----------|-------|
| C^{1} | | +: | \sim + | : ~ ~ |
| St | เล | ŤΙ | CT. | ICS |

| For | all statistical analyses, confirm that the following items are present in the figure legend, table legend, main text, or Methods section. | | | |
|---|---|--|--|--|
| n/a | Confirmed | | | |
| | $oxed{\boxtimes}$ The exact sample size (n) for each experimental group/condition, given as a discrete number and unit of measurement | | | |
| | A statement on whether measurements were taken from distinct samples or whether the same sample was measured repeatedly | | | |
| \boxtimes | The statistical test(s) used AND whether they are one- or two-sided Only common tests should be described solely by name; describe more complex techniques in the Methods section. | | | |
| | A description of all covariates tested | | | |
| | A description of any assumptions or corrections, such as tests of normality and adjustment for multiple comparisons | | | |
| | A full description of the statistical parameters including central tendency (e.g. means) or other basic estimates (e.g. regression coefficient AND variation (e.g. standard deviation) or associated estimates of uncertainty (e.g. confidence intervals) | | | |
| \boxtimes | For null hypothesis testing, the test statistic (e.g. <i>F</i> , <i>t</i> , <i>r</i>) with confidence intervals, effect sizes, degrees of freedom and <i>P</i> value noted <i>Give P values as exact values whenever suitable.</i> | | | |
| | For Bayesian analysis, information on the choice of priors and Markov chain Monte Carlo settings | | | |
| | For hierarchical and complex designs, identification of the appropriate level for tests and full reporting of outcomes | | | |
| \boxtimes | \square Estimates of effect sizes (e.g. Cohen's d , Pearson's r), indicating how they were calculated | | | |
| Our web collection on <u>statistics for biologists</u> contains articles on many of the points above. | | | | |

Software and code

Policy information about availability of computer code

Data collection No primary of

No primary data collection was carried out for this analysis

Data analysis

This analysis was carried out using R version 3.5.0. The main geostatistical models were fit using R-INLA version 18.07.12. Additional adjustments were performed using the mgcv package in R (v. 3.5.0). All code used for these analyses is publicly available online at http://ghdx.healthdata.org/. Maps were generated using ArcGIS Desktop 10.6.

For manuscripts utilizing custom algorithms or software that are central to the research but not yet described in published literature, software must be made available to editors/reviewers. We strongly encourage code deposition in a community repository (e.g. GitHub). See the Nature Research guidelines for submitting code & software for further information.

Data

Policy information about availability of data

All manuscripts must include a data availability statement. This statement should provide the following information, where applicable:

- Accession codes, unique identifiers, or web links for publicly available datasets
- A list of figures that have associated raw data
- A description of any restrictions on data availability

The findings of this study are supported by data available in public online repositories, data that are publicly available upon request from the data provider, and data that are not publicly available due to restrictions by the data provider and which were used under license for the current study. A detailed table of data sources and availability can be found in Supplementary Table 2, and online at ghdx.healthdata.org.

| Please select the c | one below that is the best fit for your research. If you are not sure, read the appropriate sections before making your selection. |
|-------------------------|--|
| Life sciences | Behavioural & social sciences Ecological, evolutionary & environmental sciences |
| For a reference copy of | the document with all sections, see <u>nature.com/documents/nr-reporting-summary-flat.pdf</u> |
| Life scie | nces study design |
| | isclose on these points even when the disclosure is negative. |
| Sample size | Sample size was calculated as the number of unique data source-location pairs with observations of overweight and wasting prevalence. This sample size is reported in the main text under Global and location variation in malnutrition trends,"using data from 420 household surveys representing more than 3 million children, we map the relative burdens of overweight and wasting among under-5 children in 105 LMICs from 2000 to 2017." |
| Data exclusions | Reasons for data exclusion were pre-established and are described in supplementary table 5. For a survey to be considered for this analysis, we required information on height, weight, age and sex. Select data sources were excluded from the analysis due to: missing survey weights, missing sex and age variable, incomplete sampling (e.g., only a specific age range), or untrustworthy data (as determined by the survey administrator or inspection). |
| Replication | This is an observational study using many years of survey and surveillance data and could be replicated. |
| | This analysis is an observational mapping study and there were no experimental groups. |
| Randomization | |

Reporting for specific materials, systems and methods

We require information from authors about some types of materials, experimental systems and methods used in many studies. Here, indicate whether each material, system or method listed is relevant to your study. If you are not sure if a list item applies to your research, read the appropriate section before selecting a response.

| Materials & experimental systems | | Methods | |
|----------------------------------|-----------------------------|-------------|------------------------|
| n/a | Involved in the study | n/a | Involved in the study |
| \boxtimes | Antibodies | \boxtimes | ChIP-seq |
| \boxtimes | Eukaryotic cell lines | \boxtimes | Flow cytometry |
| \boxtimes | Palaeontology | \boxtimes | MRI-based neuroimaging |
| \boxtimes | Animals and other organisms | | |
| \boxtimes | Human research participants | | |
| \boxtimes | Clinical data | | |