Pharmacoepidemiology and Drug Safety



DO CASE-ONLY DESIGNS YIELD CONSISTENT RESULTS ACROSS DESIGN AND DIFFERENT DATABASES? A CASE STUDY OF HIP FRACTURES AND BENZODIAZEPINES.

Journal:	Pharmacoepidemiology and Drug Safety
Manuscript ID:	PDS-14-0399.R2
Wiley - Manuscript type:	Original Research Article
Date Submitted by the Author:	27-May-2015
Complete List of Authors:	Requena, Gema; University of Alcala, Pharmacology, Biomedical Sciences Logie, John; GlaxoSmithKline, Worldwide Epidemiology Martin, Elisa; Spanish Agency of Medicines and Medical Devices, BIFAP Research Unit Boudiaf, Nada; GlaxoSmithKline, Worldwide Epidemiology González González3, Rocío; Spanish Agency of Medicines and Medical Devices, BIFAP Research Unit Huerta, Consuelo; Spanish Agency of Medicines and Medical Devices, BIFAP Research Unit Alvarez, Arturo; Spanish Agency of Medicines and Medical Devices, BIFAP Research Unit Webb, David; GlaxoSmithKline, Worldwide Epidemiology Bate, Andrew; Pfizer, Epidemiology García Rodríguez, Luis; CEIFE, Centro Español de Investigación Farmacoepidemiológica Reynolds, Robert; Pfizer, Epidemiology Schlienger, Raymond; Novartis Pharma, AG Gardarsdottir, Helga; Utrecht University, Pharmacoepidemiology & Clinical Pharmacology Klungel, Olaf; Utrecht University, Pharmacoepidemiology & Clinical Pharmacology de Abajo, Fancisco; University of Alcalá, Department of Biomedical Sciences; University Hospital Principe de Asturias, Clinical Pharmacology Unit Douglas, Ian; LSHTM, Epidemiology
Keywords:	Case crossover, Self-controlled case series, benzodiazepines, hip fractures, electronic healthcare records database
Abstract:	Background: The case crossover (CXO) and self-controlled case series (SCCS) designs are increasingly used in pharmacoepidemiology. In both, relative risk estimates are obtained within persons, implicitly controlling for time-fixed confounding variables. Objectives: To examine the consistency of relative risk estimates of hip/femur fractures (HFF) associated with the use of benzodiazepines

http://mc.manuscriptcentral.com/pds

1
2
3 4 5 6 7
4
5
6
7
8
ğ
10
10
11
12
13
14
15
16
17
18
19
20
9 9 10 11 12 13 14 15 16 17 18 19 20 21 22 324 25 26 27 28 29 30 31 32 33
22
23
20
24
25
26
27
28
29
30
31 32 33 34 35 36 37 38 39
32
33
34
34
30
36
37
38
39
40
41
42
43
44
45
46
46 47
48
49
50
51
52
53
54
55
56
57
58
00
59

(BZD) across case-only designs in two databases (DBs), when a common protocol was applied. Methods: CXO and SCCS studies were conducted in BIFAP (Spain) and CPRD (UK). Exposure to BZD was divided into non-use, current, recent and past use. For CXO, odds ratios (OR; 95%CI) of current use vs. non- use/past were estimated using conditional logistic regression adjusted for co-medications (AOR). For the SCCS, conditional Poisson regression was used to estimate incidence rate ratios (IRR; 95%CI) of current use vs. non/past-use, adjusted for age. To investigate possible event-exposure dependence the relative risk in the 30 days prior to first BZD exposure was also evaluated. Results: In the CXO current use of BZD was associated with an increased risk of HFF in both DBs, AORBIFAP=1.47 (1.29-1.67) and AORCPRD=1.55 (1.41-1.70). In the SCCS, IRRs for current exposure was 0.79 (0.72-0.86) in BIFAP and 1.21 (1.13-1.30) in CPRD. However, when we considered separately the 30 day pre-exposure period, the IRR for current period was 1.43 (1.31-1.57) in BIFAP and 1.37 (1.27-1.47) in CPRD. Conclusions: CXO designs yielded consistent results across DBs, while initial SCCS analyses did not. Accounting for event-exposure dependence, estimates derived from SCCS were more consistent across DBs and designs.

SCHOLARONE™ Manuscripts

DO CASE-ONLY DESIGNS YIELD CONSISTENT RESULTS ACROSS DESIGN AND DIFFERENT DATABASES? A CASE STUDY OF HIP FRACTURES AND BENZODIAZEPINES

Running head: A comparison across case-only designs and databases.

Authors: G Requena^{*1}, J Logie^{*2}, E Martín³, N Boudiaf², R González-González³, C Huerta³, A Alvarez³, D Webb², A Bate⁴, LA Garcia-Rodríguez⁵, R Reynolds ⁶, R Schlienger⁷, H Gardarsdottir⁸, M de Groot⁸, OH Klungel ⁸, F de Abajo^{1,9} and I J Douglas¹⁰.

*Authors contributed equally

Affiliation:

- 1. Pharmacology Unit, Department of Biomedical Sciences, School of Medicine, University of Alcalá, Madrid , Spain
- 2. Worldwide Epidemiology, GlaxoSmithKline Research and Development, Stockley Park West, Uxbridge, Middlesex, UK
- 3. BIFAP Research Unit, Spanish Agency of Medicines and Medical Devices, Madrid, Spain
- 4. Epidemiology, Pfizer Ltd, Walton Oaks, Dorking Road, Tadworth, UK
- 5. Spanish Center for Pharmacoepidemiological Research (CEIFE), Madrid, Spain
- 6. Epidemiology, Pfizer Research & Development, New York, USA
- 7. Global Clinical Epidemiology, Novartis Pharma AG, Basel, Switzerland
- 8. Division of Pharmacoepidemiology & Clinical Pharmacology, Utrecht University, Utrecht, the Netherlands
- 9. Clinical Pharmacology Unit, University Hospital Príncipe de Asturias, Madrid, Spain
- 10. London School of Hygiene and Tropical Medicine (LSHTM), London, UK

Author for correspondence:

Gema Requena Facultad de Medicina y Ciencias de la Salud Universidad de Alcalá Ctra. Madrid-Barcelona, km 33.2 28871 Alcalá de Henares Madrid, Spain Email address: requenagema@gmail.com

Key words: Case crossover (CXO); Self-controlled case series (SCCS); Benzodiazepines; hip fractures; electronic healthcare records databases (DBs).

Key points: 1- Case-only designs may offer better control for time invariant confounding factors than traditional designs and may be a useful choice when intrinsic factors may represent relevant confounding.

2- Care is needed to ensure the underlying assumptions of these designs are met and to interpret the results obtained as they may not always generalise to patients receiving continuous treatment with the medication being assessed.

3- In the SCCS design, it is important to explore the potential event-exposure dependence as even temporary effects can have a large impact on results.

4- This research has shown that performing multi-site studies, using a common protocol provides useful comparisons across countries and across designs.

Specific author contribution:

All authors contributed to the study conception and design. The corresponding authors responsible per DB performed data extraction and raw data analysis. GR, JL and IJD wrote the first draft and all authors contributed with critical comments to the final version.

Financial support:

The PROTECT project has received support from the Innovative Medicines Initiative Joint Undertaking (IMI JU) (www.imi.europa.eu) under *Grant Agreement* n° 115004, resources of which are composed of financial contribution from the European Union's Seventh Framework Programme (FP7/2007-2013) and EFPIA companies' in-kind contribution. As a special form of the IMI JU grant, Utrecht University and University of Alcalá received a direct financial contribution from Pfizer and Astra-Zeneca, respectively. JL, NB, DW, AB, RS, and RR belong to EFPIA (European Federation of Pharmaceutical Industries and Association) member companies in the IMI JU and costs related to their part in the research were carried by the respective company as in-kind contribution under the IMI JU scheme. The views expressed are those of the authors only and not of their respective institution or company. IJD is funded by a Medical Research Council Methodology Fellowship.

Potential competing interests:

OK and MdG have received unrestricted funding for pharmacoepidemiological research from the Dutch private-public funded Top Institute Pharma.

JL, DW and NB are employees and stockholders of GlaxoSmithKline.

RS is a Novartis employee and owns Novartis shares. AB and RR are employees and stockholders of Pfizer, Inc. IJD consults for and holds stock in GSK, and consults for Gilead.

Acknowledgements:

The research leading to these results was conducted as part of the PROTECT consortium (Pharmacoepidemiological Research on Outcomes of Therapeutics by a European ConsorTium, www.imi-protect.eu) which is a public-private partnership coordinated by the European Medicines Agency. The paper is on behalf of WP2 (members can be found at introduction of the special issue).

The authors would like to thank the excellent collaboration of physicians in the participating countries, whose contribution in recording their professional practice with high quality standards makes possible the availability of DBs used in this research.

Word Count main text: 3,334

An abstract of this paper has been submitted to participate as a poster in the **ICPE 2014**, 30th International Conference on Pharmacoepidemiology & Therapeutic Risk Management, with the abstract number #433.

ABSTRACT

Background: The case crossover (CXO) and self-controlled case series (SCCS) designs are increasingly used in pharmacoepidemiology. In both, relative risk estimates are obtained within persons, implicitly controlling for time-fixed confounding variables.

Objectives: To examine the consistency of relative risk estimates of hip/femur fractures (HFF) associated with the use of benzodiazepines (BZD) across case-only designs in two databases (DBs), when a common protocol was applied.

<u>Methods</u>: CXO and SCCS studies were conducted in BIFAP (Spain) and CPRD (UK). Exposure to BZD was divided into non-use, current, recent and past use. For CXO, odds ratios (OR; 95%CI) of current use vs. non-use/past were estimated using conditional logistic regression adjusted for co-medications (AOR). For the SCCS, conditional Poisson regression was used to estimate incidence rate ratios (IRR; 95%CI) of current use vs. non/past-use, adjusted for age. To investigate possible event-exposure dependence the relative risk in the 30 days prior to first BZD exposure was also evaluated.

<u>**Results:</u>** In the CXO current use of BZD was associated with an increased risk of HFF in both DBs, $AOR_{BIFAP}=1.47$ (1.29-1.67) and $AOR_{CPRD}=1.55$ (1.41-1.70). In the SCCS, IRRs for current exposure was 0.79 (0.72-0.86) in BIFAP and 1.21 (1.13-1.30) in CPRD. However, when we considered separately the 30 day pre-exposure period, the IRR for current period was 1.43 (1.31-1.57) in BIFAP and 1.37 (1.27-1.47) in CPRD.</u>

<u>Conclusions</u>: CXO designs yielded consistent results across DBs, while initial SCCS analyses did not. Accounting for event-exposure dependence, estimates derived from SCCS were more consistent across DBs and designs.

Word count: 248

INTRODUCTION

Case only designs overcome some key confounding issues such as lack of information on potential confounders, and difficulties in selecting appropriate controls in numerous settings ¹. One common characteristic of those designs is that comparisons are within-person not between-persons, thereby controlling implicitly for all intrinsic factors, both measured and unmeasured, that remain constant over the study period. For these reasons they are increasingly being used in pharmacoepidemiology ².

The case crossover (CXO) method was developed by Maclure (1991), to investigate the risk of transient and immediate acute events ³. The particularity is that "controls" come from the person-time of the case. It uses the difference in exposure rates just before the event (the 'case moment') with those at other times ('controls moments') to estimate an odds ratio (OR) of the outcome associated with exposure. It depends on strong assumptions, being suitable for transient exposures with short term effects⁴. Hence, the intermittency of drug use and the length of the exposure time window may have an impact on the estimates obtained ². Also, as a conditional logistic regression model is employed with more than one control moment, distribution of exposures must be exchangeable between those periods to emulate a case-control design where the order of controls is irrelevant ⁵.

The self-controlled case series (SCCS) method was developed by Farrington (1995) to study the association between vaccination and adverse events ⁶. The SCCS follows the cohort design approach, it is derived from a Poisson distribution model by conditioning on an individual's total number of events and their exposure history ⁷.

The SCCS is based on several assumptions; one is that the occurrence of the event of interest does not influence the chance of subsequent exposure. However, in situations where the event could temporarily increase or decrease the likelihood of exposure, a valid approach is to separately categorise a short period of time before exposure, thereby removing this time from the reference category (baseline or period of no exposure) to avoid a biased event rate in that period.

Since the designs share some features but follow a different approach, we assessed whether they reached similar results across electronic healthcare records databases (DBs) from the United Kingdom (UK) and Spain following the same protocol and

methodology. As a case study we used the well-established association^{8,9} of benzodiazepines and related drugs (BZD) with hip/femur fractures (HFF). BZD are often used intermittently and with these case-only designs some confounding such as frailty could be addressed.

The present research was undertaken within the frame of the Pharmacoepidemiological Research on Outcomes of Therapeutics by a European Consortium (IMI-PROTECT) project (http://www.imi-protect.eu/).

PATIENTS AND METHODS

The study was performed in two primary care DBs: The UK Clinical Practice Research Datalink (CPRD GOLD)¹⁰, and "Base de datos para la Investigación Farmacoepidemiológica en Atención Primaria" (BIFAP) from Spain. These DBs have been described in detail elsewhere¹¹. The protocol was registered in The European Network of Centres for Pharmacoepidemiolgy and Pharmacovigilance, ENCePP¹². A blinding procedure was maintained until results were made available to the coordinating centre at Utrecht University, the Netherlands.

Study population

The study period was considered from the 1st January 2001 until 31st December 2009. All data were used when the practices were considered "Up to (research) Standard" (a marker of data quality). Patients who had at least one year of registration with the general practitioner (GP), were ≥ 18 years old, and were 12 months free of HFF were included in the study population. All patients were required to have a recorded diagnosis of HFF during the study period, i.e. they were all "cases". For the SCCS, patients were required to have 6 months free of BZD prescriptions before entering the study to restrict the population to new users. This criterion was not applied for the CXO to ensure all case or control moments had the opportunity to be exposed to BZD. Patients could enter at any time they fulfilled the criteria above. The start date was the date patients met the cited criteria.

Case definition

HFF was searched in the BIFAP database using the International Classification of

Primary Care: ICPC-2, code L75 and in CPRD using READ codes (Table S1 online). In BIFAP, cases were identified through free-text (in addition to codes). For that reason, a review of all cases was carried out for validation. As a result, similar to the companion Cohort/NCC paper¹³, 30% of cases were excluded (of them, about 15% due to high-energy trauma, 60% due to other fractures (i.e. pelvis), and the remaining patients did not have a clear date of the event). Such a revision was not feasible in the CPRD, but previous validation confirmed 91% of recorded hip fractures in the CPRD¹⁴. In patients with a history of past HFF, a minimum of 12 months must have elapsed between the current episode and any previous fracture to ensure these represented separate events.

Exposure definition

BZD was the exposure of interest, comprising all those classified as anxiolytics, hypnotics and related drugs in the Anatomical Therapeutic Chemical (ATC) classification¹⁵. (Supplementary Table S2 online). Related drugs (Z-drugs and clomethiazole) were included in this research because their therapeutic actions are similar to benzodiazepines¹⁶.

Duration of each prescription was estimated based on the prescribed amount and daily dose. The expected duration of use was calculated following the methods of Gardarsdottir et al¹⁷. When a gap of more than 30 days occurred between the theoretical end date of a prescription and the date of the subsequent prescription, exposure was considered to be discontinuous, and a new treatment episode was considered.

The person-time of each patient was divided according to their exposure into periods of current, recent, past and non-use. Thus, current use was the period from the start of a BZD prescription until 30 days after the estimated end date of the supply; recent use was the period up to 60 days after current use; past use was the period after recent use until the patient became exposed again or the end of follow-up; non-use was the period between the start date and the first BZD prescription within the study period. Combined non-use and past use was considered the reference category or baseline (Figure 1). For the SCCS, current use was further divided into five risk time windows: 1-30, 31-60, 61-182, 183-365 and >365 days. BZD are thought to increase the risk of fractures during

the early stages of treatment^{18,19} and this was taken into account when defining exposure time windows.

For the CXO, each case serves as its own control, and up to four control moments were defined at 91, 182, 273 and 365 days prior to the HFF (case moment). This method assumes that the baseline risk for an exposure is constant, and this assumption was tested using up to four control periods per case, improving the precision of the effect size, and the efficiency by using the whole year prior to the event²⁰.

For each patient, exposure at the case moment was compared to exposure at control moments. In addition for this design, the current use period was further categorized as single use of anxiolytics, single use of hypnotics, and use of both.

Potential confounders

These studies are part of a common protocol where four analytical study designs were performed to investigate the same study question (http://www.encepp.eu/encepp/viewResource.htm?id=6179).

In the CXO, all medications mentioned in the protocol (See Table S3 online) were considered as potential confounders. Indicator terms for medication use were added to the model denoting the absence or presence of prescriptions of each separate type of medication listed in Table S3, within the 91 days prior to the case or control moments.

In the SCCS, age was considered as the most important potential confounder, given its strong association with fracture risk²¹ and given that many relevant unmeasured factors are likely to be age-related (e.g. frailty or increase in severity of underlying diseases) as well as related to BZD pattern of use.

Analysis

Analyses in BIFAP were performed using Stata®-11, in CPRD analyses were performed using SAS v9.2 for the CXO and Stata®-10 for the SCCS.

In the CXO, conditional logistic regression was used to estimate the relative risk in terms of ORs with corresponding 95% confidence intervals (CI).

In the SCCS, conditional Poisson regression was used to estimate the relative risk in terms of incidence rate ratios (IRRs) with corresponding 95% CI²².

To examine potential event-exposure dependence, a pre-exposure time risk window was created in the SCCS with a length of 30 days, allowing us to examine whether an incident HFF has a short term impact on the likelihood of being prescribed a BZD. IRR were estimated excluding this pre-exposure time of 30 days from the reference category in a sensitivity analysis.

RESULTS

Case Crossover

Characteristics of study populations (BIFAP and CPRD)

In BIFAP, 5,412 cases were included, with a similar mean age of 78 (\pm 13) years old. From these, 85% contributed four control moments (Table 1). In CPRD, a total of 12,853 cases of HFF were included as the study population, with a mean age (\pm SD) of 79 (\pm 13) years old. From these, 88% were also registered in the DB during the four control moments. Distribution by sex was similar in both DBs, 78% females and 22% males. The characteristics of patients are described in Table S4 online.

Effect of BZD (BIFAP and CPRD)

Crude ORs (95%CI) and adjusted OR (AORs) (95%CI) for current use of BZD, compared to past/non-use, were similar between DBs: OR=1.70 (1.50-1.92), AOR=1.47 (1.29-1.67) in BIFAP and OR=1.75 (1.60-1.92), AOR=1.55 (1.41-1.70) in CPRD (Figure 2).

Effect of BZD treatment duration in CPRD

In CPRD, although the highest relative risk was observed within the first 30 days of treatment AOR (95%CI): 1.70 (1.49-1.94), a model accounting for duration class did not provide a significantly better fit to the data than one considering presence/absence of BZD exposure alone (chi-square for comparison of $-2\log L$ scores = 6.82, DF = 4, p = 0.15) (Figure 3).

Self-Controlled Case Series

Characteristics of study populations (BIFAP and CPRD)

In CPRD, a total of 8,333 cases were included as the study population and a total of 4,450 cases were included in BIFAP. In both populations the age and gender distribution was similar; 77% and 74% were females in BIFAP and CPRD respectively. The mean age at first exposure to BZD was about 76 years old in both DBs. The percentage of HFF occurring during the exposure to BZD (current use) was higher in BIFAP (35%) than in CPRD (22%), and the median duration of the observation period was shorter in BIFAP (5.4 years) than in CPRD (7.0 years). Of 8,333 patients exposed to BZD in CPRD, 4,790 had only a single continuous period of BZD exposure compared to 3,543 patients (42.52%) who had intermittent BZD use. In the same way, of 4,450 patients exposed to BZD in BIFAP, 1,782 had only a single continuous period of BZD use.

Effect of BZD and related drugs

Adjusted IRR of HFF associated with current use was 1.21 (1.13-1.30) in CPRD and 0.79 (0.72-0.86) in BIFAP in analyses ignoring the potential for event-exposure dependence. In CPRD, an apparent decreasing trend of risk with duration of treatment was observed, ranging from 1.42 (1.27-1.59) in the first 30 days of use to 0.89 (0.79-1.02) with >365 days of use. In BIFAP, no increased risk was observed in any time window category (Table 2).

Sensitivity analysis of event-exposure dependence

When a 30 day pre-exposure window was removed from the reference period, an increased risk was observed across all exposure period time windows. The highest risk was exhibited by the pre-exposure time window, with 2.52 (95%CI: 2.30-2.76) and 6.47 (95%CI: 5.91-7.09) adjusted for age, in CPRD and BIFAP, respectively. Excluding this pre-exposure time from the reference category we observed in BIFAP a marked change in the magnitude of the estimates, over all exposure time windows, reaching an IRR of 1.43 (1.31-1.57) when current use was aggregated in just one category. Such increment was less for CPRD varying from 1.21 (1.13-1.30) to 1.37 (1.27-1.47) in the current use category (Table 3).

DISCUSSION

Under PROTECT's framework of Pharmacoepidemiology studies, four analytical designs were performed in different databases focusing on the methodological aspects of the studies rather than the clinical consequences of the association under investigation. Two case-only designs, studying the association of BZD with HFF are presented here. The results of the cohort and nested case-control (NCC) studies for the same association are presented elsewhere¹³.

CXO study

Crude and AORs were similar between databases. Other CXO studies showed similar associations. Neutel et al ²³, for example, found a crude OR = 1.7, 95%CI: 1.0-2.9, for exposure to BZD and Berry et al ²⁴ found an AOR = 1.66, 95%CI: 1.45-1.90 associated with the use of non-BZD hypnotics.

Concerning the *effect of BZD subgroup*, in both DBs the highest risk was observed in patients taking both anxiolytics and hypnotics, similar to the results seen with other study designs evaluated in PROTECT ¹³. As falls and fractures are dose-related adverse effects ²⁵, the use of several drugs could be seen as equivalent to the use of a higher dose. Alternatively, this could partly be related to the higher severity of the underlying conditions of these patients.

Regarding the *effect of BZD treatment duration* in CPRD, although the highest relative risk was observed within the first 30 days of treatment AOR (95%CI): 1.70 (1.49-1.94), a duration effect was not supported by formal test (p=0.15). There is a lack of published articles exploring this short-term effect of BZD and related drugs with this design. This method assumes immediate and transient effect as well as intermittent exposures and the power to detect the effect of continuous treatment may be limited. Possible explanations for increasing or decreasing the risk with duration of treatment have been discussed previously¹³.

In BIFAP, it was not possible to examine duration of use in this design because data available before the study period were insufficient for assessing all duration categories.

SCCS study

An increased risk of HFF with the use of BZD was observed in CPRD but not in any exposure category in initial analyses after adjusting for age in BIFAP (Table 2).

However, within these analyses, we found evidence of a strong but temporary dependence of event and exposure implying that some patients who sustained a HFF were prescribed a BZD shortly after the event. This dependence violates one of the key assumptions of this design. Separating a 30 day period from the reference category, the results in the SCCS were similar to the CXO in both BIFAP and CPRD, again suggesting an increased fracture risk associated with exposure to BZD in all current use windows.

Gibson et al 22 also used a pre-exposure time to assess the risk of motor vehicle crashes with BZD, and found elevated risks (IRR= 1.94, 99% CI: 1.62, 2. 32). A similar situation was observed by Lai C et al 14 studying the risk of HFF associated with alpha blockers using a SCCS design.

Comparison across all designs

Both traditional (cohort and NCC) and case only designs suggested an increased risk of HFF associated with current use of BZD. However, designs differed in the magnitude of risk with traditional designs showing slightly lower relative risks (RR) than case-only designs. Differences observed between designs might be due to the fact that chronic users of BZD with no unexposed observation time are excluded from the estimated RR in the case only designs, but can contribute in cohort and NCC analyses. Results must be interpreted in the light of these differences and in some instances, case only results may be more accurately generalised to intermittent users. If chronic users of BZD had a lower risk than short term users, explained by a better adaptation of regular users to those drugs or by the consequence of 'healthy user effect'²⁶, traditional designs would be expected to yield lower RR estimates than case-only designs. Conversely, traditional designs estimate between-person RR, while case-only estimate within-person RR^{27,28}, which may not be necessarily of the same magnitude due to unmeasured factors difficult to adjust for such as severity of underlying diseases, or frailty. Such factors may increase the risk of fall and fractures and may make physicians reluctant to prescribe

BZD (e.g. confounding by contraindication). This confounding would lead to an underestimate of the relative risk of HFF associated with BZD use. In case-only designs, time invariant confounding factors are implicitly controlled for by design, although a confounding by transient changes in other factors cannot be excluded.

The fact that the cohort/NCC analyses were restricted to BZD users with a reference category of past-use, and therefore, all patients were exposed at least once to the drug of interest, made the comparison between cohort members more similar than if an external cohort of non-users had been used. In contrast, a reference category of non-use was appropriate for the case-only analyses, as differences between persons are removed by design.

Results obtained with both case-only designs were similar, although the precision of the estimates was higher in the SCCS than in the CXO which may be consider as potential advantage of the former.

The experience of comparing different designs using the same source population is limited. The study of Madigan et al²⁹, part of the Observational Medical Outcomes Partnership (OMOP) project, studied this drug-event pair employing a SCCS and a cohort design within the same data source, and compared the results across ten DBs. Seven out of ten DBs found no increased risk of HFF associated with BZD use, when a SCCS was employed. However, this study was not specific to BZD-HFF, and explored 53 drug-event pairs under a surveillance perspective rather than specifically addressing this pair in a formal hypothesis testing study with a pair specific protocol.

There are some publications comparing designs yielding different results, although studying different associations^{30,31}. In most articles, relative risk estimates with case only designs were lower than those obtained with cohort or NCC designs, with authors generally concluding that the higher estimates obtained using these designs may be due to between-person confounding.

Strengths and limitations

We only had access to prescribing data, rather than the precise dates on which medication was actually taken. It is therefore possible that exposure periods are misclassified to some extent, with both exposed and unexposed periods affected to some

degree. The effect of this would tend to bias results towards the null, and so it is possible that we have underestimated any real effect of treatment with BZD.A major strength of this research is the use of a common protocol allowing the use of harmonized methods and definitions across DBs, aiding the direct comparison of results.

In general, case-only designs are limited by their underlying assumptions. In this study, the assumption of independence between event and exposure in the SCCS design was not met but was subsequently corrected for by the use of a pre-exposure risk period²².

In our case only two DBs have been employed with just one drug-event association, so results might not be extrapolated to other settings and certainly not be generalised to other drug-event pairs.

CONCLUSIONS

CXO designs yielded consistent results across DBs. Once we accounted for the event-exposure dependence, estimates derived from SCCS were also consistent across DBs and across designs. Case-only designs may offer better control for time invariant confounding factors than traditional designs and are a useful choice when intrinsic factors may represent relevant confounding, and when the effects of transient exposures are to be measured. Care is needed to ensure the underlying assumptions of these designs are met and to interpret the results obtained as they may not always generalise to patients receiving continuous treatment with the medication being assessed.

These studies together with the cohort and case control analyses have shown that performing multi-site studies using a common protocol provides useful comparisons across countries and across designs, contributing to a better understanding of potential differences between pharmacoepidemiological studies used to assess drug safety.

REFERENCES

1 DO TI

1	
2	
3	
4	
5	
5	
6	
7	
8	
õ	
9	
10	
11	
12	
12	
13	
14	
15	
16	
17	
10	
10	
19	
20	
$^{-}2$ 3 4 5 6 7 8 9 10 11 2 13 14 15 16 7 18 9 20 21 22 32 4 5 6 7 8 9 10 11 2 3 34 35 6 7 8 9 10 11 2 23 24 5 26 27 28 29 30 1 32 3 34 35 6 37 8 39 0	
22	
22	
23	
24	
25	
26	
20	
27	
28	
29	
30	
30	
31	
32	
33	
3/	
04	
35	
36	
37	
20	
50	
39	
-10	
41	
42	
43	
44	
45	
46	
40 47	
48	
49	
50	
51	
51	
52	
53	
54	
55	
55	
56	
57	
58	
59	
55	

1.	Smeeth L, Donnan PT, Cook DG. The use of primary care databases: case- control and case-only designs. <i>Fam Pract</i> . Oct 2006;23(5):597-604.
2.	Delaney JA, Suissa S. The case-crossover study design in
	pharmacoepidemiology. Stat Methods Med Res. Feb 2009;18(1):53-65.
3.	Maclure M. The case-crossover design: a method for studying transient effects
	on the risk of acute events. Am J Epidemiol. Jan 15 1991;133(2):144-153.
4.	Hebert C, Delaney JA, Hemmelgarn B, Levesque LE, Suissa S. Benzodiazepines
	and elderly drivers: a comparison of pharmacoepidemiological study designs.
	Pharmacoepidemiol Drug Saf. Aug 2007;16(8):845-849.
5.	Farrington CP. Control without separate controls: evaluation of vaccine safety
	using case-only methods. Vaccine. May 7 2004;22(15-16):2064-2070.
6.	Whitaker HJ, Farrington CP, Spiessens B, Musonda P. Tutorial in biostatistics:
	the self-controlled case series method. Statistics in medicine. May 30
	2006;25(10):1768-1797.
7.	Farrington CPaW, H. J. Semiparametric analysis of case series data. Journal of
	the Royal Statistical Society. Nov 2006 2006;55(5):553-594.
8.	Ray WA, Griffin MR, Downey W. Benzodiazepines of long and short
	elimination half-life and the risk of hip fracture. JAMA. Dec 15
	1989;262(23):3303-3307.
9.	Cumming RG, Le Couteur DG. Benzodiazepines and risk of hip fractures in
	older people: a review of the evidence. CNS Drugs. 2003;17(11):825-837.
10.	Williams T vsT, Puri S, et al. Recent advances in the utility and use of the
	General Practice Research Database as an example of a UK Primary Care Data
	resource Therapeutic Advances in Drug Safety. 2012;3 (2):89-99
11.	Abbing-Karahagopian V, Kurz X, de Vries F, et al. Bridging Differences in
	Outcomes of Pharmacoepidemiological Studies: Design and First Results of the
	Protect Project. Curr Clin Pharmacol. Nov 11 2013.
12.	ENCePP ENoCfPaP. ENCePP (European Network of Centres for
	Pharmacoepidemiology and Pharmacovigilance).
	http://www.encepp.eu/encepp/studiesDatabase.jsp. Accessed Oct 2012.

- 13. Requena G, Huerta C, Gardarsdottir H, et al. Hip/femur fractures associated with the use of BZDs (benzodiazepines anxiolytics, hypnotics and related drugs): A methodological approach to assess consistencies across databases. Pharmacoepidemiol Drug Safety. 2015(Supplement).
- Van Staa TP, Leufkens HG, Abenhaim L, Zhang B, Cooper C. Use of oral 14. corticosteroids and risk of fractures. J Bone Miner Res. Jun 2000;15(6):993-1000.
- 15. WHO CCfDSM. Anatomical Therapeutic Chemical (ATC) Classification system. 2013; http://www.whocc.no/atc_ddd_index/. Accessed September, 2014.
- 16. Terzano MG, Rossi M, Palomba V, Smerieri A, Parrino L. New drugs for insomnia: comparative tolerability of zopiclone, zolpidem and zaleplon. Drug Saf. 2003;26(4):261-282.
- Gardarsdottir H, Souverein PC, Egberts TC, Heerdink ER. Construction of drug 17. treatment episodes from drug-dispensing histories is influenced by the gap length. J Clin Epidemiol. Apr 2010;63(4):422-427.
- Zint K, Haefeli WE, Glynn RJ, Mogun H, Avorn J, Sturmer T. Impact of drug 18. interactions, dosage, and duration of therapy on the risk of hip fracture

1 2		
2 3 4		as S
5	19.	W
6 7		re fr
8 9	20.	N
10		ci 1
11 12	21.	V
13 14	22.	ir G
15		S
16 17		p N
18 19	23.	Ν
20 21	24.	P B
22		h
23 24	25.	2 F
25 26		Ν
27	26.	S o
28 29	27	J_{0}
30 31	27.	N u
32	20	Ja
33 34	28.	M h
35 36	29.	L N
37	29.	h
38 39	20	2 Г
40 41	30.	D p:
42	31.	d R
43 44	51.	р р
45 46		re
47		
48 49		
50 51		
52		
53 54		
55 56		
57		
58 59		

associated with benzodiazepine use in older adults. *Pharmacoepidemiol Drug Saf.* Dec 2010;19(12):1248-1255.

- 19. Wang PS, Bohn RL, Glynn RJ, Mogun H, Avorn J. Hazardous benzodiazepine regimens in the elderly: effects of half-life, dosage, and duration on risk of hip fracture. *Am J Psychiatry*. Jun 2001;158(6):892-898.
- 20. Mittleman MA, Maclure M, Robins JM. Control sampling strategies for casecrossover studies: an assessment of relative efficiency. *Am J Epidemiol*. Jul 1 1995;142(1):91-98.
- 21. van Staa TP, Dennison EM, Leufkens HG, Cooper C. Epidemiology of fractures in England and Wales. *Bone*. Dec 2001;29(6):517-522.
- 22. Gibson JE, Hubbard RB, Smith CJ, Tata LJ, Britton JR, Fogarty AW. Use of self-controlled analytical techniques to assess the association between use of prescription medications and the risk of motor vehicle crashes. *Am J Epidemiol*. Mar 15 2009;169(6):761-768.
- 23. Neutel CI, Perry S, Maxwell C. Medication use and risk of falls. *Pharmacoepidemiol Drug Saf.* Mar 2002;11(2):97-104.
- 24. Berry SD, Lee Y, Cai S, Dore DD. Nonbenzodiazepine sleep medication use and hip fractures in nursing home residents. *JAMA internal medicine*. May 13 2013;173(9):754-761.
- 25. File SE. Behavioural pharmacology of benzodiazepines. *Prog Neuropsychopharmacol Biol Psychiatry*. 1984;8(1):19-31.
- 26. Shrank WH, Patrick AR, Brookhart MA. Healthy user and related biases in observational studies of preventive interventions: a primer for physicians. *Journal of general internal medicine*. May 2011;26(5):546-550.
- 27. Maclure M, Fireman B, Nelson JC, et al. When should case-only designs be used for safety monitoring of medical products? *Pharmacoepidemiol Drug Saf.* Jan 2012;21 Suppl 1:50-61.
- 28. Maclure M. 'Why me?' versus 'why now?'--differences between operational hypotheses in case-control versus case-crossover studies. *Pharmacoepidemiol Drug Saf.* Aug 2007;16(8):850-853.
- 29. Madigan D, Ryan PB, Schuemie M, et al. Evaluating the impact of database heterogeneity on observational study results. *Am J Epidemiol*. Aug 15 2013;178(4):645-651.
- 30. Douglas IJ, Evans SJ, Hingorani AD, et al. Clopidogrel and interaction with proton pump inhibitors: comparison between cohort and within person study designs. *BMJ*. 2012;345:e4388.
- 31. Ravera S, van Rein N, de Gier JJ, de Jong-van den Berg LT. A comparison of pharmacoepidemiological study designs in medication use and traffic safety research. *Eur J Epidemiol.* Jun 2012;27(6):473-481.

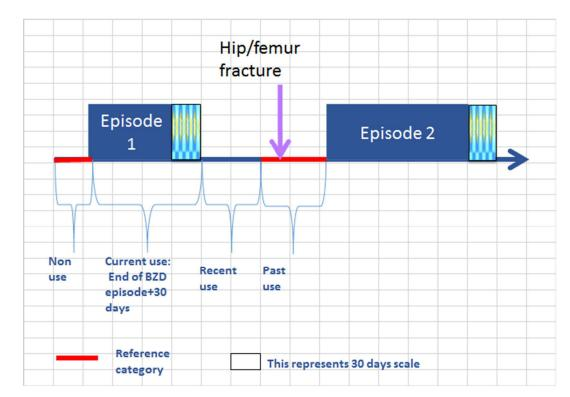
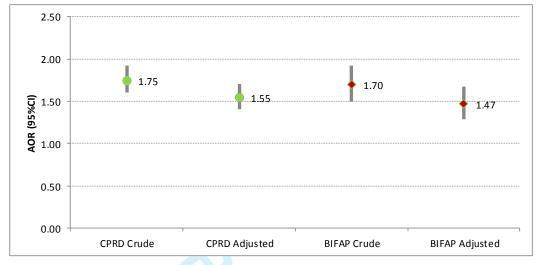


Figure 1. Structure of exposure definition. The follow-up continued beyond the date of hip/femur fracture only for the SCCS.

Table 1. Number of cases and its control moments participating in case-crossover study in BIFAP and CPRD.

		cases with M ls (N%)	Number of cases with at lea M controls (N%)				
Control Moments(M)	CPRD	BIFAP	CPRD	BIFAP			
1	530 (4.1)	267 (4.7)	12,853 (100)	5,412 (100)			
2	474 (3.7)	272 (4.8)	12,323 (95.9)	5,145 (95.1)			
3	492 (3.8)	274 (4.8)	11,849 (92.2)	4,873 (90.0)			
4	11,357 (88.4)	4,599 (80.6)	11,357 (88.4)	4,599 (85.0)			

Figure 2. Crude and co-medication adjusted risk of hip/femur fracture associated to current use of BZD. Case-crossover study.



		CPI	RD			BIFA	AP	
	Cas N=12		Sum of o N=48		Case N=5,4		Sum of co N=20,0	
	Ν	%	Ν	%	Ν	%	Ν	%
Non/past use	7838	60.98	31567	65.25	2493	46.06	9928	49.57
Recent use	610	4.75	1256	2.60	367	6.78	1020	5.09
Current use	4405	34.27	15559	32.16	2552	47.15	9081	45.34

2.5

2

1.5

1

0.5

0

AOR (95%CI)

Cases, N(%)

 Σ controls, N(%)

1.70

1-30d

377 (8.84)

1,036 (2.14)

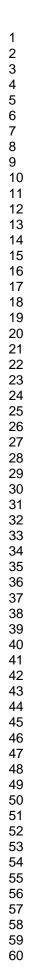


Figure 3. Co-medication adjusted risk of hip/femur fracture associated to duration of current use of BZD in CPRD. Case-crossover study.

1.44

31-60d

284 (6.66)

1,724 (3.56)

1.53

490 (11.49)

2,962 (6.12)

61-182d

.58

428 (10.03)

1,480 (3.06)

183-365d

1.37

2,687 (62.99)

10,079 (20.83)

>365d


Table 2. Risk of hip/femur fracture associated with current use of BZD from SCCS studies in BIFAP and CPRD without adjustment for event-exposure dependence.

			BII	FAP (N	N=4,45	0)					CPRD (N=8,333)							
	Model Crude			Model Adjusted by age					Mo	odel Cru	ıde	Model Adjusted by age						
	Cases	Follow up days	IRR	IC(9	5%)	IRR IC(95%)		Cases	Follow up days	IRR	IC(9	IC(95%)		IC(95%)				
Past/Non-use	2,615	5,169,915	1.00	-	-	1.00	-	-	6,060	15,769,427	1.00	-	-	1.00	-	-		
Recent use	292	476,872	1.14	1.00	1.29	0.97	0.85	1.10	439	792,974	1.42	1.28	1.57	1.26	1.14	1.39		
Current use	1,543	2,945,532	1.02	0.94	1.11	0.79	0.72	0.86	1,834	3,274,091	1.55	1.45	1.66	1.21	1.13	1.30		
1-30 days	213	409,985	0.92	0.80	1.07	0.79	0.68	0.92	342	510,624	1.59	1.42	1.78	1.42	1.27	1.59		
31-60 days	201	362,943	0.99	0.85	1.15	0.85	0.73	0.99	253	425,445	1.44	1.27	1.64	1.27	1.11	1.44		
61-182 days	314	614,880	0.93	0.82	1.06	0.75	0.66	0.86	383	647,956	1.48	1.33	1.66	1.19	1.06	1.33		
183-365 days	246	437,601	1.11	0.95	1.29	0.83	0.71	0.96	300	498,354	1.66	1.46	1.89	1.20	1.05	1.37		
>365 days	569	1,120,123	1.28	1.12	1.47	0.73	0.63	0.84	556	1,191,712	1.62	1.43	1.82	0.89	0.79	1.02		
	•									5								

Table 3. Risk of hip/femur fracture associated with current use of BZD from SCCS studies in BIFAP and CPRD including adjustment for event- exposure dependence.									

			BIFA	AP (N=	4,450)	CPRD (N=8,333)									
			Мос	lel Cru	ıde	Model A	Adjus age	ted by			M	odel Cr	ude		el Adju by age	
	Case s	Follow up days	IRR	IC(95	5%)	IRR		95%)	Cases	Follow up days	IRR	IC(9	5%)	IRR	IC(9	
Past/Non-use	1,898	4,941,912	1.00	-	-	1.00	-	-	5,549	15,344,912	1	-	-	1	-	-
Recent use	172	361,218	1.37	1.16	1.60	1.21	1.03	1.42	401	712,289	1.58	1.43	1.76	1.41	1.27	1.57
Current use	1,543	2,945,532	1.77	1.62	1.93	1.43	1.31	1.57	1,834	3,274,091	1.75	1.63	1.87	1.37	1.27	1.47
1-30 days	213	409,985	1.58	1.36	1.83	1.40	1.21	1.62	342	510,624	1.79	1.60	2.00	1.59	1.42	1.78
31-60 days	201	362,943	1.69	1.45	1.97	1.49	1.28	1.74	253	425,445	1.62	1.43	1.85	1.42	1.25	1.62
61-182 days	314	614,880	1.63	1.43	1.86	1.37	1.20	1.57	383	647,956	1.68	1.50	1.89	1.35	1.20	1.51
183-365 days	246	437,601	1.95	1.68	2.27	1.53	1.32	1.79	300	498,354	1.88	1.65	2.14	1.36	1.19	1.55
>365 days	569	1,120,123	2.27	1.97	2.60	1.42		1.65	556	1,191,712	1.83	1.62	2.06	1.02	0.90	1.16
Pre-exposure period	837	343,657	7.17	6.55	7.84	6.47	5.91	7.09	549	505,200	2.83	2.59	3.11	2.52	2.30	2.76
					-					5				I		

Official Journal of the ternational Society for



CONFLICT OF INTEREST DISCLOSURE

The Editors of Pharmacoepidemiology and Drug Safety recognize that most studies in pharmacoepidemiology cost money and thus pose a potential conflict of interest. As a conflict of interest may affect the assessment or judgment of an author, we ask that <u>all</u> authors (not just the Corresponding Author) complete the following form.

For Co-authors: Please complete questions 4-10. Completed forms should be saved, and emailed as an attachment to the Corresponding Author.

For Corresponding Authors: Please complete all questions. It is the responsibility of the Corresponding Author to submit completed forms on behalf of all co-authors via Manuscript Central at the point of manuscript submission.

Corresponding author only (Co-authors go to Question 4):

POTENTIAL STUDY INTERPRETATION CONFLICTS

- 1. Some or all of the data that were used in this study were provided by a company with a vested interest in the product being studied. Please delete as necessary Yes NO N/A
- 2. The sponsor of this project had the right of commenting but the authors retained the right to accept or reject comments or suggestions.
- The sponsor of this project had the right of final editing and/or approval of the manuscript submitted.
 Yes NO N/A

Corresponding author and Co-authors:

POTENTIAL FINANCIAL CONFLICTS

- 4. I, my spouse, or one of my dependent children is an employee of a company whose product is being studied.
- 5. I, my spouse, or one of my dependent children has significant equity interest (>USD 10,000) in the company that owns the product being studied. Yes NO N/A

- 6. In the past three years I have:
- been paid as a consultant (or in a similar capacity) by a company with a vested interest in the
 product being studied, on issues related to the product being studied; No
- been paid as a consultant (or in a similar capacity by a company with a vested interest in the product being studies, on issues unrelated to the product being studied; No
- received research or educational support from a company with a vested interest in the product(s) being studied.
- A company whose product is being studied has provided funding to support the work on this project.
 Yes

If you have answered YES to any of the above questions, or if you have additional personal, commercial or academic conflicts of interest, please draft a statement to publish with the article, e.g., AB has been reimbursed by Safe Drug Ltd. for international conference attendance.

Indrew Bate is an employee and shareholding Phizer

8. Manuscript title (first six words are sufficient)

DO CASE-ONLY DESIGNS YIELD CONSISTENT RESULTS ACROSS DESIGN AND DIFFERENT DATABASES? A CASE STUDY OF HIP FRACTURES AND BENZODIAZEPINES

9. Author's full name (a separate form must be submitted for each author)

Andrew Bate

10. In checking this box, I confirm I have completed this form to the best of my knowledge.

This form is available online by clicking here





CONFLICT OF INTEREST DISCLOSURE

The Editors of *Pharmacoepidemiology and Drug Safety* recognize that most studies in pharmacoepidemiology cost money and thus pose a potential conflict of interest. As a conflict of interest may affect the assessment or judgment of an author, we ask that **all** authors (not just the Corresponding Author) complete the following form.

For Co-authors: Please complete questions 4-10. Completed forms should be saved, and emailed as an attachment to the Corresponding Author.

For Corresponding Authors: Please complete all questions. It is the responsibility of the Corresponding Author to submit completed forms on behalf of all co-authors via Manuscript Central at the point of manuscript submission.

Corresponding author only (Co-authors go to Question 4):

POTENTIAL STUDY INTERPRETATION CONFLICTS

- 1. Some or all of the data that were used in this study were provided by a company with a vested interest in the product being studied. n/a
- 2. The sponsor of this project had the right of commenting but the authors retained the right to accept or reject comments or suggestions. n/a
- 3. The sponsor of this project had the right of final editing and/or approval of the manuscript submitted.

Corresponding author and Co-authors:

POTENTIAL FINANCIAL CONFLICTS

- 4. I, my spouse, or one of my dependent children is an employee of a company whose product is being studied. No
- 5. I, my spouse, or one of my dependent children has significant equity interest (>USD 10,000) in the company that owns the product being studied. No

- 6. In the past three years I have:
- been paid as a consultant (or in a similar capacity) by a company with a vested interest in the product being studied, on issues related to the product being studied; No
- been paid as a consultant (or in a similar capacity by a company with a vested interest in the product being studies, on issues unrelated to the product being studied; No
- received research or educational support from a company with a vested interest in the product(s) being studied.
- 7. A company whose product is being studied has provided funding to support the work on this project. No

If you have answered YES to any of the above questions, or if you have additional personal, commercial or academic conflicts of interest, please draft a statement to publish with the article. e.g., AB has been reimbursed by Safe Drug Ltd. for international conference attendance.

8. Manuscript title (first six words are sufficient)

DO CASE-ONLY DESIGNS YIELD CONSISTENT RESULTS ACROSS DESIGN AND DIFFERENT DATABASES? A CASE STUDY OF HIP FRACTURES AND BENZODIAZEPINES

9. Author's full name (a separate form must be submitted for each author)

ARTURO ALVAREZ GUTIERREZ

10. In checking this box, I confirm I have completed this form to the best of my knowledge.

This form is available online by clicking here





CONFLICT OF INTEREST DISCLOSURE

The Editors of *Pharmacoepidemiology and Drug Safety* recognize that most studies in pharmacoepidemiology cost money and thus pose a potential conflict of interest. As a conflict of interest may affect the assessment or judgment of an author, we ask that **all** authors (not just the Corresponding Author) complete the following form.

For Co-authors: Please complete questions 4-10. Completed forms should be saved, and emailed as an attachment to the Corresponding Author.

For Corresponding Authors: Please complete all questions. It is the responsibility of the Corresponding Author to submit completed forms on behalf of all co-authors via Manuscript Central at the point of manuscript submission.

Corresponding author only (Co-authors go to Question 4):

POTENTIAL STUDY INTERPRETATION CONFLICTS

- 1. Some or all of the data that were used in this study were provided by a company with a vested interest in the product being studied. n/a
- 2. The sponsor of this project had the right of commenting but the authors retained the right to accept or reject comments or suggestions. n/a
- 3. The sponsor of this project had the right of final editing and/or approval of the manuscript submitted.

Corresponding author and Co-authors:

POTENTIAL FINANCIAL CONFLICTS

- 4. I, my spouse, or one of my dependent children is an employee of a company whose product is being studied. No
- 5. I, my spouse, or one of my dependent children has significant equity interest (>USD 10,000) in the company that owns the product being studied. No

- 6. In the past three years I have:
- been paid as a consultant (or in a similar capacity) by a company with a vested interest in the product being studied, on issues related to the product being studied; No
- been paid as a consultant (or in a similar capacity by a company with a vested interest in the product being studies, on issues unrelated to the product being studied; No
- received research or educational support from a company with a vested interest in the product(s) being studied.
- 7. A company whose product is being studied has provided funding to support the work on this project. No

If you have answered YES to any of the above questions, or if you have additional personal, commercial or academic conflicts of interest, please draft a statement to publish with the article. e.g., AB has been reimbursed by Safe Drug Ltd. for international conference attendance.

8. Manuscript title (first six words are sufficient)

DO CASE-ONLY DESIGNS YIELD CONSISTENT RESULTS ACROSS DESIGN AND DIFFERENT DATABASES? A CASE STUDY OF HIP FRACTURES AND BENZODIAZEPINES

9. Author's full name (a separate form must be submitted for each author)

Consuelo Huerta

10. In checking this box, I confirm I have completed this form to the best of my knowledge.

This form is available online by clicking here





CONFLICT OF INTEREST DISCLOSURE

The Editors of *Pharmacoepidemiology and Drug Safety* recognize that most studies in pharmacoepidemiology cost money and thus pose a potential conflict of interest. As a conflict of interest may affect the assessment or judgment of an author, we ask that **all** authors (not just the Corresponding Author) complete the following form.

For Co-authors: Please complete questions 4-10. Completed forms should be saved, and emailed as an attachment to the Corresponding Author.

For Corresponding Authors: Please complete all questions. It is the responsibility of the Corresponding Author to submit completed forms on behalf of all co-authors via Manuscript Central at the point of manuscript submission.

Corresponding author only (Co-authors go to Question 4):

POTENTIAL STUDY INTERPRETATION CONFLICTS

- 1. Some or all of the data that were used in this study were provided by a company with a vested interest in the product being studied. n/a
- 2. The sponsor of this project had the right of commenting but the authors retained the right to accept or reject comments or suggestions. n/a
- 3. The sponsor of this project had the right of final editing and/or approval of the manuscript submitted.

Corresponding author and Co-authors:

POTENTIAL FINANCIAL CONFLICTS

- 4. I, my spouse, or one of my dependent children is an employee of a company whose product is being studied. No
- 5. I, my spouse, or one of my dependent children has significant equity interest (>USD 10,000) in the company that owns the product being studied. No

- 6. In the past three years I have:
- been paid as a consultant (or in a similar capacity) by a company with a vested interest in the product being studied, on issues related to the product being studied; No
- been paid as a consultant (or in a similar capacity by a company with a vested interest in the product being studies, on issues unrelated to the product being studied; No
- received research or educational support from a company with a vested interest in the product(s) being studied.
- 7. A company whose product is being studied has provided funding to support the work on this project. Yes

If you have answered YES to any of the above questions, or if you have additional personal, commercial or academic conflicts of interest, please draft a statement to publish with the article. e.g., AB has been reimbursed by Safe Drug Ltd. for international conference attendance.

The PROTECT (Pharmacoepidemiological Research on Outcomes of Therapeutics by a European ConsorTium, www.imi-protect.eu) project has received support from the Innovative Medicines Initiative Joint Undertaking (IMI JU) (www.imi.europa.eu) under Grant Agreement n° 115004, resources of which are composed of financial contribution from the European Union's Seventh Framework Programme (FP7/2007-2013) and EFPIA (European Federation of Pharmaceutical Industries and Association) companies' in-kind contribution. As a special form of the IMI JU grant, Utrecht University and University of Alcalá received a direct financial contribution from Pfizer and Astra-Zeneca, respectively. JL, DW, NB, RS, AB and RR belong to EFPIA member companies in the IMI JU and costs related to their part in the research were carried by the respective company as in-kind contribution under the IMI JU scheme. The views expressed are those of the authors only and not of their respective institution or company.

8. Manuscript title (first six words are sufficient)

DO CASE-ONLY DESIGNS YIELD CONSISTENT RESULTS ACROSS DESIGN AND DIFFERENT DATABASES? A CASE STUDY OF HIP FRACTURES AND BENZODIAZEPINES

9. Author's full name (a separate form must be submitted for each author)

Dave Webb

10. In checking this box, I confirm I have completed this form to the best of my knowledge.

This form is available online by <u>clicking here</u>

PDS Pharmacoepidemiology & Drug Safety



CONFLICT OF INTEREST DISCLOSURE

The Editors of *Pharmacoepidemiology and Drug Safety* recognize that most studies in pharmacoepidemiology cost money and thus pose a potential conflict of interest. As a conflict of interest may affect the assessment or judgment of an author, we ask that **all** authors (not just the Corresponding Author) complete the following form.

For Co-authors: Please complete questions 4-10. Completed forms should be saved, and emailed as an attachment to the Corresponding Author.

For Corresponding Authors: Please complete all questions. It is the responsibility of the Corresponding Author to submit completed forms on behalf of all co-authors via Manuscript Central at the point of manuscript submission.

Corresponding author only (Co-authors go to Question 4):

POTENTIAL STUDY INTERPRETATION CONFLICTS

- Some or all of the data that were used in this study were provided by a company with a vested interest in the product being studied.
- 2. The sponsor of this project had the right of commenting but the authors retained the right to accept or reject comments or suggestions. n/a
- 3. The sponsor of this project had the right of final editing and/or approval of the manuscript submitted.

Corresponding author and Co-authors:

POTENTIAL FINANCIAL CONFLICTS

- 4. I, my spouse, or one of my dependent children is an employee of a company whose product is being studied. No
- 5. I, my spouse, or one of my dependent children has significant equity interest (>USD 10,000) in the company that owns the product being studied. No

- 6. In the past three years I have:
- been paid as a consultant (or in a similar capacity) by a company with a vested interest in the product being studied, on issues related to the product being studied; No
- been paid as a consultant (or in a similar capacity by a company with a vested interest in the product being studies, on issues unrelated to the product being studied; No
- received research or educational support from a company with a vested interest in the product(s) being studied.
- 7. A company whose product is being studied has provided funding to support the work on this project. No

If you have answered YES to any of the above questions, or if you have additional personal, commercial or academic conflicts of interest, please draft a statement to publish with the article. e.g., AB has been reimbursed by Safe Drug Ltd. for international conference attendance.

8. Manuscript title (first six words are sufficient)


DO CASE-ONLY DESIGNS YIELD CONSISTENT RESULTS ACROSS DESIGN AND DIFFERENT DATABASES? A CASE STUDY OF HIP FRACTURES AND BENZODIAZEPINES


9. Author's full name (a separate form must be submitted for each author)

Elisa Martín

10. In checking this box, I confirm I have completed this form to the best of my knowledge.

This form is available online by <u>clicking here</u>





CONFLICT OF INTEREST DISCLOSURE

The Editors of *Pharmacoepidemiology and Drug Safety* recognize that most studies in pharmacoepidemiology cost money and thus pose a potential conflict of interest. As a conflict of interest may affect the assessment or judgment of an author, we ask that **all** authors (not just the Corresponding Author) complete the following form.

For Co-authors: Please complete questions 4-10. Completed forms should be saved, and emailed as an attachment to the Corresponding Author.

For Corresponding Authors: Please complete all questions. It is the responsibility of the Corresponding Author to submit completed forms on behalf of all co-authors via Manuscript Central at the point of manuscript submission.

Corresponding author only (Co-authors go to Question 4):

POTENTIAL STUDY INTERPRETATION CONFLICTS

- Some or all of the data that were used in this study were provided by a company with a vested interest in the product being studied.
- 2. The sponsor of this project had the right of commenting but the authors retained the right to accept or reject comments or suggestions. n/a
- 3. The sponsor of this project had the right of final editing and/or approval of the manuscript submitted.

Corresponding author and Co-authors:

POTENTIAL FINANCIAL CONFLICTS

- 4. I, my spouse, or one of my dependent children is an employee of a company whose product is being studied. No
- 5. I, my spouse, or one of my dependent children has significant equity interest (>USD 10,000) in the company that owns the product being studied. No

- 6. In the past three years I have:
- been paid as a consultant (or in a similar capacity) by a company with a vested interest in the product being studied, on issues related to the product being studied; No
- been paid as a consultant (or in a similar capacity by a company with a vested interest in the product being studies, on issues unrelated to the product being studied; No
- received research or educational support from a company with a vested interest in the product(s) being studied.
- 7. A company whose product is being studied has provided funding to support the work on this project. No

If you have answered YES to any of the above questions, or if you have additional personal, commercial or academic conflicts of interest, please draft a statement to publish with the article. e.g., AB has been reimbursed by Safe Drug Ltd. for international conference attendance.

8. Manuscript title (first six words are sufficient)

DO CASE-ONLY DESIGNS YIELD CONSISTENT RESULTS ACROSS DESIGN AND DIFFERENT DATABASES? A CASE STUDY OF HIP FRACTURES AND BENZODIAZEPINES

9. Author's full name (a separate form must be submitted for each author)

FRANCISCO J. DE ABAJO

10. In checking this box, I confirm I have completed this form to the best of my knowledge.

This form is available online by <u>clicking here</u>

PDS Pharmacoepidemiology & Drug Safety



CONFLICT OF INTEREST DISCLOSURE

The Editors of *Pharmacoepidemiology and Drug Safety* recognize that most studies in pharmacoepidemiology cost money and thus pose a potential conflict of interest. As a conflict of interest may affect the assessment or judgment of an author, we ask that **all** authors (not just the Corresponding Author) complete the following form.

For Co-authors: Please complete questions 4-10. Completed forms should be saved, and emailed as an attachment to the Corresponding Author.

For Corresponding Authors: Please complete all questions. It is the responsibility of the Corresponding Author to submit completed forms on behalf of all co-authors via Manuscript Central at the point of manuscript submission.

Corresponding author only (Co-authors go to Question 4):

POTENTIAL STUDY INTERPRETATION CONFLICTS

- 1. Some or all of the data that were used in this study were provided by a company with a vested interest in the product being studied. No
- 2. The sponsor of this project had the right of commenting but the authors retained the right to accept or reject comments or suggestions. Yes
- 3. The sponsor of this project had the right of final editing and/or approval of the manuscript submitted.

Corresponding author and Co-authors:

POTENTIAL FINANCIAL CONFLICTS

- 4. I, my spouse, or one of my dependent children is an employee of a company whose product is being studied. No
- 5. I, my spouse, or one of my dependent children has significant equity interest (>USD 10,000) in the company that owns the product being studied. No

- 6. In the past three years I have:
- been paid as a consultant (or in a similar capacity) by a company with a vested interest in the product being studied, on issues related to the product being studied; No
- been paid as a consultant (or in a similar capacity by a company with a vested interest in the product being studies, on issues unrelated to the product being studied; No
- received research or educational support from a company with a vested interest in the product(s) being studied.
- 7. A company whose product is being studied has provided funding to support the work on this project. No

If you have answered YES to any of the above questions, or if you have additional personal, commercial or academic conflicts of interest, please draft a statement to publish with the article. e.g., AB has been reimbursed by Safe Drug Ltd. for international conference attendance.

The PROTECT (Pharmacoepidemiological Research on Outcomes of Therapeutics by a European ConsorTium, www.imi-protect.eu) project has received support from the Innovative Medicines Initiative Joint Undertaking (IMI JU) (www.imi.europa.eu) under Grant Agreement n° 115004, resources of which are composed of financial contribution from the European Union's Seventh Framework Programme (FP7/2007-2013) and EFPIA (European Federation of Pharmaceutical Industries and Association) companies' in-kind contribution. As a special form of the IMI JU grant, Utrecht University and University of Alcalá received a direct financial contribution from Pfizer and Astra-Zeneca, respectively. JL, DW, NB, RS, AB and RR belong to EFPIA member companies in the IMI JU and costs related to their part in the research were carried by the respective company as in-kind contribution under the IMI JU scheme. The views expressed are those of the authors only and not of their respective institution or company.

8. Manuscript title (first six words are sufficient)

CASE-ONLY DESIGNS YIELD CONSISTENT RESULTS ACROSS DESIGN AND DIFFERENT DATABASES? A CASE STUDY OF HIP FRACTURES AND BENZODIAZEPINES

9. Author's full name (a separate form must be submitted for each author)

Gema Requena

10. In checking this box, I confirm I have completed this form to the best of my knowledge. $oxed{i}$

This form is available online by <u>clicking here</u>





CONFLICT OF INTEREST DISCLOSURE

The Editors of *Pharmacoepidemiology and Drug Safety* recognize that most studies in pharmacoepidemiology cost money and thus pose a potential conflict of interest. As a conflict of interest may affect the assessment or judgment of an author, we ask that **all** authors (not just the Corresponding Author) complete the following form.

For Co-authors: Please complete questions 4-10. Completed forms should be saved, and emailed as an attachment to the Corresponding Author.

For Corresponding Authors: Please complete all questions. It is the responsibility of the Corresponding Author to submit completed forms on behalf of all co-authors via Manuscript Central at the point of manuscript submission.

Corresponding author only (Co-authors go to Question 4):

POTENTIAL STUDY INTERPRETATION CONFLICTS

- 1. Some or all of the data that were used in this study were provided by a company with a vested interest in the product being studied. n/a
- 2. The sponsor of this project had the right of commenting but the authors retained the right to accept or reject comments or suggestions. n/a
- 3. The sponsor of this project had the right of final editing and/or approval of the manuscript submitted.

Corresponding author and Co-authors:

POTENTIAL FINANCIAL CONFLICTS

- 4. I, my spouse, or one of my dependent children is an employee of a company whose product is being studied. No
- 5. I, my spouse, or one of my dependent children has significant equity interest (>USD 10,000) in the company that owns the product being studied. No

- 6. In the past three years I have:
- been paid as a consultant (or in a similar capacity) by a company with a vested interest in the product being studied, on issues related to the product being studied; No
- been paid as a consultant (or in a similar capacity by a company with a vested interest in the product being studies, on issues unrelated to the product being studied; No
- received research or educational support from a company with a vested interest in the product(s) being studied.
- 7. A company whose product is being studied has provided funding to support the work on this project. Yes

If you have answered YES to any of the above questions, or if you have additional personal, commercial or academic conflicts of interest, please draft a statement to publish with the article. e.g., AB has been reimbursed by Safe Drug Ltd. for international conference attendance.

The PROTECT (Pharmacoepidemiological Research on Outcomes of Therapeutics by a European ConsorTium, www.imi-protect.eu) project has received support from the Innovative Medicines Initiative Joint Undertaking (IMI JU) (www.imi.europa.eu) under Grant Agreement n° 115004, resources of which are composed of financial contribution from the European Union's Seventh Framework Programme (FP7/2007-2013) and EFPIA (European Federation of Pharmaceutical Industries and Association) companies' in-kind contribution.

8. Manuscript title (first six words are sufficient)

DO CASE-ONLY DESIGNS YIELD CONSISTENT RESULTS ACROSS DESIGN AND DIFFERENT DATABASES? A CASE STUDY OF HIP FRACTURES AND BENZODIAZEPINES

9. Author's full name (a separate form must be submitted for each author)

Helga Gardarsdottir

10. In checking this box, I confirm I have completed this form to the best of my knowledge. igsquare

This form is available online by <u>clicking here</u>





CONFLICT OF INTEREST DISCLOSURE

The Editors of *Pharmacoepidemiology and Drug Safety* recognize that most studies in pharmacoepidemiology cost money and thus pose a potential conflict of interest. As a conflict of interest may affect the assessment or judgment of an author, we ask that **all** authors (not just the Corresponding Author) complete the following form.

For Co-authors: Please complete questions 4-10. Completed forms should be saved, and emailed as an attachment to the Corresponding Author.

For Corresponding Authors: Please complete all questions. It is the responsibility of the Corresponding Author to submit completed forms on behalf of all co-authors via Manuscript Central at the point of manuscript submission.

Corresponding author only (Co-authors go to Question 4):

POTENTIAL STUDY INTERPRETATION CONFLICTS

- 1. Some or all of the data that were used in this study were provided by a company with a vested interest in the product being studied. n/a
- 2. The sponsor of this project had the right of commenting but the authors retained the right to accept or reject comments or suggestions. n/a
- 3. The sponsor of this project had the right of final editing and/or approval of the manuscript submitted.

Corresponding author and Co-authors:

POTENTIAL FINANCIAL CONFLICTS

- 4. I, my spouse, or one of my dependent children is an employee of a company whose product is being studied. No
- 5. I, my spouse, or one of my dependent children has significant equity interest (>USD 10,000) in the company that owns the product being studied. No

- 6. In the past three years I have:
- been paid as a consultant (or in a similar capacity) by a company with a vested interest in the product being studied, on issues related to the product being studied; No
- been paid as a consultant (or in a similar capacity by a company with a vested interest in the product being studies, on issues unrelated to the product being studied; No
- received research or educational support from a company with a vested interest in the product(s) being studied.
- 7. A company whose product is being studied has provided funding to support the work on this project. No

If you have answered YES to any of the above questions, or if you have additional personal, commercial or academic conflicts of interest, please draft a statement to publish with the article. e.g., AB has been reimbursed by Safe Drug Ltd. for international conference attendance.

8. Manuscript title (first six words are sufficient)

DO CASE-ONLY DESIGNS YIELD CONSISTENT RESULTS ACROSS DESIGN AND DIFFERENT DATABASES? A CASE STUDY OF HIP FRACTURES AND BENZODIAZEPINES

9. Author's full name (a separate form must be submitted for each author)

Ian Douglas

10. In checking this box, I confirm I have completed this form to the best of my knowledge. \square

This form is available online by <u>clicking here</u>





CONFLICT OF INTEREST DISCLOSURE

The Editors of *Pharmacoepidemiology and Drug Safety* recognize that most studies in pharmacoepidemiology cost money and thus pose a potential conflict of interest. As a conflict of interest may affect the assessment or judgment of an author, we ask that **all** authors (not just the Corresponding Author) complete the following form.

For Co-authors: Please complete questions 4-10. Completed forms should be saved, and emailed as an attachment to the Corresponding Author.

For Corresponding Authors: Please complete all questions. It is the responsibility of the Corresponding Author to submit completed forms on behalf of all co-authors via Manuscript Central at the point of manuscript submission.

Corresponding author only (Co-authors go to Question 4):

POTENTIAL STUDY INTERPRETATION CONFLICTS

- 1. Some or all of the data that were used in this study were provided by a company with a vested interest in the product being studied. No
- 2. The sponsor of this project had the right of commenting but the authors retained the right to accept or reject comments or suggestions. Yes
- 3. The sponsor of this project had the right of final editing and/or approval of the manuscript submitted.

Corresponding author and Co-authors:

POTENTIAL FINANCIAL CONFLICTS

- 4. I, my spouse, or one of my dependent children is an employee of a company whose product is being studied. No
- 5. I, my spouse, or one of my dependent children has significant equity interest (>USD 10,000) in the company that owns the product being studied. No

- 6. In the past three years I have:
- been paid as a consultant (or in a similar capacity) by a company with a vested interest in the product being studied, on issues related to the product being studied; No
- been paid as a consultant (or in a similar capacity by a company with a vested interest in the product being studies, on issues unrelated to the product being studied; No
- received research or educational support from a company with a vested interest in the product(s) being studied.
- 7. A company whose product is being studied has provided funding to support the work on this project. Yes

If you have answered YES to any of the above questions, or if you have additional personal, commercial or academic conflicts of interest, please draft a statement to publish with the article. e.g., AB has been reimbursed by Safe Drug Ltd. for international conference attendance.

The PROTECT (Pharmacoepidemiological Research on Outcomes of Therapeutics by a European ConsorTium, www.imi-protect.eu) project has received support from the Innovative Medicines Initiative Joint Undertaking (IMI JU) (www.imi.europa.eu) under Grant Agreement n° 115004, resources of which are composed of financial contribution from the European Union's Seventh Framework Programme (FP7/2007-2013) and EFPIA (European Federation of Pharmaceutical Industries and Association) companies' in-kind contribution. As a special form of the IMI JU grant, Utrecht University and University of Alcalá received a direct financial contribution from Pfizer and Astra-Zeneca, respectively. JL, DW, NB, RS, AB and RR belong to EFPIA member companies in the IMI JU and costs related to their part in the research were carried by the respective company as in-kind contribution under the IMI JU scheme. The views expressed are those of the authors only and not of their respective institution or company.

8. Manuscript title (first six words are sufficient)

DO CASE-ONLY DESIGNS YIELD CONSISTENT RESULTS ACROSS DESIGN AND DIFFERENT DATABASES? A CASE STUDY OF HIP FRACTURES AND BENZODIAZEPINES

9. Author's full name (a separate form must be submitted for each author)

John Logie

10. In checking this box, I confirm I have completed this form to the best of my knowledge. igsqrmathing

This form is available online by <u>clicking here</u>

PDS Pharmacoepidemiology & Drug Safety



CONFLICT OF INTEREST DISCLOSURE

The Editors of *Pharmacoepidemiology and Drug Safety* recognize that most studies in pharmacoepidemiology cost money and thus pose a potential conflict of interest. As a conflict of interest may affect the assessment or judgment of an author, we ask that **all** authors (not just the Corresponding Author) complete the following form.

For Co-authors: Please complete questions 4-10. Completed forms should be saved, and emailed as an attachment to the Corresponding Author.

For Corresponding Authors: Please complete all questions. It is the responsibility of the Corresponding Author to submit completed forms on behalf of all co-authors via Manuscript Central at the point of manuscript submission.

Corresponding author only (Co-authors go to Question 4):

POTENTIAL STUDY INTERPRETATION CONFLICTS

- Some or all of the data that were used in this study were provided by a company with a vested interest in the product being studied.
- 2. The sponsor of this project had the right of commenting but the authors retained the right to accept or reject comments or suggestions. n/a
- 3. The sponsor of this project had the right of final editing and/or approval of the manuscript submitted.

Corresponding author and Co-authors:

POTENTIAL FINANCIAL CONFLICTS

- 4. I, my spouse, or one of my dependent children is an employee of a company whose product is being studied. No
- 5. I, my spouse, or one of my dependent children has significant equity interest (>USD 10,000) in the company that owns the product being studied. No

- 6. In the past three years I have:
- been paid as a consultant (or in a similar capacity) by a company with a vested interest in the product being studied, on issues related to the product being studied; No
- been paid as a consultant (or in a similar capacity by a company with a vested interest in the product being studies, on issues unrelated to the product being studied; No
- received research or educational support from a company with a vested interest in the product(s) being studied.
- 7. A company whose product is being studied has provided funding to support the work on this project. No

If you have answered YES to any of the above questions, or if you have additional personal, commercial or academic conflicts of interest, please draft a statement to publish with the article. e.g., AB has been reimbursed by Safe Drug Ltd. for international conference attendance.

8. Manuscript title (first six words are sufficient)

DO CASE-ONLY DESIGNS YIELD CONSISTENT RESULTS ACROSS DESIGN AND DIFFERENT DATABASES? A CASE STUDY OF HIP FRACTURES AND BENZODIAZEPINES

9. Author's full name (a separate form must be submitted for each author)

luis alberto garcia rodriguez

10. In checking this box, I confirm I have completed this form to the best of my knowledge.

This form is available online by <u>clicking here</u>

PDS Pharmacoepidemiology & Drug Safety



CONFLICT OF INTEREST DISCLOSURE

The Editors of *Pharmacoepidemiology and Drug Safety* recognize that most studies in pharmacoepidemiology cost money and thus pose a potential conflict of interest. As a conflict of interest may affect the assessment or judgment of an author, we ask that **all** authors (not just the Corresponding Author) complete the following form.

For Co-authors: Please complete questions 4-10. Completed forms should be saved, and emailed as an attachment to the Corresponding Author.

For Corresponding Authors: Please complete all questions. It is the responsibility of the Corresponding Author to submit completed forms on behalf of all co-authors via Manuscript Central at the point of manuscript submission.

Corresponding author only (Co-authors go to Question 4):

POTENTIAL STUDY INTERPRETATION CONFLICTS

- Some or all of the data that were used in this study were provided by a company with a vested interest in the product being studied.
- 2. The sponsor of this project had the right of commenting but the authors retained the right to accept or reject comments or suggestions. n/a
- 3. The sponsor of this project had the right of final editing and/or approval of the manuscript submitted.

Corresponding author and Co-authors:

POTENTIAL FINANCIAL CONFLICTS

- 4. I, my spouse, or one of my dependent children is an employee of a company whose product is being studied. No
- 5. I, my spouse, or one of my dependent children has significant equity interest (>USD 10,000) in the company that owns the product being studied. No

- 6. In the past three years I have:
- been paid as a consultant (or in a similar capacity) by a company with a vested interest in the product being studied, on issues related to the product being studied; No
- been paid as a consultant (or in a similar capacity by a company with a vested interest in the product being studies, on issues unrelated to the product being studied; No
- received research or educational support from a company with a vested interest in the product(s) being studied.
- 7. A company whose product is being studied has provided funding to support the work on this project. No

If you have answered YES to any of the above questions, or if you have additional personal, commercial or academic conflicts of interest, please draft a statement to publish with the article. e.g., AB has been reimbursed by Safe Drug Ltd. for international conference attendance.

MdG received indirect funding from Top Institute Pharma (NL) www.tipharma.com. This public private partnership (funding 50% Government, 25% Academia, 25% pharmaceutical industry) paid 50% of his salary for the Mondriaan project to connect health care databases in the Netherlands. Ended in June 2013

8. Manuscript title (first six words are sufficient)

DO CASE-ONLY DESIGNS YIELD CONSISTENT RESULTS ACROSS DESIGN AND DIFFERENT DATABASES? A CASE STUDY OF HIP FRACTURES AND BENZODIAZEPINES

9. Author's full name (a separate form must be submitted for each author)

Mark de Groot

10. In checking this box, I confirm I have completed this form to the best of my knowledge.

This form is available online by clicking here

PDS Pharmacoepidemiology & Drug Safety



CONFLICT OF INTEREST DISCLOSURE

The Editors of *Pharmacoepidemiology and Drug Safety* recognize that most studies in pharmacoepidemiology cost money and thus pose a potential conflict of interest. As a conflict of interest may affect the assessment or judgment of an author, we ask that **all** authors (not just the Corresponding Author) complete the following form.

For Co-authors: Please complete questions 4-10. Completed forms should be saved, and emailed as an attachment to the Corresponding Author.

For Corresponding Authors: Please complete all questions. It is the responsibility of the Corresponding Author to submit completed forms on behalf of all co-authors via Manuscript Central at the point of manuscript submission.

Corresponding author only (Co-authors go to Question 4):

POTENTIAL STUDY INTERPRETATION CONFLICTS

- Some or all of the data that were used in this study were provided by a company with a vested interest in the product being studied.
- 2. The sponsor of this project had the right of commenting but the authors retained the right to accept or reject comments or suggestions. n/a
- 3. The sponsor of this project had the right of final editing and/or approval of the manuscript submitted.

Corresponding author and Co-authors:

POTENTIAL FINANCIAL CONFLICTS

- 4. I, my spouse, or one of my dependent children is an employee of a company whose product is being studied. No
- 5. I, my spouse, or one of my dependent children has significant equity interest (>USD 10,000) in the company that owns the product being studied. No

- 6. In the past three years I have:
- been paid as a consultant (or in a similar capacity) by a company with a vested interest in the product being studied, on issues related to the product being studied; No
- been paid as a consultant (or in a similar capacity by a company with a vested interest in the product being studies, on issues unrelated to the product being studied; No
- received research or educational support from a company with a vested interest in the product(s) being studied.
- 7. A company whose product is being studied has provided funding to support the work on this project. No

If you have answered YES to any of the above questions, or if you have additional personal, commercial or academic conflicts of interest, please draft a statement to publish with the article. e.g., AB has been reimbursed by Safe Drug Ltd. for international conference attendance.

8. Manuscript title (first six words are sufficient)

DO CASE-ONLY DESIGNS YIELD CONSISTENT RESULTS ACROSS DESIGN AND DIFFERENT DATABASES? A CASE STUDY OF HIP FRACTURES AND BENZODIAZEPINES

9. Author's full name (a separate form must be submitted for each author)

Nada Boudiaf

10. In checking this box, I confirm I have completed this form to the best of my knowledge.

This form is available online by <u>clicking here</u>

PDS Pharmacoepidemiology & Drug Safety



CONFLICT OF INTEREST DISCLOSURE

The Editors of *Pharmacoepidemiology and Drug Safety* recognize that most studies in pharmacoepidemiology cost money and thus pose a potential conflict of interest. As a conflict of interest may affect the assessment or judgment of an author, we ask that **all** authors (not just the Corresponding Author) complete the following form.

For Co-authors: Please complete questions 4-10. Completed forms should be saved, and emailed as an attachment to the Corresponding Author.

For Corresponding Authors: Please complete all questions. It is the responsibility of the Corresponding Author to submit completed forms on behalf of all co-authors via Manuscript Central at the point of manuscript submission.

Corresponding author only (Co-authors go to Question 4):

POTENTIAL STUDY INTERPRETATION CONFLICTS

- Some or all of the data that were used in this study were provided by a company with a vested interest in the product being studied.
- 2. The sponsor of this project had the right of commenting but the authors retained the right to accept or reject comments or suggestions. n/a
- 3. The sponsor of this project had the right of final editing and/or approval of the manuscript submitted.

Corresponding author and Co-authors:

POTENTIAL FINANCIAL CONFLICTS

- 4. I, my spouse, or one of my dependent children is an employee of a company whose product is being studied. No
- 5. I, my spouse, or one of my dependent children has significant equity interest (>USD 10,000) in the company that owns the product being studied. No

- 6. In the past three years I have:
- been paid as a consultant (or in a similar capacity) by a company with a vested interest in the product being studied, on issues related to the product being studied; No
- been paid as a consultant (or in a similar capacity by a company with a vested interest in the product being studies, on issues unrelated to the product being studied; No
- received research or educational support from a company with a vested interest in the product(s) being studied.
- 7. A company whose product is being studied has provided funding to support the work on this project. No

If you have answered YES to any of the above questions, or if you have additional personal, commercial or academic conflicts of interest, please draft a statement to publish with the article. e.g., AB has been reimbursed by Safe Drug Ltd. for international conference attendance.

The PROTECT (Pharmacoepidemiological Research on Outcomes of Therapeutics by a European ConsorTium, www.imi-protect.eu) project has received support from the Innovative Medicines Initiative Joint Undertaking (IMI JU) (www.imi.europa.eu) under Grant Agreement n° 115004, resources of which are composed of financial contribution from the European Union's Seventh Framework Programme (FP7/2007-2013) and EFPIA (European Federation of Pharmaceutical Industries and Association) companies' in-kind contribution. As a special form of the IMI JU grant, Utrecht University and University of Alcalá received a direct financial contribution from Pfizer and Astra-Zeneca, respectively.

The division of Pharmacoepidemiology & Clinical Pharmacology employing O.H. Klungel received Top Institute Pharma Grant T6.101 Mondriaan unrestricted grant for pharmacoepidemiological research.

8. Manuscript title (first six words are sufficient)

DO CASE-ONLY DESIGNS YIELD CONSISTENT RESULTS ACROSS DESIGN AND DIFFERENT DATABASES? A CASE STUDY OF HIP FRACTURES AND BENZODIAZEPINES

9. Author's full name (a separate form must be submitted for each author)

Olaf Klungel

10. In checking this box, I confirm I have completed this form to the best of my knowledge. igsqrmathing

This form is available online by <u>clicking here</u>





CONFLICT OF INTEREST DISCLOSURE

The Editors of *Pharmacoepidemiology and Drug Safety* recognize that most studies in pharmacoepidemiology cost money and thus pose a potential conflict of interest. As a conflict of interest may affect the assessment or judgment of an author, we ask that **all** authors (not just the Corresponding Author) complete the following form.

For Co-authors: Please complete questions 4-10. Completed forms should be saved, and emailed as an attachment to the Corresponding Author.

For Corresponding Authors: Please complete all questions. It is the responsibility of the Corresponding Author to submit completed forms on behalf of all co-authors via Manuscript Central at the point of manuscript submission.

Corresponding author only (Co-authors go to Question 4):

POTENTIAL STUDY INTERPRETATION CONFLICTS

- 1. Some or all of the data that were used in this study were provided by a company with a vested interest in the product being studied. n/a
- 2. The sponsor of this project had the right of commenting but the authors retained the right to accept or reject comments or suggestions. n/a
- 3. The sponsor of this project had the right of final editing and/or approval of the manuscript submitted.

Corresponding author and Co-authors:

POTENTIAL FINANCIAL CONFLICTS

- 4. I, my spouse, or one of my dependent children is an employee of a company whose product is being studied. Yes
- 5. I, my spouse, or one of my dependent children has significant equity interest (>USD 10,000) in the company that owns the product being studied. Yes

- 6. In the past three years I have:
- been paid as a consultant (or in a similar capacity) by a company with a vested interest in the product being studied, on issues related to the product being studied; No
- been paid as a consultant (or in a similar capacity by a company with a vested interest in the product being studies, on issues unrelated to the product being studied; No
- received research or educational support from a company with a vested interest in the product(s) being studied.
- 7. A company whose product is being studied has provided funding to support the work on this project. Yes

If you have answered YES to any of the above questions, or if you have additional personal, commercial or academic conflicts of interest, please draft a statement to publish with the article. e.g., AB has been reimbursed by Safe Drug Ltd. for international conference attendance.

RR is an employee and shareholder of Pfizer, Inc. The views expressed herein are those of the authors and not necessarily those of Pfizer, Inc.

8. Manuscript title (first six words are sufficient)

DO CASE-ONLY DESIGNS YIELD CONSISTENT RESULTS ACROSS DESIGN AND DIFFERENT DATABASES? A CASE STUDY OF HIP FRACTURES AND BENZODIAZEPINES

9. Author's full name (a separate form must be submitted for each author)

Robert F. Reynolds

10. In checking this box, I confirm I have completed this form to the best of my knowledge. \square

This form is available online by <u>clicking here</u>





CONFLICT OF INTEREST DISCLOSURE

The Editors of *Pharmacoepidemiology and Drug Safety* recognize that most studies in pharmacoepidemiology cost money and thus pose a potential conflict of interest. As a conflict of interest may affect the assessment or judgment of an author, we ask that **all** authors (not just the Corresponding Author) complete the following form.

For Co-authors: Please complete questions 4-10. Completed forms should be saved, and emailed as an attachment to the Corresponding Author.

For Corresponding Authors: Please complete all questions. It is the responsibility of the Corresponding Author to submit completed forms on behalf of all co-authors via Manuscript Central at the point of manuscript submission.

Corresponding author only (Co-authors go to Question 4):

POTENTIAL STUDY INTERPRETATION CONFLICTS

- 1. Some or all of the data that were used in this study were provided by a company with a vested interest in the product being studied. n/a
- 2. The sponsor of this project had the right of commenting but the authors retained the right to accept or reject comments or suggestions. n/a
- 3. The sponsor of this project had the right of final editing and/or approval of the manuscript submitted.

Corresponding author and Co-authors:

POTENTIAL FINANCIAL CONFLICTS

- 4. I, my spouse, or one of my dependent children is an employee of a company whose product is being studied. No
- 5. I, my spouse, or one of my dependent children has significant equity interest (>USD 10,000) in the company that owns the product being studied. No

- 6. In the past three years I have:
- been paid as a consultant (or in a similar capacity) by a company with a vested interest in the product being studied, on issues related to the product being studied; No
- been paid as a consultant (or in a similar capacity by a company with a vested interest in the product being studies, on issues unrelated to the product being studied; No
- received research or educational support from a company with a vested interest in the product(s) being studied.
- 7. A company whose product is being studied has provided funding to support the work on this project. No

If you have answered YES to any of the above questions, or if you have additional personal, commercial or academic conflicts of interest, please draft a statement to publish with the article. e.g., AB has been reimbursed by Safe Drug Ltd. for international conference attendance.

8. Manuscript title (first six words are sufficient)

DO CASE-ONLY DESIGNS YIELD CONSISTENT RESULTS ACROSS DESIGN AND DIFFERENT DATABASES? A CASE STUDY OF HIP FRACTURES AND BENZODIAZEPINES

9. Author's full name (a separate form must be submitted for each author)

Rocío González González

10. In checking this box, I confirm I have completed this form to the best of my knowledge. \square

This form is available online by <u>clicking here</u>





CONFLICT OF INTEREST DISCLOSURE

The Editors of *Pharmacoepidemiology and Drug Safety* recognize that most studies in pharmacoepidemiology cost money and thus pose a potential conflict of interest. As a conflict of interest may affect the assessment or judgment of an author, we ask that **all** authors (not just the Corresponding Author) complete the following form.

For Co-authors: Please complete questions 4-10. Completed forms should be saved, and emailed as an attachment to the Corresponding Author.

For Corresponding Authors: Please complete all questions. It is the responsibility of the Corresponding Author to submit completed forms on behalf of all co-authors via Manuscript Central at the point of manuscript submission.

Corresponding author only (Co-authors go to Question 4):

POTENTIAL STUDY INTERPRETATION CONFLICTS

- 1. Some or all of the data that were used in this study were provided by a company with a vested interest in the product being studied. n/a
- 2. The sponsor of this project had the right of commenting but the authors retained the right to accept or reject comments or suggestions. n/a
- 3. The sponsor of this project had the right of final editing and/or approval of the manuscript submitted.

Corresponding author and Co-authors:

POTENTIAL FINANCIAL CONFLICTS

- 4. I, my spouse, or one of my dependent children is an employee of a company whose product is being studied. No
- 5. I, my spouse, or one of my dependent children has significant equity interest (>USD 10,000) in the company that owns the product being studied. No

- 6. In the past three years I have:
- been paid as a consultant (or in a similar capacity) by a company with a vested interest in the product being studied, on issues related to the product being studied; No
- been paid as a consultant (or in a similar capacity by a company with a vested interest in the product being studies, on issues unrelated to the product being studied; No
- received research or educational support from a company with a vested interest in the product(s) being studied.
- 7. A company whose product is being studied has provided funding to support the work on this project. Yes

If you have answered YES to any of the above questions, or if you have additional personal, commercial or academic conflicts of interest, please draft a statement to publish with the article. e.g., AB has been reimbursed by Safe Drug Ltd. for international conference attendance.

Raymond G. Schlienger is an employee of Novartis Pharma AG

8. Manuscript title (first six words are sufficient)

DO CASE-ONLY DESIGNS YIELD CONSISTENT RESULTS ACROSS DESIGN AND DIFFERENT DATABASES? A CASE STUDY OF HIP FRACTURES AND BENZODIAZEPINES

9. Author's full name (a separate form must be submitted for each author)

Raymond G. Schlienger

10. In checking this box, I confirm I have completed this form to the best of my knowledge.

This form is available online by <u>clicking here</u>

Table S1 online- ICPC-2 and READ Codes for hip/femur fracture (BIFAP and CPRD databases)

CODES	HIP/FEMUR FRACTURES	
ICPC-2		
L75	Fracture: femur	
READ	HIP FRACTURES	
7K1L400	CLOSED REDUCTION OF FRACTURE OF HIP	
S3000	FRACTURE OF NECK OF FEMUR	
S3011	HIP FRACTURE	
S300.00	CLOSED FRACTURE PROXIMAL FEMUR, TRANSCERVICAL	
S300000	Cls # prox femur, intracapsular section, unspecified	
S300100	CLOSED FRACTURE PROXIMAL FEMUR, TRANSEPIPHYSEAL	
S300200	CLOSED FRACTURE PROXIMAL FEMUR, MIDCERVICAL SECTION	
S300300	CLOSED FRACTURE PROXIMAL FEMUR, BASICERVICAL	
S300311	CLOSED FRACTURE, BASE OF NECK OF FEMUR	
S300400	CLOSED FRACTURE HEAD OF FEMUR	
S300500	Cls # prox femur, subcapital, Garden grade unspec.	
S300600	CLOSED FRACTURE PROXIMAL FEMUR, SUBCAPITAL, GARDEN GRADE I	
S300700	CLOSED FRACTURE PROXIMAL FEMUR, SUBCAPITAL, GARDEN GRADE II	
S300800	CLOSED FRACTURE PROXIMAL FEMUR, SUBCAPITAL, GARDEN GRADE III	
S300900	CLOSED FRACTURE PROXIMAL FEMUR, SUBCAPITAL, GARDEN GRADE IV	
S300A00	CLOSED FRACTURE OF FEMUR, UPPER EPIPHYSIS	
S300y00	CLOSED FRACTURE PROXIMAL FEMUR, OTHER TRANSCERVICAL	
S300y11	CLOSED FRACTURE OF FEMUR, SUBCAPITAL	
S300z00	CLOSED FRACTURE PROXIMAL FEMUR, TRANSCERVICAL, NOS	
S301.00	OPEN FRACTURE PROXIMAL FEMUR, TRANSCERVICAL	
S301000	Opn # proximal femur, intracapsular section, unspecified	
S301100	OPEN FRACTURE PROXIMAL FEMUR, TRANSEPIPHYSEAL	
S301200 S301300	OPEN FRACTURE PROXIMAL FEMUR, MIDCERVICAL SECTION	
S301300 S301311	OPEN FRACTURE PROXIMAL FEMUR, BASICERVICAL OPEN FRACTURE BASE OF NECK OF FEMUR	
S301311 S301400	OPEN FRACTURE HEAD, FEMUR	
\$301400 \$301500	OPEN FRACTURE PROXIMAL FEMUR, SUBCAPITAL, GARDEN GRADE UNSPEC	
S301600	OPEN FRACTURE PROXIMAL FEMUR, SUBCAPITAL, GARDEN GRADE I	
S301700	OPEN FRACTURE PROXIMAL FEMUR, SUBCAPITAL, GARDEN GRADE II	
S301800	OPEN FRACTURE PROXIMAL FEMUR, SUBCAPITAL, GARDEN GRADE III	
S301900	OPEN FRACTURE PROXIMAL FEMUR, SUBCAPITAL, GARDEN GRADE IV	
S301A00	OPEN FRACTURE OF FEMUR, UPPER EPIPHYSIS	
S301y00	OPEN FRACTURE PROXIMAL FEMUR, OTHER TRANSCERVICAL	
S301y11	OPEN FRACTURE OF FEMUR, SUBCAPITAL	
S301z00	OPEN FRACTURE PROXIMAL FEMUR, TRANSCERVICAL, NOS	
S302.00	CLOSED FRACTURE OF PROXIMAL FEMUR, PERTROCHANTERIC	
S302000	Cls # proximal femur, trochanteric section, unspecified	
S302011	CLOSED FRACTURE OF FEMUR, GREATER TROCHANTER	
S302012	CLOSED FRACTURE OF FEMUR, LESSER TROCHANTER	
S302100	CLOSED FRACTURE PROXIMAL FEMUR, INTERTROCHANTERIC, TWO PART	
S302200	CLOSED FRACTURE PROXIMAL FEMUR, SUBTROCHANTERIC	
S302300	Cls # proximal femur, intertrochanteric, comminuted	
S302400	CLOSED FRACTURE OF FEMUR, INTERTROCHANTERIC	

1
2
3
2 3 4 5 6 7 8
5
6
7
<i>'</i>
8
9
10
11
12
12
13
14
15
16
17
10
10
19
20
21
22
9 9 10 11 12 13 14 15 16 17 18 19 21 22 24 25 26 27 28 29 31
20
24
25
26
27
28
28 29 30 31 32 33
29
30
01
32 33 34 35 36 37 38
33
24
34
35
36
37
38
39
40
41
42
43
44
45
46
47
48
49
50
51
52
53
54
55
56
57
58
59
60
00

S302z00	Cls # of proximal femur, pertrochanteric section, NOS		
S303.00	OPEN FRACTURE OF PROXIMAL FEMUR, PERTROCHANTERIC		
S303011	OPEN FRACTURE OF FEMUR, GREATER TROCHANTER		
S303012	OPEN FRACTURE OF FEMUR, LESSER TROCHANTER		
S303100	OPEN FRACTURE PROXIMAL FEMUR, INTERTROCHANTERIC, TWO PART		
S303200	OPEN FRACTURE PROXIMAL FEMUR, SUBTROCHANTERIC		
S303300	OPEN FRACTURE PROXIMAL FEMUR, INTERTROCHANTERIC, COMMINUTED		
S303400	OPEN FRACTURE OF FEMUR, INTERTROCHANTERIC		
S303z00	OPEN FRACTURE OF PROXIMAL FEMUR, PERTROCHANTERIC, NOS		
S304.00	PERTROCHANTERIC FRACTURE		
S305.00	SUBTROCHANTERIC FRACTURE		
S30w.00	CLOSED FRACTURE OF UNSPECIFIED PROXIMAL FEMUR		
S30x.00	OPEN FRACTURE OF UNSPECIFIED PROXIMAL FEMUR		
S30y.00	CLOSED FRACTURE OF NECK OF FEMUR NOS		
\$30y.11	HIP FRACTURE NOS		
\$30z.00	OPEN FRACTURE OF NECK OF FEMUR NOS		
S4E00	FRACTURE-DISLOCATION OR SUBLUXATION HIP		
S4E0.00	CLOSED FRACTURE-DISLOCATION, HIP JOINT		
S4E1.00	OPEN FRACTURE-DISLOCATION, HIP JOINT		
S4E2.00	CLOSED FRACTURE-SUBLUXATION, HIP JOINT		
S4E3.00	OPEN FRACTURE-SUBLUXATION, HIP JOINT		
READ	FEMUR FRACTURES		
7K1G200	Primary open reduction+external fixation of femoral fracture		
7K1L500	CLOSED REDUCTION OF FRACTURE OF FEMUR		
K7805F	REDUCTION CLOSED FRACTURE FEMUR		
K7815F	REDUCTION OPEN FRACTURE FEMUR		
S3100	OTHER FRACTURE OF FEMUR		
S310.00	CLOSED FRACTURE OF FEMUR, SHAFT OR UNSPECIFIED PART		
S310000	CLOSED FRACTURE OF FEMUR, UNSPECIFIED PART		
S310100	CLOSED FRACTURE SHAFT OF FEMUR		
S310011	Thigh fracture NOS		
S310012	Upper leg fracture NOS		
S310100	Closed fracture shaft of femur		
S310z00	Closed fracture of shaft or unspecified part, NOS		
S311.00	OPEN FRACTURE OF FEMUR, SHAFT OR UNSPECIFIED PART		
S311000	OPEN FRACTURE OF FEMUR, UNSPECIFIED PART		
S311100	OPEN FRACTURE SHAFT OF FEMUR		
S311z00	OPEN FRACTURE OF FEMUR, SHAFT OR UNSPECIFIED PART, NOS		
S312.00	CLOSED FRACTURE DISTAL FEMUR		
S312.11	CLOSED FRACTURE OF FEMUR, DISTAL END		
S312000	CLOSED FRACTURE OF DISTAL FEMUR, UNSPECIFIED		
S312100	Closed fracture of femoral condyle, unspecified		
S312200	CLOSED FRACTURE OF FEMUR, LOWER EPIPHYSIS		
S312300	CLOSED FRACTURE DISTAL FEMUR, SUPRACONDYLAR		
S312400	CLOSED FRACTURE DISTAL FEMUR, MEDIAL CONDYLE		
S312500	CLOSED FRACTURE DISTAL FEMUR, LATERAL CONDYLE		
S312600	CLOSED FRACTURE DISTAL FEMUR, BICONDYLAR (T-Y FRACTURE)		
S312x00	CLOSED FRACTURE DISTAL FEMUR, COMMINUTED/INTRA-ARTICULAR		
S312z00	CLOSED FRACTURE OF DISTAL FEMUR NOT OTHERWISE SPECIFIED		
S313.00	OPEN FRACTURE DISTAL FEMUR		
\$313.11	OPEN FRACTURE OF FEMUR, DISTAL END		
S313000	OPEN FRACTURE DISTAL FEMUR, UNSPECIFIED		

2	
3	
4	
4	
5	
ē	
6	
7	
0	
0	
9	
10	
10	
11	
12	
12	
13	
1/	
14	
15	
16	
47	
17	
$\begin{array}{c} 2 \\ 3 \\ 4 \\ 5 \\ 6 \\ 7 \\ 8 \\ 9 \\ 10 \\ 11 \\ 2 \\ 3 \\ 4 \\ 5 \\ 6 \\ 7 \\ 8 \\ 9 \\ 10 \\ 11 \\ 2 \\ 11 \\ 10 \\ 11 \\ 10 \\ 2 \\ 12 \\ 2 \\ 2 \\ 2 \\ 2 \\ 2 \\ 2 \\ 2 \\ $	
40	
19	
20	
Z1	
22	
20	
23	
24	
25	
25	
26	
27	
21	
28	
20	
29	
30	
21	
51	
32	
33	
00	
34	
35	
00	
36	
37	
07	
38	
39	
40	
40	
41	
42	
43	
44	
44	
45	
46	
40	
47	
48	
-10	
49	
50 51	
51	
52	
51 52 53	
53	
53 54	
55 56 57 58	
56	
57	
58	
00	

S313100	OPEN FRACTURE OF FEMORAL CONDYLE, UNSPECIFIED
S313200	OPEN FRACTURE OF FEMUR, LOWER EPIPHYSIS
S313300	OPEN FRACTURE DISTAL FEMUR, SUPRACONDYLAR
S313400	OPEN FRACTURE DISTAL FEMUR, MEDIAL CONDYLE
S313500	OPEN FRACTURE DISTAL FEMUR, LATERAL CONDYLE
S313600	OPEN FRACTURE DISTAL FEMUR, BICONDYLAR (T-Y FRACTURE)
S313x00	OPEN FRACTURE DISTAL FEMUR, COMMINUTED/INTRA-ARTICULAR
S313z00	OPEN FRACTURE OF DISTAL FEMUR NOT OTHERWISE SPECIFIED
S314.00	FRACTURE OF SHAFT OF FEMUR
S315.00	FRACTURE OF LOWER END OF FEMUR
S31z.00	FRACTURE OF FEMUR, NOS
S3x2.00	MULTIPLE FRACTURES OF FEMUR
SC3D400	SEQUELAE OF FRACTURE OF FEMUR
Syu7200	[X]FRACTURES OF OTHER PARTS OF FEMUR

4	
1	
2	
3	
5	
4	
5	
č	
6	
7	
Q	
0	
9	
10	
44	
11	
12	
12	
13	
14	
15	
16	
10	
3 4 5 6 7 8 9 10 11 2 13 14 15 16 17 8	
18	
40	
19	
20	
21	
21	
19 20 21 22 23 24 25 26 27 28 29 30 31 32 33 4 35 36 37 38	
23	
24	
24	
25	
26	
20	
27	
28	
20	
29	
30	
31	
22	
32	
33	
34	
07	
35	
36	
27	
51	
38	
39	
40	
41	
42	
43	
44	
45	
46	
47	
48	
49	
50	
52	
53	
54	
55	
56	
57	
58	
59	
60	

ATC code Name		Defined Daily Dose DDD	Unit	Half-life*	
N05B	N05B				
N05BA01	diazepam	10	mg	Long (>24)	
N05BA02	chlordiazepoxide	30	mg	Long (>24)	
N05BA03	medazepam	20	mg	Long (>24)	
N05BA04	oxazepam	50	mg	Intermediate (8-24)	
N05BA05	potassium clorazepate	20	mg	Long (>24)	
N05BA06	lorazepam	2.5	mg	Intermediate (8-24)	
N05BA07	adinazolam		U	Short (<8)	
N05BA08	bromazepam	10	mg	Intermediate (8-24)	
N05BA09	clobazam	20	mg	Intermediate (8-24)	
N05BA10	ketazolam		mg	Intermediate (8-24)	
N05BA11	prazepam	30	mg	Long (>24)	
N05BA12	alprazolam	1	mg	Intermediate (8-24)	
N05BA13	halazepam	0.1	g	Long (>24)	
N05BA14	pinazepam	0.1	mg	Intermediate (8-24)	
N05BA15	camazepam	30	mg	Intermediate (8-24)	
N05BA16	nordazepam	15		Long (24)	
N05BA17		0.75	mg	Long (>24)	
N05BA19			Short (<8)		
N05BA21			mg	Short (<8)	
N05CD	clotiazepam mg Short		Short (<o)< td=""></o)<>		
N05CD01			ma	Long(>24)	
N05CD02	nitrazepam	30 5	mg	Long (>24) Long(>24)	
N05CD02	flunitrazepam	1	mg		
N05CD04	estazolam	3	mg	Intermediate (8-24)	
N05CD05	triazolam	0.25	mg	Intermediate (8-24) Short(<8)	
N05CD06	lormetazepam	0.25	mg	Intermediate(8-24)	
N05CD07			Intermediate(8-24)		
N05CD08	midazolam	15	mg mg	Short(<8)	
N05CD09	brotizolam	0.25	mg	Short (<8)	
N05CD10	quazepam	15	mg	Long(>24)	
N05CD11			Intermediate(8-24)		
N05CF	· · · · · ·		B		
N05CF01	zopiclone* 7.5 mg Short (Short (<8)		
N05CF02	zolpidem*	10	mg	Short (<8)	
N05CF03	zaleplon	10	mg	Short (<8)	
N05CM					
N05CM02	Clomethiazole	1.5	g		

* Half life definitions: Short (<8); Intermediate (8-24), Long (>24)

Table S3 online – List of medication codes included as potential confounders

ATC code	
H02AB	Glucocorticoids
M05BA01	etidronic acid
M05BA02	clodronic acid
M05BA03	pamidronic acid
M05BA04	alendronic acid
M05BA05	tiludronic acid
M05BA06	ibandronic acid
G03XC01	raloxifene
H05AA	Parathyroid hormones and analogues
M05BX03	Strontium ranelate
A11CC04	calcitriol
A11CC05	colecalciferol
	calcium+ colecalciferol
A11CC06	calcifediol
H05BA	Calcitonin preparations
N06AA	Non-selective monoamine reuptake inhibitors
N06AB	Selective serotonin reuptake inhibitors
N05A	Antipsychotics
N05AA	Phenothiazine with aliphatic side-chain
N05AB	Phenothiazines with piperazine structure
N05AC	Phenothiazines with piperidine structure
N05AD	Butyrophenone derivatives
N05AE	Indole derivatives
N05AF	Thioxanthene derivative
N05AG	Diphenylbutylpiperidine derivatives
N05AH	Diazepines, oxazepines, thiazepines and oxepines
N05AL	Benzamides
N05AN	Lithium
N05AX	Other antipsychotics
N04	Anti-Parkinson drugs
N04A	Anticholinergic agents
N04AA	Tertiary amines
N04AB	Ethers chemically close to antihistamine
N04AC	Ethers of tropine or tropine derivatives
N04B	Dopaminergic agents
N04BA	Dopa and dopa derivatives
N04BB	Adamantane derivatives
N04BC	Dopamine agonists
N04BD	Monoamine oxidase B inhibitors
N04BD N04BX	Other dopaminergic agents
N03A	Antiepileptics
N03AA	Barbiturates and derivatives
NO3AB	Hydantoin derivatives
N03AC	Oxazolidine derivatives
N03AD	Succinimide derivatives
NO3AD	Benzodiazepine derivatives
	Carboxamide derivatives
N03AF	

2		
3	N03AG	Fatty acid derivatives
4	N03AX	Other antiepileptics
5 6	R03BA	Glucocorticoids
7	R03BA01	Beclometasone
8	R03BA02	Budesonide
9	R03BA03	Flunisolide
10	R03BA04	Betamethasone
11	R03BA05	Fluticasone
12 13	R03BA06	Triamcinolone
14	R03BA07	Mometasone
15	R03BA08	Ciclesonide
16	N05BB	Diphenylmethane derivatives (sedating)
17	R03A	Adrenergics, inhalants
18	R03AC	Selective beta-2-adrenoreceptor agonists
19 20	ROJAK	Adrenergics and other drugs for obstructive airway diseases
20	R03C	Adrenergics for systemic use
22	R03CC	
23		Selective beta-2-adrenoreceptor agonists
24	R03B	Other drugs for obstructive airway diseases, inhalants
25	R03BB	Anticholinergics
26 27	C01B	Antiarrhythmics, class I and III
28	C01BA	Antiarrhythmics, class la
29	CO1BB	Antiarrhythmics, class Ib
30	C01BC	Antiarrhythmics, class Ic
31	C01BD	Antiarrhythmics, class III
32	C09	Agents acting on the renin-angiotensin system
33 34	C09A	ACE inhibitors, plain
35	C09AA	ACE inhibitors, plain
36	C09B	ACE inhibitors, combinations
37	C09BA	ACE inhibitors and diuretics
38	C09BB	ACE inhibitors and calcium channel blockers
39	C09	Agents acting on the renin-angiotensin system
40 41	C09C	Angiotensin II antagonists, plain
41 42	C09CA	Angiotensin II antagonists, plain
43	C09D	Angiotensin II antagonists, combinations
44	C09DA	Angiotensin II antagonists and diuretics
45	C09DB	Angiotensin II antagonists and calcium channel blockers
46	C09DX	Angiotensin II antagonists, other combinations
47 48	C07A	Beta blocking agents
48	C07AA	Beta blocking agents, non-selective
50	C07AB	Beta blocking agents, selective
51	C07AG	Alpha and beta blocking agents
52	C07B	Beta blocking agents and thiazides
53	C07BA	Beta blocking agents, non-selective, and thiazides
54 55	СО7ВВ	Beta blocking agents, selective, and thiazides
55 56	C07BG	Alpha and beta blocking agents and thiazides
57	C07C	Beta blocking agents and other diuretics
58	C07CA	Beta blocking agents, non-selective, and other diuretics
59	СО7СВ	Beta blocking agents, selective, and other diaretics
60	C07CG	Alpha and beta blocking agents and other diarctics
	C07C0	Beta blocking agents, thiazides and other diaretics
	0,0	

2
2
3
4
5
6
7
8
9
10
11
12
13
14
15
10
10
17
18
-2 3 4 5 6 7 8 9 10 11 2 13 14 15 16 17 8 19 20 12 23 24 25 26 27 8 29 30 31 32 33 34 35 6 37 8 39 40
20
21
22
23
24
25
26
20
21
28
29
30
31
32
33
34
35
36
37
38
20
39
40
41
42
43
44
45
46
47
48
49
50
51
52
52 53
55
54
55 56
56
57
57 58
59 60
60

CO7DB Beta blocking agents, selective, thiazides and other diuretics CO7F Beta blocking agents and other antihypertensives CO7FA Beta blocking agents, selective, and other antihypertensives CO7FB Beta blocking agents, selective, and other antihypertensives CO8 Agents acting on the renin-angiotensin system CO8C Selective calcium channel blockers with mainly vascular effects CO8CA Dihydropyridine derivatives CO8D Selective calcium channel blockers with direct cardiac effects CO8DA Phenylalkylamine derivatives CO8E Non-selective calcium channel blockers CO8E Non-selective calcium channel blockers CO8E Non-selective calcium channel blockers CO8E Other non-selective calcium channel blockers CO8E Other non-selective calcium channel blockers CO8GA Calcium channel blockers and diuretics CO8A Calcium channel blockers and diuretics CO2AA Rauwolfia alkaloids CO2AA Rauwolfia alkaloids CO2AA Rauwolfia alkaloids CO2CA Alpha-adrenoreceptor antagonists CO2CC		Poto blocking agents, non coloctive, thiszides and other divertics
C07F Beta blocking agents and other antihypertensives C07FA Beta blocking agents, non-selective, and other antihypertensives C07FB Beta blocking agents, selective, and other antihypertensives C08 Agents acting on the renin-angiotensin system C08C Selective calcium channel blockers with mainly vascular effects C08CA Dihydropyridine derivatives C08D Selective calcium channel blockers with direct cardiac effects C08DB Benzothiazepine derivatives C08EA Phenylalkylamine derivatives C08EA Phenylalkylamine derivatives C08EA Phenylalkylamine derivatives C08EA Other non-selective calcium channel blockers C08EA Other non-selective calcium channel blockers C08EA Calcium channel blockers and diuretics C08EA Calcium channel blockers C08EA Calcium channel blockers C08EA Calcium channel blockers C08EA Calcium channel blockers C08EA Calcium	C07DA	Beta blocking agents, non-selective, thiazides and other divertics
CO7FA Beta blocking agents, non-selective, and other antihypertensives CO7FB Beta blocking agents, selective, and other antihypertensives C08 Agents acting on the renin-angiotensin system C08C Selective calcium channel blockers with mainly vascular effects C08D Selective calcium channel blockers with mainly vascular effects C08D Selective calcium channel blockers with direct cardiac effects C08DB Benzothiazepine derivatives C08E Non-selective calcium channel blockers C08E Non-selective calcium channel blockers C08E Other non-selective calcium channel blockers C08E Colective calcium channel blockers <		
CO7FB Beta blocking agents, selective, and other antihypertensives C08 Agents acting on the renin-angiotensin system C08C Selective calcium channel blockers with mainly vascular effects C08CA Dihydropyridine derivatives C08D Selective calcium channel blockers with direct cardiac effects C08DA Phenylalkylamine derivatives C08E Non-selective calcium channel blockers C08E Non-selective calcium channel blockers C08E Other non-selective calcium channel blockers C08E Calcium channel blockers and diuretics C08CA Calcium channel blockers and diuretics C02A Antiadrenergic agents, centrally acting C02A Antiadrenergic agents, peripherally acting C02C Antiadrenergic agents, peripherally acting C02C Antiadrenergic agents, gents acting on C02CC Guanidine derivatives C02CA Alpha-adrenoreceptor antagonists C02CC		
C08 Agents acting on the renin-angiotensin system C08C Selective calcium channel blockers with mainly vascular effects C08CA Dihydropyridine derivatives C08CX Other selective calcium channel blockers with mainly vascular effects C08D Selective calcium channel blockers with direct cardiac effects C08DA Phenylalkylamine derivatives C08EA Non-selective calcium channel blockers C08EA Phenylalkylamine derivatives C08EA Other non-selective calcium channel blockers C08EX Other non-selective calcium channel blockers C08EA Calcium channel blockers and diuretics C02A Antiadrenergic agents, centrally acting C02AA Rauwolfia alkaloids C02CC Antiadrenergic agents, peripherally acting C02CA Alpha-adrenoreceptor angonists C02CA Alpha-adrenoreceptor antagonists C02DD Arteriolar smooth muscle, agents acting on C02DD Nitroferricyanide derivatives C02DD Nitroferricyanide derivatives C02DC Pyrimidine derivatives C02DC Pyrimidine derivatives C02DD Serotonin antagonists		
C08C Selective calcium channel blockers with mainly vascular effects C08CA Dihydropyridine derivatives C08CX Other selective calcium channel blockers with direct cardiac effects C08DA Phenylalkylamine derivatives C08DB Benzothiazepine derivatives C08E Non-selective calcium channel blockers C08EA Phenylalkylamine derivatives C08EX Other non-selective calcium channel blockers C08GA Calcium channel blockers and diuretics C08GA Calcium channel blockers and diuretics C08A Antiadrenergic agents, centrally acting C02AA Rauwolfia alkaloids C02AA Rauwolfia alkaloids C02CA Antiadrenergic agents, peripherally acting C02CA Antiadrenergic agents, peripherally acting C02CA Alpha-adrenoreceptor antagonists C02DA Theizide derivatives C02DB Hydrazinophthalazine derivatives C02DB Hydrazinophthalazine derivatives C02DC Pyrimidine derivatives C02DB Hydrazinophthalazine derivatives C02DC Pyrimidine derivatives C02DC Serotonin ant		
C08CA Dihydropyridine derivatives C08CX Other selective calcium channel blockers with mainly vascular effects C08D Selective calcium channel blockers with direct cardiac effects C08DA Phenylalkylamine derivatives C08E Non-selective calcium channel blockers C08EA Phenylalkylamine derivatives C08EA Phenylalkylamine derivatives C08EA Other non-selective calcium channel blockers C08GA Calcium channel blockers and diuretics C02A Antiadrenergic agents, centrally acting C02AA Rauwolfia alkaloids C02C Antiadrenergic agents, peripherally acting C02CA Imidazoline receptor agonists C02C Guanidine derivatives C02D Arteriolar smooth muscle, agents acting on C02DA Thiazide derivatives C02DB Hydrazinophthalazine derivatives C02DC Pyrimidine derivatives C02DC Pyrimidine derivatives C02DD Nitroferricyanide derivatives C02DC Pyrimidine derivatives C02DC Guanidine derivatives		
COBCX Other selective calcium channel blockers with mainly vascular effects COBD Selective calcium channel blockers with direct cardiac effects COBDB Benzothiazepine derivatives COBE Non-selective calcium channel blockers COBE Non-selective calcium channel blockers COBE Other non-selective calcium channel blockers COBE Calcium channel blockers and diuretics COBG Calcium channel blockers and diuretics COBCA Antiadrenergic agents, centrally acting CO2AA Rauwolfia alkaloids CO2AA Rauwolfia alkaloids CO2CA Antiadrenergic agents, peripherally acting CO2CA Antiadrenergic agents, peripherally acting CO2CA Alpha-adrenoreceptor antagonists CO2DA Thiazide derivatives CO2DA Thiazide derivatives CO2DA Thiazide derivatives CO2DA Thiazide derivatives CO2DD Nitroferricyanide derivatives CO2DC Pyrimidine derivatives CO2DC Pyrimidine derivatives CO2DC Pyrimidine derivatives		
CO8D Selective calcium channel blockers with direct cardiac effects CO8DA Phenylalkylamine derivatives CO8DB Benzothiazepine derivatives CO8E Non-selective calcium channel blockers CO8E Other non-selective calcium channel blockers CO8E Other non-selective calcium channel blockers CO8G Calcium channel blockers and diuretics CO2AA Antiadrenergic agents, centrally acting CO2AA Rauwolfia alkaloids CO2AA Antiadrenergic agents, centrally acting CO2CA Antiadrenergic agents, peripherally acting CO2CA Antiadrenergic agents, peripherally acting CO2CA Alpha-adrenoreceptor antagonists CO2CA Antiadrenergic agents, gents acting on CO2DA Thiazide derivatives CO2DA Thiazide derivatives CO2DB Hydrazinophthalazine derivatives CO2DC Pyrimidine derivatives CO2DG Guanidine derivatives CO2DG Guanidine derivatives CO2DC Pyrimidine derivatives CO2DC Pyrimidine derivatives		
C08DA Phenylalkylamine derivatives C08DB Benzothiazepine derivatives C08E Non-selective calcium channel blockers C08EA Phenylalkylamine derivatives C08EX Other non-selective calcium channel blockers C08G Calcium channel blockers and diuretics C08GA Calcium channel blockers and diuretics C02A Antiadrenergic agents, centrally acting C02AA Rauwolfia alkaloids C02AA Methyldopa C02CA Antiadrenergic agents, peripherally acting C02CA Alpha-adrenoreceptor antagonists C02CC Guanidine derivatives C02DA Arteriolar smooth muscle, agents acting on C02DB Hydrazinophthalazine derivatives C02DC Pyrimidine derivatives C02DG Guanidine derivatives C02K Other non-selective calcium channel blockers		
C08DB Benzothiazepine derivatives C08E Non-selective calcium channel blockers C08EA Phenylalkylamine derivatives C08EX Other non-selective calcium channel blockers C08GA Calcium channel blockers and diuretics C08A Calcium channel blockers and diuretics C02A Antiadrenergic agents, centrally acting C02AA Rauwolfia alkaloids C02AA Rauwolfia elkaloids C02CA Imidazoline receptor agonists C02CA Antiadrenergic agents, peripherally acting C02CA Alpha-adrenoreceptor antagonists C02CC Guanidine derivatives C02D Arteriolar smooth muscle, agents acting on C02DA Thiazide derivatives C02DB Hydrazinophthalazine derivatives C02DC Pyrimidine derivatives C02DD Nitroferricyanide derivatives C02DG Guanidine derivatives C02DC Pyrimidine derivatives C02DG Guanidine derivatives C02DC Pyrimidine derivatives C02DC Serotonin antagonists C02KA Alkaloids, excluding rauwolfia <td></td> <td></td>		
CO8E Non-selective calcium channel blockers CO8EA Phenylalkylamine derivatives CO8EX Other non-selective calcium channel blockers CO8G Calcium channel blockers and diuretics CO8GA Calcium channel blockers and diuretics CO2AA Antiadrenergic agents, centrally acting CO2AA Rauwolfia alkaloids CO2AC Imidazoline receptor agonists CO2C Antiadrenergic agents, peripherally acting CO2CA Alpha-adrenoreceptor antagonists CO2CA Alpha-adrenoreceptor antagonists CO2CA Alpha-adrenoreceptor antagonists CO2D Arteriolar smooth muscle, agents acting on CO2DA Thiazide derivatives CO2DB Hydrazinophthalazine derivatives CO2DC Pyrimidine derivatives CO2DC Pyrimidine derivatives CO2DG Guanidine derivatives CO2DG Guanidine derivatives CO2K Other non-selective calcium channel blockers CO2K Other non-selective calcium channel blockers CO2K Other antinypertensives CO2KA <td></td> <td></td>		
C08EA Phenylalkylamine derivatives C08EX Other non-selective calcium channel blockers C08G Calcium channel blockers and diuretics C08A Calcium channel blockers and diuretics C02A Antiadrenergic agents, centrally acting C02AA Rauwolfia alkaloids C02AA Rauwolfia alkaloids C02AC Imidazoline receptor agonists C02C Antiadrenergic agents, peripherally acting C02CA Alpha-adrenoreceptor antagonists C02C Guanidine derivatives C02D Arteriolar smooth muscle, agents acting on C02DA Thiazide derivatives C02D Arteriolar smooth muscle, agents acting on C02DA Thiazide derivatives C02DB Hydrazinophthalazine derivatives C02DC Pyrimidine derivatives C02DG Guanidine derivatives C02DG Guanidine derivatives C02K Other non-selective calcium channel blockers C02KA Alkaloids, excluding rauwolfia C02KA Alkaloids, excluding rauwolfia C02KZ MAO inhibitors C02KZ Other antihypertensives <td></td> <td></td>		
CO8EXOther non-selective calcium channel blockersC08GCalcium channel blockers and diureticsC08GACalcium channel blockers and diureticsC02AAntiadrenergic agents, centrally actingC02AARauwolfia alkaloidsC02ACImidazoline receptor agonistsC02CAntiadrenergic agents, peripherally actingC02CAAlpha-adrenoreceptor antagonistsC02CCGuanidine derivativesC02DArteriolar smooth muscle, agents acting onC02DAThiazide derivativesC02DAThiazide derivativesC02DAThiazide derivativesC02DAThiazide derivativesC02DCPyrimidine derivativesC02DGGuanidine derivativesC02DGGuanidine derivativesC02DGGuanidine derivativesC02DGGuanidine derivativesC02KAAlkaloids, excluding rauwolfiaC02KAAlkaloids, excluding rauwolfiaC02KDSerotonin antagonistsC02LACalcium channel blockers and diureticsC02LARauwolfia alkaloids and diuretics in combinationC02LARauwolfia alkaloids and diureticsC02LARauwolfia alkaloids and diuretics in combinationC02LEAlpha-adrenoreceptor antagonists and diureticsC02LEAlpha-adrenoreceptor antagonists and diureticsC02LLMethyldopa and diuretics in combinationC02LLAlkaloids, excluding rauwolfia, in combination with diureticsC02LLAlkaloids, excluding rauwolfia, in combination with diureticsC02LL<		
C08GCalcium channel blockers and diureticsC08GACalcium channel blockers and diureticsC02AAntiadrenergic agents, centrally actingC02AARauwolfia alkaloidsC02ABMethyldopaC02ACImidazoline receptor agonistsC02CAntiadrenergic agents, peripherally actingC02CAAlpha-adrenoreceptor antagonistsC02CCGuanidine derivativesC02DArteriolar smooth muscle, agents acting onC02DAThiazide derivativesC02DBHydrazinophthalazine derivativesC02DDNitroferricyanide derivativesC02DDNitroferricyanide derivativesC02DGGuanidine derivativesC02DGGuanidine derivativesC02DDNitroferricyanide derivativesC02KOther non-selective calcium channel blockersC02KAAlkaloids, excluding rauwolfiaC02KCMAO inhibitorsC02KDSerotonin antagonistsC02LCCalcium channel blockers and diureticsC02LARauwolfia alkaloids and diuretics in combinationC02LCImidazoline receptor agonists in combinationC02LCImidazoline receptor agonists in combinationC02LFGuanidine derivatives and diureticsC02LGHydrazinophthalazine derivatives and diureticsC02LGHydrazinophthalazine derivatives and diureticsC02LLAlkaloids, excluding rauwolfia, in combination with diureticsC02LLAlkaloids, excluding rauwolfia, in combination with diureticsC02LLAlkaloidis, excluding rauwolfia, in co		
C08GACalcium channel blockers and diureticsC02AAntiadrenergic agents, centrally actingC02AARauwolfia alkaloidsC02ABMethyldopaC02ACImidazoline receptor agonistsC02CAntiadrenergic agents, peripherally actingC02CAAlpha-adrenoreceptor antagonistsC02CCGuanidine derivativesC02DArteriolar smooth muscle, agents acting onC02DAThiazide derivativesC02DBHydrazinophthalazine derivativesC02DCPyrimidine derivativesC02DDNitroferricyanide derivativesC02DGGuanidine derivativesC02DGGuanidine derivativesC02DGGuanidine derivativesC02KOther non-selective calcium channel blockersC02KAAlkaloids, excluding rauwolfiaC02KCMAO inhibitorsC02KDSerotonin antagonistsC02LCalcium channel blockers and diureticsC02LCalcium channel blockers and diureticsC02LCalcium channel blockers and diureticsC02LCImidazoline receptor agonists in combinationC02LCGuanidine derivativesC02LCGuanidine derivativesC02LCMAD inhibitorsC02LARauwolfia alkaloids and diureticsC02LARauwolfia alkaloids and diureticsC02LCImidazoline receptor antagonists and diureticsC02LCMethyldpa and diuretics in combinationC02LEAlpha-adrenoreceptor antagonists and diureticsC02LEAlpha-adrenoreceptor antagonists and diure		
C02AAntiadrenergic agents, centrally actingC02AARauwolfia alkaloidsC02ABMethyldopaC02ACImidazoline receptor agonistsC02CAntiadrenergic agents, peripherally actingC02CAAlpha-adrenoreceptor antagonistsC02CAAlpha-adrenoreceptor antagonistsC02CAGuanidine derivativesC02DArteriolar smooth muscle, agents acting onC02DAThiazide derivativesC02DBHydrazinophthalazine derivativesC02DCPyrimidine derivativesC02DGGuanidine derivativesC02DGGuanidine derivativesC02DGGuanidine derivativesC02DGGuanidine derivativesC02KOther non-selective calcium channel blockersC02KAAlkaloids, excluding rauwolfiaC02KCMAO inhibitorsC02KDSerotonin antagonistsC02KXOther antihypertensivesC02LCalcium channel blockers and diureticsC02LARauwolfia alkaloids and diuretics in combinationC02LBMethyldopa and diuretics in combinationC02LCImidazoline receptor agonists in combinationC02LEAlpha-adrenoreceptor antagonists and diureticsC02LFGuanidine derivatives and diureticsC02LGHydrazinophthalazine derivatives and diureticsC02LKAlkaloids, excluding rauwolfia, in combination with diureticsC02LBHydrazinophthalazine derivatives and diureticsC02LFGuanidine derivatives and diureticsC02LKAlkaloids, excluding rauwolfia, in		
C02AARauwolfia alkaloidsC02ABMethyldopaC02ACImidazoline receptor agonistsC02CAntiadrenergic agents, peripherally actingC02CAAlpha-adrenoreceptor antagonistsC02CCGuanidine derivativesC02DArteriolar smooth muscle, agents acting onC02DAThiazide derivativesC02DAThiazide derivativesC02DBHydrazinophthalazine derivativesC02DCPyrimidine derivativesC02DDNitroferricyanide derivativesC02DGGuanidine derivativesC02DGGuanidine derivativesC02DDNitroferricyanide derivativesC02KOther non-selective calcium channel blockersC02KAAlkaloids, excluding rauwolfiaC02KDSerotonin antagonistsC02KDSerotonin antagonistsC02LCalcium channel blockers and diureticsC02LARauwolfia alkaloids and diuretics in combinationC02LBMethyldopa and diuretics in combinationC02LCImidazoline receptor agonists in combinationC02LEAlpha-adrenoreceptor antagonists and diureticsC02LFGuanidine derivatives and diureticsC02LFGuanidine derivatives and diureticsC02LEHydrazinophthalazine derivatives and diureticsC02LKAlkaloids, excluding rauwolfia, in combination with diureticsC02LBHydrazinophthalazine derivatives and diureticsC02LFGuanidine derivatives and diureticsC02LKAlkaloids, excluding rauwolfia, in combination with diureticsC02		
C02ABMethyldopaC02ACImidazoline receptor agonistsC02CAntiadrenergic agents, peripherally actingC02CAAlpha-adrenoreceptor antagonistsC02CCGuanidine derivativesC02DArteriolar smooth muscle, agents acting onC02DAThiazide derivativesC02DBHydrazinophthalazine derivativesC02DCPyrimidine derivativesC02DDNitroferricyanide derivativesC02DGGuanidine derivativesC02DGGuanidine derivativesC02DGGuanidine derivativesC02DGGuanidine derivativesC02KOther non-selective calcium channel blockersC02KAAlkaloids, excluding rauwolfiaC02KDSerotonin antagonistsC02KDSerotonin antagonistsC02LACalcium channel blockers and diureticsC02LARauwolfia alkaloids and diuretics in combinationC02LBMethyldopa and diuretics in combinationC02LCImidazoline receptor agonists in combinationC02LEAlpha-adrenoreceptor antagonists and diureticsC02LFGuanidine derivatives and diureticsC02LFGuanidine derivatives and diureticsC02LKAlkaloids, excluding rauwolfia, in combination with diureticsC02LLMAO inhibitors and diureticsC02LBMethyldopa and diureticsC02LCImidazoline receptor agonists and diureticsC02LEAlpha-adrenoreceptor antagonists and diureticsC02LEAlpha-adrenoreceptor antagonists and diureticsC02LFGuanidine deriv		
C02ACImidazoline receptor agonistsC02CAntiadrenergic agents, peripherally actingC02CAAlpha-adrenoreceptor antagonistsC02CCGuanidine derivativesC02DArteriolar smooth muscle, agents acting onC02DAThiazide derivativesC02DBHydrazinophthalazine derivativesC02DCPyrimidine derivativesC02DGGuanidine derivativesC02DGGuanidine derivativesC02DGGuanidine derivativesC02DGGuanidine derivativesC02KOther non-selective calcium channel blockersC02KAAlkaloids, excluding rauwolfiaC02KCMAO inhibitorsC02KDSerotonin antagonistsC02KDSerotonin antagonistsC02LCCalcium channel blockers and diureticsC02LARauwolfia alkaloids and diuretics in combinationC02LARauwolfia alkaloids and diureticsC02LBMethyldopa and diuretics in combinationC02LCImidazoline receptor agonists in combinationC02LEAlpha-adrenoreceptor antagonists and diureticsC02LEAlpha-adrenoreceptor antagonists an		
C02CAntiadrenergic agents, peripherally actingC02CAAlpha-adrenoreceptor antagonistsC02CCGuanidine derivativesC02DArteriolar smooth muscle, agents acting onC02DAThiazide derivativesC02DBHydrazinophthalazine derivativesC02DCPyrimidine derivativesC02DDNitroferricyanide derivativesC02DGGuanidine derivativesC02DGGuanidine derivativesC02KOther non-selective calcium channel blockersC02KAAlkaloids, excluding rauwolfiaC02KCMAO inhibitorsC02KDSerotonin antagonistsC02KDSerotonin antagonistsC02KXOther antihypertensivesC02LARauwolfia alkaloids and diuretics in combinationC02LARauwolfia alkaloids and diuretics in combinationC02LBMethyldopa and diuretics in combinationC02LCImidazoline receptor agonists and diureticsC02LFGuanidine derivatives and diureticsC02LKAlkaloids, excluding rauwolfia, in combination with diureticsC02LKAlpha-adrenoreceptor antagonists and diureticsC02LLMethyldopa and diuretics in combinationC02LLAlpha-adrenoreceptor antagonists and diureticsC02LFGuanidine derivatives and diureticsC02LKAlkaloids, excluding rauwolfia, in combination with diureticsC02LLMAO inhibitors and diureticsC02LLMAO inhibitors and diureticsC02LLMAO inhibitors and diuretics		
C02CAAlpha-adrenoreceptor antagonistsC02CCGuanidine derivativesC02DArteriolar smooth muscle, agents acting onC02DAThiazide derivativesC02DBHydrazinophthalazine derivativesC02DCPyrimidine derivativesC02DDNitroferricyanide derivativesC02DGGuanidine derivativesC02DGGuanidine derivativesC02KOther non-selective calcium channel blockersC02KAAlkaloids, excluding rauwolfiaC02KDSerotonin antagonistsC02KCMAO inhibitorsC02KXOther antihypertensivesC02LCalcium channel blockers and diureticsC02LARauwolfia alkaloids and diuretics in combinationC02LBMethyldopa and diuretics in combinationC02LCImidazoline receptor agonists in combinationC02LFGuanidine derivatives and diureticsC02LFGuanidine derivatives and diureticsC02LKAlkaloids, excluding rauwolfia, in combination with diureticsC02LKAlkaloids, excluding rauwolfia, in combination with diureticsC02LBMethyldopa and diuretics in combinationC02LCImidazoline receptor agonists and diureticsC02LFGuanidine derivatives and diureticsC02LKAlkaloids, excluding rauwolfia, in combination with diuretics		
C02CCGuanidine derivativesC02DArteriolar smooth muscle, agents acting onC02DAThiazide derivativesC02DBHydrazinophthalazine derivativesC02DCPyrimidine derivativesC02DDNitroferricyanide derivativesC02DGGuanidine derivativesC02DGGuanidine derivativesC02KOther non-selective calcium channel blockersC02KAAlkaloids, excluding rauwolfiaC02KCMAO inhibitorsC02KDSerotonin antagonistsC02KXOther antihypertensivesC02LCalcium channel blockers and diureticsC02LARauwolfia alkaloids and diuretics in combinationC02LBMethyldopa and diuretics in combinationC02LCImidazoline receptor agonists in combinationC02LFGuanidine derivatives and diureticsC02LFGuanidine derivatives and diureticsC02LFGuanidine derivatives and diureticsC02LKAlkaloids, excluding rauwolfia, in combination with diureticsC02LKAlkaloids, excluding rauwolfia, in combination with diureticsC02LKAlkaloids, excluding rauwolfia, in combination with diuretics		
C02DArteriolar smooth muscle, agents acting onC02DAThiazide derivativesC02DBHydrazinophthalazine derivativesC02DCPyrimidine derivativesC02DDNitroferricyanide derivativesC02DGGuanidine derivativesC02KOther non-selective calcium channel blockersC02KAAlkaloids, excluding rauwolfiaC02KBTyrosine hydroxylase inhibitorsC02KCMAO inhibitorsC02KXOther antigonistsC02KXOther antigonistsC02LXCalcium channel blockers and diureticsC02LARauwolfia alkaloids and diuretics in combinationC02LBMethyldopa and diuretics in combinationC02LCImidazoline receptor agonists in combinationC02LFGuanidine derivatives and diureticsC02LFGuanidine derivatives and diureticsC02LKAlkaloids, excluding rauwolfia, in combination with diureticsC02LKAlkaloids, excluding rauwolfia, in combination with diureticsC02LFGuanidine derivatives and diureticsC02LKAlkaloids, excluding rauwolfia, in combination with diureticsC02LKAlkaloids, excluding rauwolfia, in combination with diureticsC02LKSerotonin antagonists and diureticsC02LKSerotonin antagonists and diureticsC02LKSerotonin antagonists and diuretics	C02CA	Alpha-adrenoreceptor antagonists
C02DAThiazide derivativesC02DBHydrazinophthalazine derivativesC02DCPyrimidine derivativesC02DDNitroferricyanide derivativesC02DGGuanidine derivativesC02KOther non-selective calcium channel blockersC02KAAlkaloids, excluding rauwolfiaC02KBTyrosine hydroxylase inhibitorsC02KCMAO inhibitorsC02KXOther antihypertensivesC02LCalcium channel blockers and diureticsC02LCalcium channel blockers and diuretics in combinationC02LEAlwalogia and diuretics in combinationC02LCImidazoline receptor agonists and diureticsC02LFGuanidine derivatives and diureticsC02LFGuanidine derivatives and diureticsC02LGHydrazinophthalazine derivatives and diureticsC02LKAlkaloids, excluding rauwolfia, in combination with diureticsC02LLMAO inhibitors and diureticsC02LLMAO inhibitors and diuretics	C02CC	Guanidine derivatives
C02DBHydrazinophthalazine derivativesC02DCPyrimidine derivativesC02DDNitroferricyanide derivativesC02DGGuanidine derivativesC02KOther non-selective calcium channel blockersC02KAAlkaloids, excluding rauwolfiaC02KBTyrosine hydroxylase inhibitorsC02KCMAO inhibitorsC02KXOther antihypertensivesC02LCalcium channel blockers and diureticsC02LARauwolfia alkaloids and diuretics in combinationC02LCImidazoline receptor agonists in combinationC02LEAlpha-adrenoreceptor antagonists and diureticsC02LFGuanidine derivatives and diureticsC02LKAlpha-inderenoreceptor antagonists and diureticsC02LEAlpha-inderenoreceptor antagonists and diureticsC02LEAlpha-inderenoreceptor antagonists and diureticsC02LFGuanidine derivatives and diureticsC02LKAlkaloids, excluding rauwolfia, in combination with diureticsC02LKAlkaloids, excluding rauwolfia, in combination with diureticsC02LKAlkaloids, excluding rauwolfia, in combination with diureticsC02LLMAO inhibitors and diureticsC02LNSerotonin antagonists and diuretics	C02D	Arteriolar smooth muscle, agents acting on
C02DCPyrimidine derivativesC02DDNitroferricyanide derivativesC02DGGuanidine derivativesC02KOther non-selective calcium channel blockersC02KAAlkaloids, excluding rauwolfiaC02KBTyrosine hydroxylase inhibitorsC02KCMAO inhibitorsC02KDSerotonin antagonistsC02LCalcium channel blockers and diureticsC02LARauwolfia alkaloids and diuretics in combinationC02LBMethyldopa and diuretics in combinationC02LCImidazoline receptor agonists in combination with diureticsC02LFGuanidine derivatives and diureticsC02LGHydrazinophthalazine derivatives and diureticsC02LKAlkaloids, excluding rauwolfia, in combination with diureticsC02LFGuanidine derivatives and diureticsC02LKAlkaloids, excluding rauwolfia, in combination with diureticsC02LLMAO inhibitors and diureticsC02LLMAO inhibitors and diuretics	C02DA	Thiazide derivatives
C02DDNitroferricyanide derivativesC02DGGuanidine derivativesC02KOther non-selective calcium channel blockersC02KAAlkaloids, excluding rauwolfiaC02KBTyrosine hydroxylase inhibitorsC02KCMAO inhibitorsC02KDSerotonin antagonistsC02LCalcium channel blockers and diureticsC02LARauwolfia alkaloids and diuretics in combinationC02LCImidazoline receptor agonists in combinationC02LCImidazoline receptor antagonists and diureticsC02LFGuanidine derivatives and diureticsC02LFGuanidine derivatives and diureticsC02LGHydrazinophthalazine derivatives and diureticsC02LKAlkaloids, excluding rauwolfia, in combination with diureticsC02LKSerotonin antagonists and diureticsC02LKSerotonin derivatives and diureticsC02LRSerotonin antagonista and diureticsC02LNSerotonin antagonists and diuretics	C02DB	Hydrazinophthalazine derivatives
C02DGGuanidine derivativesC02KOther non-selective calcium channel blockersC02KAAlkaloids, excluding rauwolfiaC02KBTyrosine hydroxylase inhibitorsC02KCMAO inhibitorsC02KDSerotonin antagonistsC02KXOther antihypertensivesC02LCalcium channel blockers and diureticsC02LARauwolfia alkaloids and diuretics in combinationC02LCImidazoline receptor agonists in combinationC02LCImidazoline receptor antagonists and diureticsC02LFGuanidine derivatives and diureticsC02LGHydrazinophthalazine derivatives and diureticsC02LKAlkaloids, excluding rauwolfia, in combination with diureticsC02LKAlkaloids, excluding rauwolfia, in combination with diureticsC02LKSerotonin antagonists and diureticsC02LKSerotonin antagonists and diureticsC02LLMAO inhibitors and diureticsC02LNSerotonin antagonists and diuretics	C02DC	Pyrimidine derivatives
C02KOther non-selective calcium channel blockersC02KAAlkaloids, excluding rauwolfiaC02KBTyrosine hydroxylase inhibitorsC02KCMAO inhibitorsC02KDSerotonin antagonistsC02KXOther antihypertensivesC02LCalcium channel blockers and diureticsC02LARauwolfia alkaloids and diuretics in combinationC02LBMethyldopa and diuretics in combinationC02LCImidazoline receptor agonists in combination with diureticsC02LFGuanidine derivatives and diureticsC02LGHydrazinophthalazine derivatives and diureticsC02LKAlkaloids, excluding rauwolfia, in combination with diureticsC02LKAlkaloids, excluding rauwolfia, in combination with diureticsC02LKSerotonin antagonists and diureticsC02LKSerotonin antagonists and diureticsC02LKSerotonin antagonists and diureticsC02LKSerotonin antagonists and diuretics	C02DD	Nitroferricyanide derivatives
C02KAAlkaloids, excluding rauwolfiaC02KBTyrosine hydroxylase inhibitorsC02KCMAO inhibitorsC02KDSerotonin antagonistsC02KXOther antihypertensivesC02LCalcium channel blockers and diureticsC02LARauwolfia alkaloids and diuretics in combinationC02LBMethyldopa and diuretics in combinationC02LCImidazoline receptor agonists in combination with diureticsC02LFGuanidine derivatives and diureticsC02LFGuanidine derivatives and diureticsC02LGHydrazinophthalazine derivatives and diureticsC02LKAlkaloids, excluding rauwolfia, in combination with diureticsC02LKSerotonin antagonists and diureticsC02LKSerotonin antagonists and diureticsC02LNSerotonin antagonists and diuretics	C02DG	Guanidine derivatives
C02KBTyrosine hydroxylase inhibitorsC02KCMAO inhibitorsC02KDSerotonin antagonistsC02KXOther antihypertensivesC02LCalcium channel blockers and diureticsC02LARauwolfia alkaloids and diuretics in combinationC02LBMethyldopa and diuretics in combinationC02LCImidazoline receptor agonists in combination with diureticsC02LFGuanidine derivatives and diureticsC02LGHydrazinophthalazine derivatives and diureticsC02LKAlkaloids, excluding rauwolfia, in combination with diureticsC02LKSerotonin antagonists and diureticsC02LKSerotonin antagonists and diuretics	C02K	Other non-selective calcium channel blockers
C02KCMAO inhibitorsC02KDSerotonin antagonistsC02KXOther antihypertensivesC02LCalcium channel blockers and diureticsC02LARauwolfia alkaloids and diuretics in combinationC02LBMethyldopa and diuretics in combinationC02LCImidazoline receptor agonists in combination with diureticsC02LEAlpha-adrenoreceptor antagonists and diureticsC02LFGuanidine derivatives and diureticsC02LGHydrazinophthalazine derivatives and diureticsC02LKAlkaloids, excluding rauwolfia, in combination with diureticsC02LNSerotonin antagonists and diuretics	C02KA	Alkaloids, excluding rauwolfia
C02KDSerotonin antagonistsC02KXOther antihypertensivesC02LCalcium channel blockers and diureticsC02LARauwolfia alkaloids and diuretics in combinationC02LBMethyldopa and diuretics in combinationC02LCImidazoline receptor agonists in combination with diureticsC02LEAlpha-adrenoreceptor antagonists and diureticsC02LFGuanidine derivatives and diureticsC02LGHydrazinophthalazine derivatives and diureticsC02LKAlkaloids, excluding rauwolfia, in combination with diureticsC02LLMAO inhibitors and diureticsC02LNSerotonin antagonists and diuretics	C02KB	Tyrosine hydroxylase inhibitors
C02KXOther antihypertensivesC02LCalcium channel blockers and diureticsC02LARauwolfia alkaloids and diuretics in combinationC02LBMethyldopa and diuretics in combinationC02LCImidazoline receptor agonists in combination with diureticsC02LEAlpha-adrenoreceptor antagonists and diureticsC02LFGuanidine derivatives and diureticsC02LGHydrazinophthalazine derivatives and diureticsC02LKAlkaloids, excluding rauwolfia, in combination with diureticsC02LNSerotonin antagonists and diuretics	C02KC	MAO inhibitors
C02LCalcium channel blockers and diureticsC02LARauwolfia alkaloids and diuretics in combinationC02LBMethyldopa and diuretics in combinationC02LCImidazoline receptor agonists in combination with diureticsC02LEAlpha-adrenoreceptor antagonists and diureticsC02LFGuanidine derivatives and diureticsC02LGHydrazinophthalazine derivatives and diureticsC02LKAlkaloids, excluding rauwolfia, in combination with diureticsC02LLMAO inhibitors and diureticsC02LNSerotonin antagonists and diuretics	C02KD	Serotonin antagonists
C02LARauwolfia alkaloids and diuretics in combinationC02LBMethyldopa and diuretics in combinationC02LCImidazoline receptor agonists in combination with diureticsC02LEAlpha-adrenoreceptor antagonists and diureticsC02LFGuanidine derivatives and diureticsC02LGHydrazinophthalazine derivatives and diureticsC02LKAlkaloids, excluding rauwolfia, in combination with diureticsC02LLMAO inhibitors and diureticsC02LNSerotonin antagonists and diuretics	C02KX	Other antihypertensives
C02LBMethyldopa and diuretics in combinationC02LCImidazoline receptor agonists in combination with diureticsC02LEAlpha-adrenoreceptor antagonists and diureticsC02LFGuanidine derivatives and diureticsC02LGHydrazinophthalazine derivatives and diureticsC02LKAlkaloids, excluding rauwolfia, in combination with diureticsC02LLMAO inhibitors and diureticsC02LNSerotonin antagonists and diuretics	C02L	Calcium channel blockers and diuretics
C02LCImidazoline receptor agonists in combination with diureticsC02LEAlpha-adrenoreceptor antagonists and diureticsC02LFGuanidine derivatives and diureticsC02LGHydrazinophthalazine derivatives and diureticsC02LKAlkaloids, excluding rauwolfia, in combination with diureticsC02LLMAO inhibitors and diureticsC02LNSerotonin antagonists and diuretics	C02LA	Rauwolfia alkaloids and diuretics in combination
C02LEAlpha-adrenoreceptor antagonists and diureticsC02LFGuanidine derivatives and diureticsC02LGHydrazinophthalazine derivatives and diureticsC02LKAlkaloids, excluding rauwolfia, in combination with diureticsC02LLMAO inhibitors and diureticsC02LNSerotonin antagonists and diuretics	C02LB	Methyldopa and diuretics in combination
C02LFGuanidine derivatives and diureticsC02LGHydrazinophthalazine derivatives and diureticsC02LKAlkaloids, excluding rauwolfia, in combination with diureticsC02LLMAO inhibitors and diureticsC02LNSerotonin antagonists and diuretics	C02LC	Imidazoline receptor agonists in combination with diuretics
C02LGHydrazinophthalazine derivatives and diureticsC02LKAlkaloids, excluding rauwolfia, in combination with diureticsC02LLMAO inhibitors and diureticsC02LNSerotonin antagonists and diuretics	C02LE	Alpha-adrenoreceptor antagonists and diuretics
C02LKAlkaloids, excluding rauwolfia, in combination with diureticsC02LLMAO inhibitors and diureticsC02LNSerotonin antagonists and diuretics	C02LF	Guanidine derivatives and diuretics
C02LLMAO inhibitors and diureticsC02LNSerotonin antagonists and diuretics	C02LG	Hydrazinophthalazine derivatives and diuretics
C02LN Serotonin antagonists and diuretics	C02LK	Alkaloids, excluding rauwolfia, in combination with diuretics
	C02LL	MAO inhibitors and diuretics
	C02LN	Serotonin antagonists and diuretics
	C02LX	Other antihypertensives and diuretics
C03A Low-ceiling diuretics, thiazides	C03A	
C03AA Thiazides, plain	C03AA	
C03AB Thiazides and potassium in combination	C03AB	Thiazides and potassium in combination

C03AH	Thiazides, combinations with psycholeptics and/or analgesics
C03AX	Thiazides, combinations with other drugs
C03B	Low-ceiling diuretics, excluding thiazides
C03BA	Sulfonamides, plain
C03BB	Sulfonamides and potassium in combination
C03BC	Mercurial diuretics
C03BD	Xanthine derivatives
СОЗВК	Sulfonamides, combinations with other drugs
C03BX	Other low-ceiling diuretics
C03C	High-ceiling diuretics
C03CA	Sulfonamides, plain
C03CB	Sulfonamides and potassium in combination
C03CC	Aryloxyacetic acid derivatives
C03CD	Pyrazolone derivatives
C03CX	Other high-ceiling diuretics
C03D	Potassium-sparing agents
C03DA	Aldosterone antagonists
C03DB	Other potassium-sparing agents
C03E	Diuretics and potassium-sparing agents in combination
CO3EA	Low-ceiling diuretics and potassium-sparing agents
CO3EB	High-ceiling diuretics and potassium-sparing agents
C03X	Other diuretics
C03XA	Vasopressin antagonists
G03C	Estrogens
G03CA	Natural and semi synthetic estrogens, plain
G03CX	Other estrogens
G03D	Progestogens
G03DA	Pregnen-(4) derivatives
G03DC	Estren derivatives
G03F	Progestogens and estrogens in combination
G03FA	Progestogens and estrogens, fixed combinations
G03FB	Progestogens and estrogens, sequential preparations
H03A	Thyroid preparations
H03AA	Thyroid hormones
H03B	Antithyroid preparations
H03BA	Thiouracils
H03BB	Sulphur-containing imidazole derivatives
H03BC	Perchlorates
H03BX	Other antithyroid preparations
M01CB03	Auranofin
M01CB02	Sodium aurothiomalate
M01CC01	Penicillamine
P01BA01	Chloroquine
P01BA02	Hydroxychloroquine sulphate
L04AX01	Azathioprine
L04AD01	Cyclosporine
L04AA13	Leflunomide
L01BA01/L01AX03	Methotrexate
L04AA24	Abatacept
L04AB04	Adalimumab

L04AC03	Anakinra
L04AB01	Etanercept
L04AB02	Infliximab
L01XC02	Rituximab
A07EC01	Sulfasalazine
A10BG	Thiazolidinediones
A10A	Insulins and analogues
A10AB	Insulins and analogues for injection, fast-acting
A10AC	Insulins and analogues for injection, intermediate-acting
A10AD	Insulins and analogues for injection, interm-acting combined with
	fast-acting
A10AE	Insulins and analogues for injection, long-acting
A10AF	Insulins and analogues for inhalation
A10B	Blood glucose lowering drugs, excluding insulins
A10BA	Biguanides
A10BB	Sulfonamides, urea derivatives
A10BC	Sulfonamides (heterocyclic)
A10BD	Combinations of oral blood glucose lowering drugs
A10BF	Alpha glucosidase inhibitors
A10BH	Dipeptidyl peptidase 4 (DPP-4) inhibitors
A10BX	Other blood glucose lowering drugs, excluding insulins
A10X	Other drugs used in diabetes
A10XA	Aldose reductase inhibitors
A03F	Propulsives
A03FA	Propulsives
A03FA01	Metoclopramide
B01AA	Vit K antagonist
B01AB	Heparin group
N02A	Opioids
N02AA	Natural opium alkaloids
N02AB	Phenylpiperidine derivatives
N02AC	Diphenylpropylamine derivatives
N02AD	Benzomorphan derivatives
N02AE	Oripavine derivatives
N02AF	Morphinan derivatives
N02AG	Opioids in combination with antispasmodics
N02AX	Other opioids
M01AA	Butylpyrazolidines
M01AB	Acetic acid derivatives and related substances
M01AC	Oxicams
M01AE	Propionic acid derivatives
M01AG	Fenamates
M01AH	Coxibs
M01AX	Other antiinflammatory and antirheumatic agents, non-steroids
C10AA01	simvastatin
C10AA02	lovastatin
C10AA03	pravastatin
C10AA04	fluvastatin
C10AA05	atorvastatin
C10AA06	cerivastatin

1
2
3
4
5
6
7
8
9
10
11
12
12
13
14
15
16
17
18
19
20
21
22
- 2 3 4 5 6 7 8 9 10 1 12 13 14 5 6 7 18 9 20 12 23 4 5 6 7 8 9 10 1 12 13 14 5 6 7 18 9 20 12 23 24 5 26 27 28 9 30 1 23 34 35 36 7 8 9 20 12 23 24 5 6 7 8 9 30 12 33 24 5 6 7 8 9 20 12 20 10
24
24
25
26
27
28
29
30
31
32
33
34
35
20
30
37
38
39
40
41
42
43
44
45
46
47
47
49 50
50
51
52
53
54
55
56
57
51

C10AA07	rosuvastatin
C10AA08	pitavastatin
A02BC01	omeprazole
A02BC02	pantoprazole
A02BC03	lansoprazole
A02BC04	rabeprazole
A02BC05	esomeprazole
L02BG	Enzyme inhibitors
L02BG01	aminoglutethimide
L02BG02	formestane
L02BG03	anastrozole
L02BG04	letrozole
L02BG05	vorozole
L02BG06	exemestane

Table S4 online- Co-morbidity and co-medication at case and control moments in BIFAP and CPRD. Case-crossover study

		BIFA	P	CPRD							
	Cas	ses date N=5,412	Crude	95% CI	Cases of	late N=12,853	Crude OR	95% CI			
	n	%	OR		n	%					
Co-morbidities (anytime before case moment)											
Previous fractures ((including hip/femur and any other)	1010	18.66	NA	NA	2149	16.72	NA	NA			
Rheumatoid arthritis (not including osteoporosis)	80	1.48	NA	NA	239	1.86	NA	NA			
Osteoporosis	844	15.59	NA	NA	1101	8.57	NA	NA			
Paget's disease	24	0.44	NA	NA	34	0.26	NA	NA			
Anaemia	879	16.24	NA	NA	1058	8.23	NA	NA			
Epilepsy/Seizures	94	1.74	NA	NA	301	2.34	NA	NA			
Syncope	665	12.29	NA	NA	530	4.12	NA	NA			
Ischaemic heart disease	661	12.21	NA	NA	1142	8.89	NA	NA			
Cerebrovascular disease	617	11.40	NA	NA	1072	8.34	NA	NA			
Malignant neoplasms	731	13.51	NA	NA	1369	10.65	NA	NA			
Inflammatory bowel disease	30	0.55	NA	NA	106 🔪	0.82	NA	NA			
Obstructive airway disease	423	7.82	NA	NA	921	7.17	NA	NA			
Liver disease	136	2.51	NA	NA	156	1.21	NA	NA			
Chronic renal failure	254	4.69	NA	NA	131	1.02	NA	NA			
Mental disorders (without depression)	139	2.57	NA	NA	334	2.6	NA	NA			
Dementia and/or Alzheimers	566	10.46	NA	NA	895	6.96	NA	NA			

				BIFA	P	CPRD						
Co-medication	Ν	%	Ν	%			Ν	%	Ν	%		
		Cases date N=5,412		trols* e1-4) 0,029	Crude OR	95% CI	Cases date N=12,853		∑control* (date1-4) N=48,382		Crude OR	95% CI
Glucocorticoids >3months	97	1.79	304	1.52	1.72	1.17-2.54	173	1.35	564	1.17	173	1.35
Glucocorticoids (inhaled)	113	2.09	467	2.33	0.67	0,46-0,96	293	2.28	1220	2.52	293	2.28
Bisphosphonate use	304	5.62	1092	5.45	1.26	0,97-1,65	459	3.57	1430	2.96	459	3.57
Raloxifene	22	0.41	81	0.40	1.11	0,41-3,01	10	0.08	37	0.08	10	0.08
Strontium danelate	11	0.20	56	0.28	0.48	0,15-1,49	20	0.16	46	0.10	20	0.16
Parathyroid hormone	9	0.17	16	0.08	14.24	1,65- 122,94	0	0.00	0	0.00	0	0.00
Calcium & Vitamin D	451	8.33	1638	8.18	1.12	0,93-1,34	765	5.95	2301	4.76	765	5.95
Calcitonin	54	1.00	172	0.86	1.39	0,89-2,16	2	0.02	8	0.02	2	0.02
Antidepressants	1332	24.61	4511	22.52	1.72	1,49-1,98	1580	12.29	5318	10.99	1580	12.29
Antipsychotics/lithium	481	8.89	1511	7.54	1.54	1,30-1,83	901	7.01	2924	6.04	901	7.01
Anti-Parkinsons drugs	262	4.84	911	4.55	1.97	1,28-3,02	268	2.09	930	1.92	268	2.09
Anticonvulsants	463	8.56	1562	7.80	1.52	1,23-1,88	474	3.69	1584	3.27	474	3.69
Bronchodilators	526	9.72	1915	9.56	1.11	0,92-1,34	782	6.08	2972	6.14	782	6.08
Antihypertensives	2615	40.00	8203	40.96	0.95	0,84-1,09	2334	18.16	9055	18.72	2334	18.16
Diuretics	1385	25.59	5110	25.51	1.11	0,97-1,27	1990	15.48	7573	15.65	1990	15.48
Anti-arrhythmics	131	2.42	421	2.10	1.90	1,17-3,09	146	1.14	533	1.10	146	1.14

Page	74	of	73
------	----	----	----

		1				1						
Sedating antihistamines	67	1.24	229	1.14	1.22	0,84-1,78	33	0.26	108	0.22	33	0.26
Estrogen-containing hormone replacement therapy (HRT)	10	0.18	36	0.18	1.16	0,38-3,50	75	0.58	318	0.66	75	0.58
Thyroid hormones	205	3.79	726	3.62	1.53	1,03-2,26	597	4.64	2229	4.61	597	4.64
Antithyroid drugs	23	0.42	86	0.43	1.07	0,44-2,62	20	0.16	61	0.13	20	0.16
Disease-modifying anti- rheumatic drugs (DMARDs)	42	0.78	177	0.88	0.80	0,42-1,50	107	0.83	406	0.84	107	0.83
Thiazolidinediones	22	0.41	73	0.36	2.02	0,76-5,38	37	0.29	137	0.28	37	0.29
Other antidiabetics	718	13.27	2842	14.19	0.68	0,54-0,85	423	3.29	1587	3.28	423	3.29
Antiemetic (Metoclopramide)	83	1.53	260	1.30	1.24	0,93-1,64	117	0.91	364	0.75	117	0.91
Anticoagulants	509	9.41	1574	7.86	1.96	1,62-2,37	309	2.40	1168	2.41	309	2.40
Morphine/opiates	613	11.33	1860	9.29	1.88	1,61-2,20	1373	10.68	4424	9.14	1373	10.68
=>2 prescriptions for a non- steroidal anti-inflammatory drug (NSAID)	514	9.50	2079	10.38	0.85	0,74-0,98	440	3.42	1634	3.38	440	3.42
Statins	680	12.56	2675	13.36	0.87	0,70-1,06	1199	9.33	4548	9.40	1199	9.33
Proton pump inhibitors	2015	37.23	6920	34.55	1.56	1,40-1,74	1681	13.08	5863	12.12	1681	13.08
Aromatase inhibitors	34	0.63	141	0.70	0.77	0,35-1,69	64	0.50	223	0.46	64	0.50

*Sum of controls columns report number of control moments exposed to each co-morbidity. NA: Non-applied due to the matching by patient.